11.3 INVESTMENT REPORT AS AT 30 JUNE 2023

Attachments: 1. Investment Statistics as at 30 Jun 2023

RECOMMENDATION:

That Council NOTES the Investment Statistics for the month ended 30 June 2023 as detailed in Attachment 1.

PURPOSE OF REPORT:

To advise Council of the nature and value of the City's Investments as at 30 June 2023 and the interest amounts earned YTD.

BACKGROUND:

The City's surplus funds are invested in bank term deposits for various terms to facilitate maximum investment returns in accordance with the City's Investment Policy (No. 1.2.4).

Details of the investments are included in **Attachment 1** and outline the following information:

- Investment performance and policy compliance charts;
- Investment portfolio data;
- · Investment interest earnings; and
- Current investment holdings.

DETAILS:

Summary of key investment decisions in this reporting period

A total of \$10.5m matured in June 2023, and \$2m was invested during the month.

Investment Status

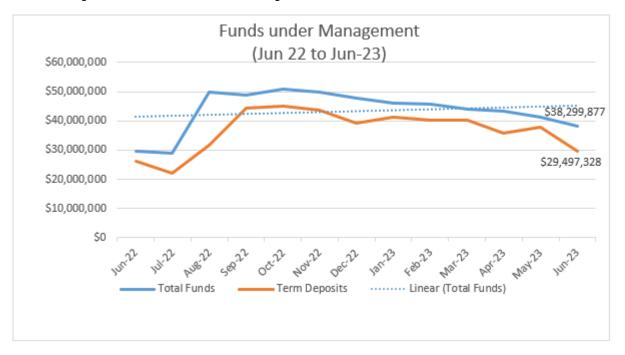
The City's investment portfolio is diversified across several accredited financial institutions.

As at 30 June 2023, the total funds held in the City's operating accounts (including on call) was \$38,299,878 compared to \$29,801,121 for the period ended 30 June 2022. All funds are interest bearing as at 30 June 2023.

The total term deposit investments for the period ended 30 June 2023 were \$29,497,329 compared to \$26,182,848 for the period ended 30 June 2022.

Item 11.3 Page 1

The following chart shows funds under management from June 2022 to June 2023:



Interest Status

Total accrued interest earned on investments as at 30 June 2023 is:

Total Accrued Interest Earned on Investment	Budget Adopted	Budget YTD	Actual YTD	% of YTD Budget
Municipal	\$500,000	\$500,000	\$827,395	165.5%
Reserve	\$450,000	\$450,000	\$497,011	110.5%
Subtotal	\$950,000	\$950,000	\$1,324,406	139.4%
Leederville Gardens Inc Surplus Trust*	\$0	\$0	\$134,290	N/A
Total	\$950,000	\$950,000	\$1,458,696	153.6%

^{*}Interest estimates for Leederville Gardens Inc. Surplus Trust were not included in the 2022/22 Budget as actual interest earned is restricted.

The City has a weighted average interest rate of 4.50% for current investments compared to the Reserve Bank 90 day accepted bill rate for June 2023 of 4.25%.

Sustainable Investments

The City's investment policy requires that in the first instance, the City considers rate of return of the fund. All things being equal, the City then prioritises funds with no current record of funding fossil fuels. The City can increase the number of non-fossil fuel investments but will potentially result in a lower rate of return.

Administration utilises a platform called 'Yield Hub' to ascertain the level of exposure banks have in fossil fuel activities and to determine daily interest rates published by banks.

The investment guidelines which is the supplementary document to the Council Investment Policy has been updated to increase the maximum exposure limits to divested institutions, this has now been increased to 90% as reflected in the below table. The majority of divested institutions lie within A-2 and A-1+ categories.

Item 11.3 Page 2

Short Term Rating (Standard & Poor's) or Equivalent	Direct Investments Maximum %with any one institution		Maximum % of Total Portfolio		
	Guideline	Current position	Guideline	Current position	
A1+	30%	28.7%	90%	57.2%	
A-1	25%	11.8%	90%	11.8%	
A-2	20%	19.6%	90%	31.0%	

Administration will continuously explore options to ascertain if a balanced investment strategy can be developed where investments in divested banks can be increased with a minimal opportunity cost of loss in interest rate returns for instances when banks not divested in fossil fuel activities offer a higher rate of return.

RISK MANAGEMENT IMPLICATIONS

Low:

Administration has developed effective controls to ensure funds are invested in accordance with the City's Investment Policy. This report enhances transparency and accountability for the City's investments.

STRATEGIC IMPLICATIONS:

This is in keeping with the City's Strategic Community Plan 2022-2032:

Innovative and Accountable

Our resources and assets are planned and managed in an efficient and sustainable manner.

Our community is aware of what we are doing and how we are meeting our goals.

Our community is satisfied with the service we provide.

We are open and accountable to an engaged community.

SUSTAINABILITY IMPLICATIONS:

This does not contribute to any specific sustainability outcomes of the *City's Sustainable Environment Strategy* 2019-2024, however focussing on non-fossil fuel investments contributes to a Sustainable Environment.

PUBLIC HEALTH IMPLICATIONS:

This does not contribute to any public health outcomes of the City's Public Health Plan 2020-2025.

FINANCIAL/BUDGET IMPLICATIONS:

The financial implications of this report are as noted in the details section of the report. Administration is satisfied that appropriate and responsible measures are in place to protect the City's financial assets.

Item 11.3 Page 3

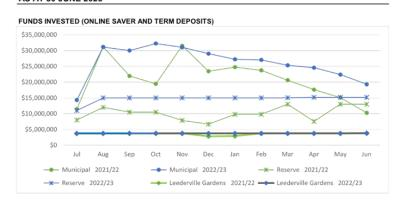
CITY OF VINCENT CURRENT INVESTMENT HOLDING AS AT 30 JUNE 2023

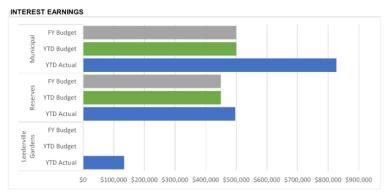
Funds	Institution	Investment Date	Maturity Date	Interest Rate	Principal
OPERATING ACCOUNTS		Date	Date	Rate	\$
Municipal	Commonwealth Bank of Australia			3.85%	8,203,306
Municipal	Commonwealth Bank of Australia	Ongoing		4.15%	599,243
Total Operating Funds					8,802,549
TERM DEPOSITS					
Leederville Gardens Inc Surplus Trust	Beyond Bank	04/11/2022	03/11/2023	4.55%	850,117
Leederville Gardens Inc Surplus Trust	National Australia Bank	12/01/2023	11/01/2024	4.53%	908,677
Leederville Gardens Inc Surplus Trust	Commonwealth Bank of Australia	30/06/2023	28/06/2024	5.32%	2,058,536
Municipal	Macquarie Bank	05/05/2023	03/08/2023	4.59%	1,000,000
Municipal	Macquarie Bank	05/05/2023	14/08/2023	4.59%	1,000,000
Municipal	National Australia Bank	20/02/2023	20/02/2024	4.80%	4,000,000
Municipal	Bank of Queensland	03/03/2023	05/03/2024	5.05%	1,000,000
Municipal	AMP Bank	29/03/2023	28/03/2024	4.90%	3,500,000
Reserve	AMP Bank	04/08/2022	04/08/2023	4.20%	4,000,000
Reserve	Macquarie Bank	05/05/2023	24/08/2023	4.59%	1,000,000
Reserve	Macquarie Bank	05/05/2023	04/09/2023	4.59%	1,000,000
Reserve	Macquarie Bank	05/05/2023	14/09/2023	4.59%	540,000
Reserve	National Australia Bank	12/01/2023	11/01/2024	4.53%	4,500,000
Reserve	Hume Bank	29/03/2023	28/03/2024	4.78%	2,540,000
Reserve	National Australia Bank	24/05/2023	23/05/2024	4.87%	1,600,000
Total Term Deposits					29,497,328
Total Investment Including At Call					38,299,878

CITY OF VINCENT INVESTMENT PORTFOLIO AS AT 30 JUNE 2023

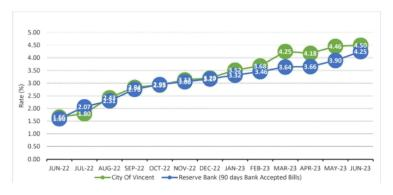
	Municipal	Reserve	Leederville Gardens Inc Surplus Trust	Total	Total
	\$	\$	\$	\$	%
BY INVESTMENT HOLDINGS					
Municipal Account	8,203,306	0	0	8,203,306	21.4%
Online Saver	599,243	0	0	599,243	1.6%
Term Deposits	10,500,000	15,180,000	3,817,329	29,497,329	77.0%
-	19,302,549	15,180,000	3,817,329	38,299,878	100.0%
BY INSTITUTION					
Bank of Queensland	1,000,000	0	0	1,000,000	2.6%
Commonwealth Bank of Australia	8,802,549	0	2,058,536	10,861,085	28.4%
Beyond Bank	0	0	850,117	850,116	2.2%
National Australia Bank	4,000,000	6,100,000	908,677	11,008,677	28.7%
AMP Bank	3,500,000	4,000,000	0	7,500,000	19.6%
Hume Bank	0	2,540,000	0	2,540,000	6.6%
Macquarie Bank	2,000,000	2,540,000	0	4,540,000	11.8%
-	19,302,549	15,180,000	3,817,329	38,299,878	100.00%
BY CREDIT RATINGS (SHORT-TERM ISSUE)					
A-1+	12,802,549	6,100,000	2,967,212	21,869,761	57.2%
A-1	2,000,000	2,540,000	0	4,540,000	11.8%
A-2	4,500,000	6,540,000	850,117	11,890,117	31.0%
_	19,302,549	15,180,000	3,817,329	38,299,878	100.0%
BYTERMS					
0-30 days	8,802,549	0	0	8,802,549	23.0%
31-90 days	1,000,000	0	0	1,000,000	2.6%
91-180 days	1,000,000	2,540,000	0	3,540,000	9.2%
271-365 days	7,500,000	12,640,000	3,817,329	23,957,329	62.6%
> 1 year	1,000,000	0	0	1,000,000	2.6%
_	19,302,549	15,180,000	3,817,329	38,299,878	100.0%
BY MATURITY					
0-30 days	8,802,549	0	0	8,802,549	23.0%
31-90 days	2,000,000	6,540,000	0	8,540,000	22.3%
91-180 days	0	0	850,116	850,116	2.2%
181-270 days	5,000,000	4,500,000	908,677	10,408,677	27.2%
271-365 days	3,500,000	4,140,000	2,058,536	9,698,536	25.3%
	19,302,549	15,180,000	3,817,329	38,299,878	100.0%
BY FOSSIL FUEL EXPOSURE (as determined by	www.marketforces.org.as	u)			
Fossil Fuel Investments	19,302,549	12,640,000	2,967,212	34,909,761	91.1%
Non Fossil Fuel Investments	0	2,540,000	850,117	3,390,117	8.9%
-	19,302,549	15,180,000	3,817,329	38,299,878	100.0%
-	10,002,040	10,100,000	3,017,323	30,233,010	100.076

CITY OF VINCENT INVESTMENT PERFORMANCE AS AT 30 JUNE 2023

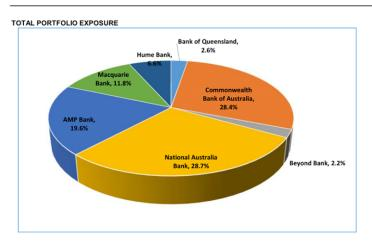




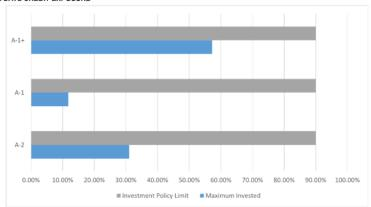
INTEREST RATE COMPARISON



CITY OF VINCENT INVESTMENT POLICY COMPLIANCE AS AT 30 JUNE 2023



TOATL CREDIT EXPOSURE





^{*} Selection of non fossil fuel investments is based on information provided by www.marketforces.org.au.

CITY OF VINCENT INVESTMENT INTEREST EARNINGS AS AT 30 JUNE 2023

	YTD	PY YTD	FY	PY FY			
	30/06/2023	30/06/2022	2022/23	2021/22			
MUNICIPAL FUNDS	\$	\$	\$	\$			
Budget	500,000	100,000	500,000	100,000			
Interest Earnings	827,395	98,791	827,395	98,791			
% Income to Budget	165.5%	98.6%	165.5%	98.6%			
RESERVE FUNDS							
Budget	450,000	100,000	450,000	100,000			
Interest Earnings	497,011	80,469	497,011	80,469			
% Income to Budget	110.5%	80.5%	110.5%	80.5%			
LEEDERVILLE GARDENS INC SURPL							
Budget	0	0	0	0			
Interest Earnings	134,290	58,921	134,290	58,921			
% Income to Budget	0.0%	0.0%	0.0%	0.0%			
TOTAL	050 000	000 000	050.000	000 000			
Budget	950,000	200,000	950,000	200,000			
Interest Earnings	1,458,696	238,180	1,458,696	238,180			
% Income to Budget	153.6%	119.1%	153.6%	119.1%			
Veriance	500,000	20.400	500,000	20.400			
Variance	508,696	38,180	508,696	38,180			
% Variance to Budget	53.6%	19.1%	53.6%	19.1%			
TOTAL (EXCL. LEEDERVILLE GARDENS INC SURPLUS TRUST)							
Budget	950,000	200,000	950,000	200,000			
Interest Earnings	1,324,406	179,259	1,324,406	179,259			
% Income to Budget	139.4%	89.6%	139.4%	89.6%			
70 income to bauget	139.4%	09.0%	139.4%	09.0%			
Variance	374,406	(20,741)	374,406	(20,741)			
% Variance to Budget	39.4%	(10.4%)	39.4%	(10.4%)			
, Tananoo to Baaget	33.4 /0	(10.470)	33.470	(10.4%)			