

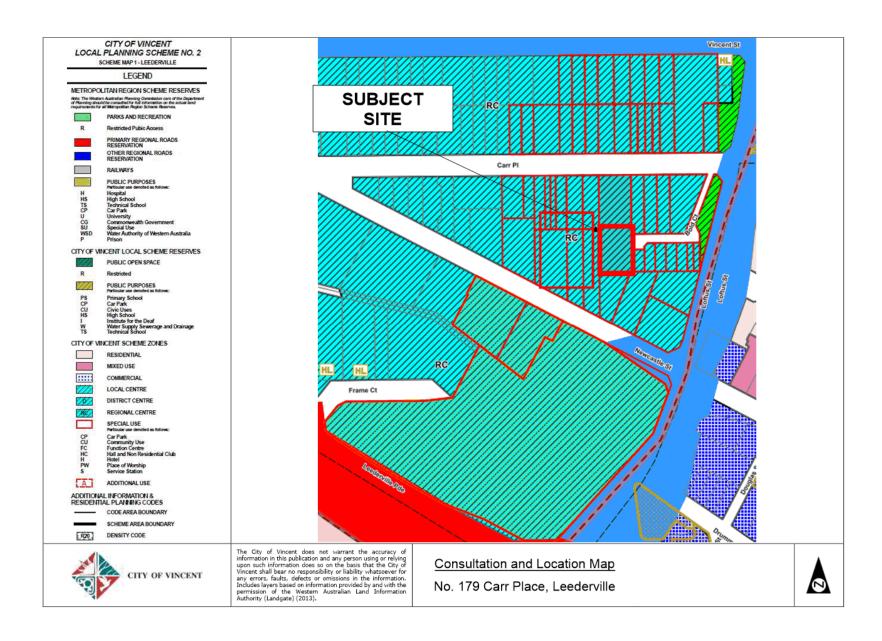
ATTACHMENTS

Ordinary Council Meeting 17 August 2021

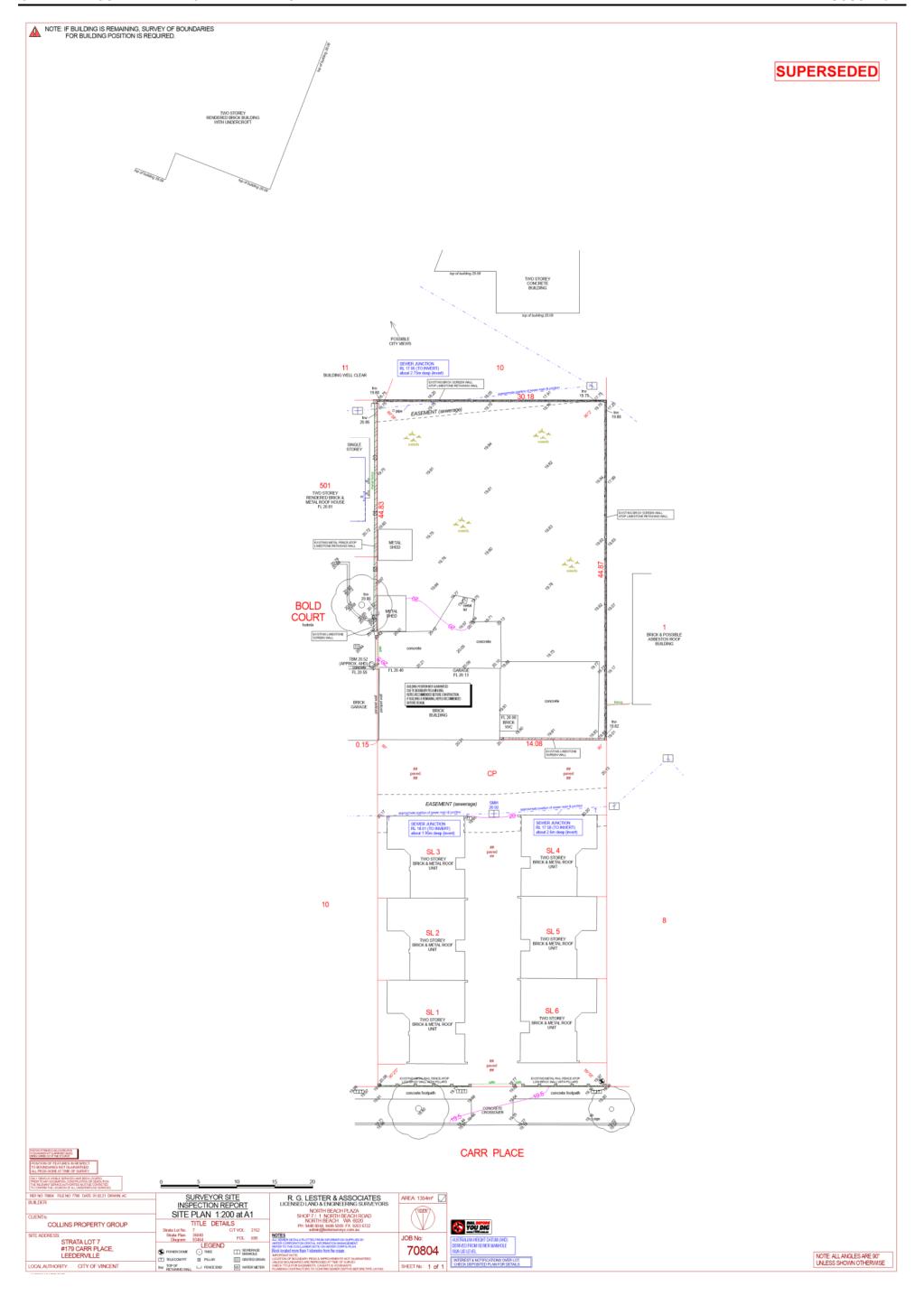
Table of Contents

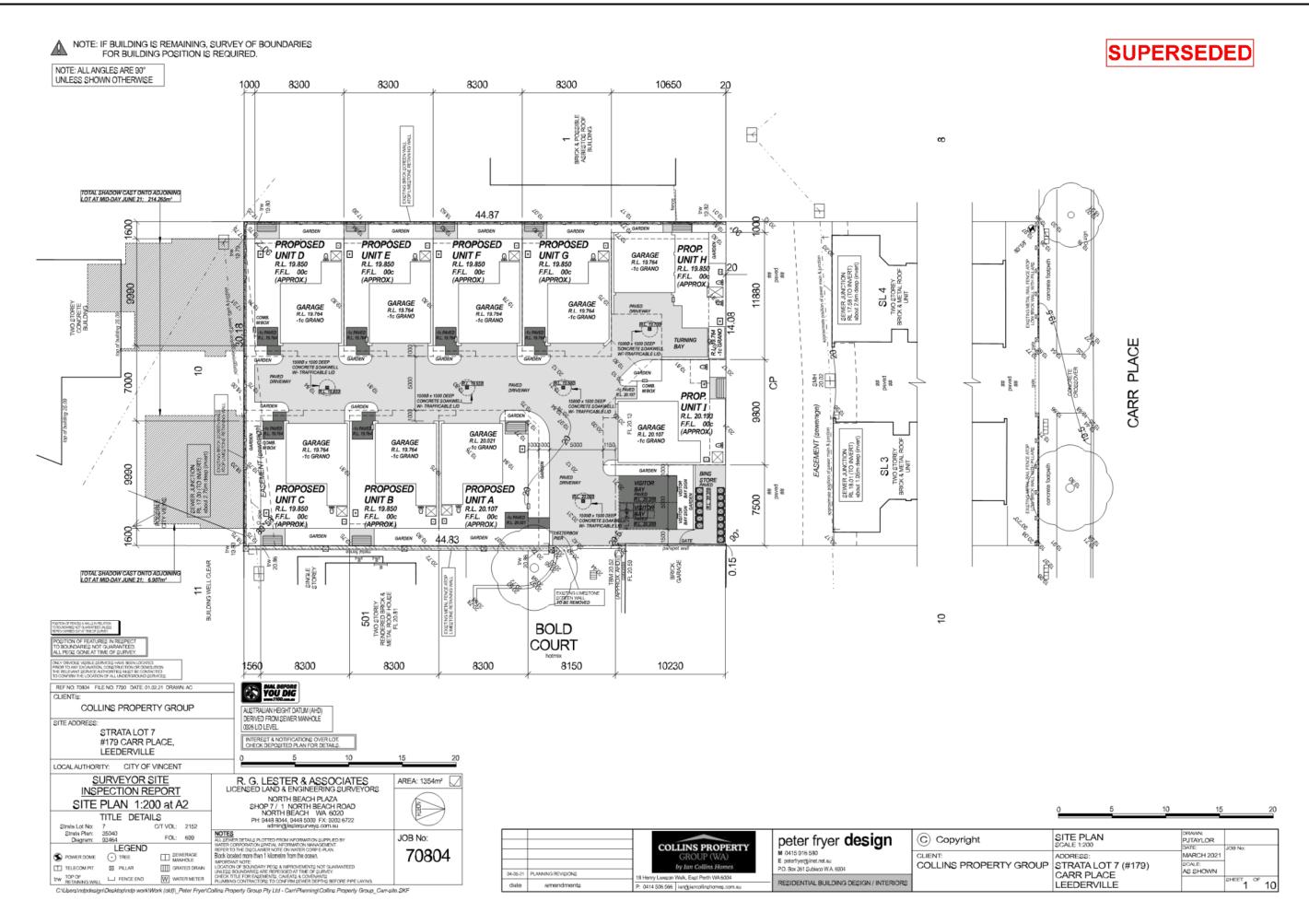
9.1	Nos. 177 - 179	(Lot: 7; S/P: 35040) Carr Place, Leederville: Proposed Nine Grouped Dwellings	3
	Attachment 1	Consultation and Location Map	5
	Attachment 2	Superseded Plans from First Round of Advertising	7
	Attachment 3	Development Plans	15
	Attachment 4	3D Perspectives	27
	Attachment 5	Urban Design Study	31
	Attachment 6	Environmentally Sustainable Design Report & Template	34
	Attachment 7	Design Review Panel Meeting Minutes - 19 May 2021	43
	Attachment 8	Summary of Submissions - Administration's Response	47
	Attachment 9	Determination Advice Notes	49
9.2	Local Planning Approval for Ac	Policy No. 7.5.15 - Character Areas (Formerly Character and Heritage Areas) dvertising	
	Attachment 1	Local Planning Policy No. 7.5.15 - Character Retention and Heritage Areas	51
	Attachment 2	Draft Amended Local Planning Policy No. 7.5.15 - Character Areas	82
	Attachment 3	Draft Appendix 6 to Local Planning Policy No. 7.5.15 - Florence Street	86
	Attachment 4	Draft Appendix 7 to Local Planning Policy No. 7.5.15 - Prospect Place	93
	Attachment 5	Draft Appendix 8 to Local Planning Policy No. 7.5.15 - Hammond Street	100
	Attachment 6	Draft Appendix 9 to Local Planning Policy No. 7.5.15 - Ivy Street	107
	Attachment 7	Draft Appendix 10 to Local Planning Policy No. 7.5.15 - Strathcona Street	114
11.1	Investment Rep	port as at 30 June 2021	
	Attachment 1	Investment Statistics as at 31 June 2021	121
11.2	Advertising of A	Amendments to Community Funding Policy	
	Attachment 1	Draft Community Funding Policy - Marked Up Version	126
11.3	Authorisation o	f Expenditure for the Period 1 June 2021 to 30 June 2021	
	Attachment 1	Payments by EFT and Payroll June 21	137
	Attachment 2	Payments by Cheque June 21	153
	Attachment 3	Payments by Direct Debit June 21	154
11.4	Provisional Fina	ancial Statements as at 30 June 2021	
	Attachment 1	Provisional Financial Statements as at 30 June 2021	156
11.5	Adoption of Co 2021/22 - 2024	rporate Business Plan 2021/22 - 2024/25 and Four Year Capital Works Prograr /25	n
	Attachment 1	Draft Corporate Business Plan 2021/22 - 2024/25 and Four Year Capital Wo Program 2021/22 - 2024/25	
12.1	Proposed Leas	e to Robertson Park Artists' Studio	
	Attachment 1	Map Showing Location of Halvorsen Hall	275
	Attachment 2	Maintenance Schedule	276
	Attachment 3	Community Benefit Matrix	281
	Attachment 4	Comparison with Property Management Framework	282
12.2	Council Procee	dings Guidelines and minor amendment to Meeting Procedures Policy	
	Attachment 1	Draft - Council Proceedings Guidelines	284

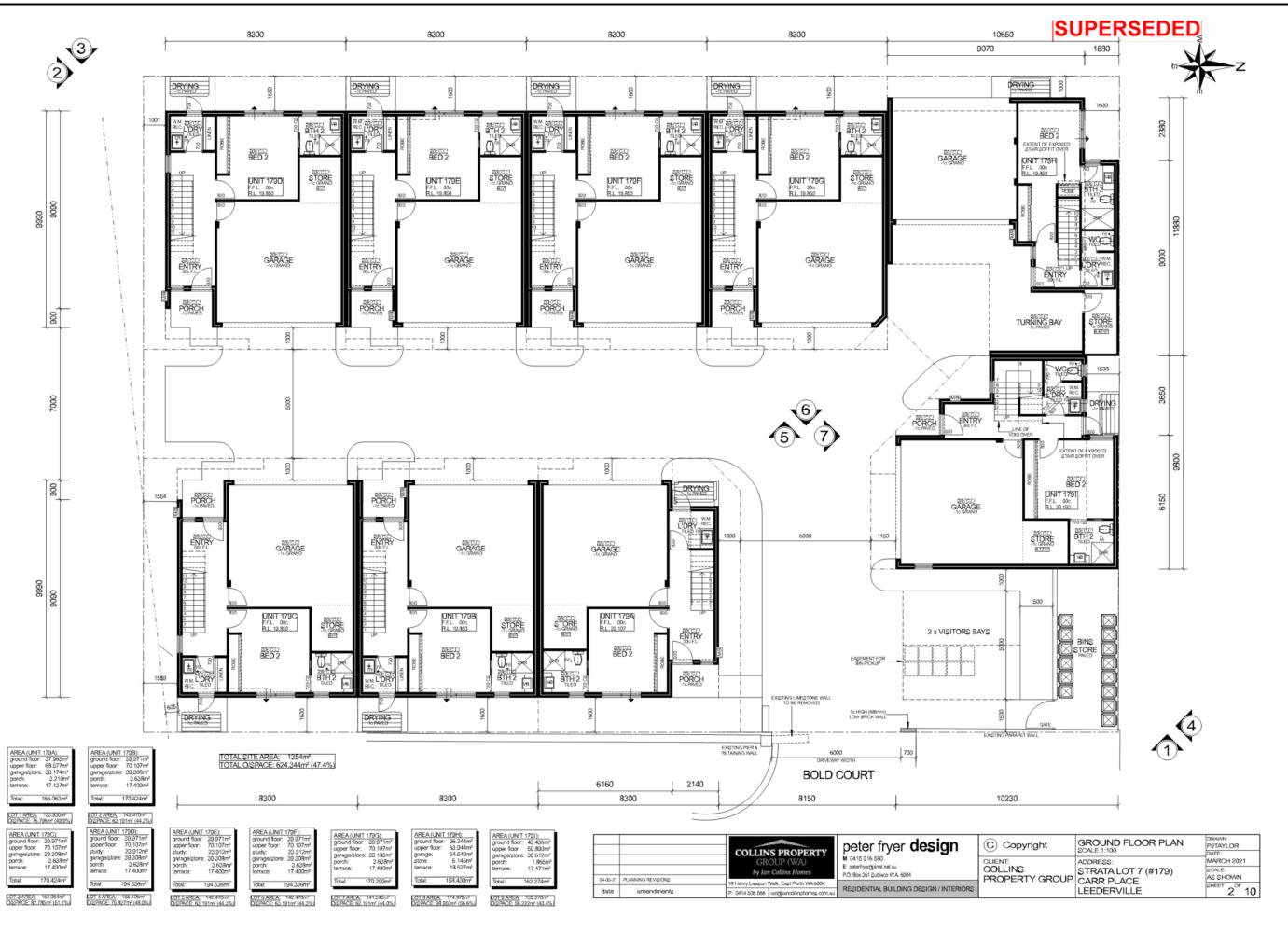
	Attachment 2	Meeting Procedures Policy - marked up	.291
12.3	Information Bulle	etin	
	Attachment 1	Unconfirmed Minutes Arts Advisory Group 6 July 2021	.293
	Attachment 2	Statistics for Development Services Applications as at July 2021	.296
	Attachment 4	Register of State Administrative Tribunal (SAT) Appeals - Progress report as at 30 July 2021	297
	Attachment 5	Register of Applications Referred to the MetroWest Development Assessment Panel - Current	.298
	Attachment 6	Register of Applications Referred to the Design Review Panel - Current	.299
	Attachment 7	Register of Petitions - Progress Report - July 2021	.300
	Attachment 8	Register of Notices of Motion - Progress Report - July 2021	.302
	Attachment 9	Register of Reports to be Actioned - Progress Report - July 2021	.303





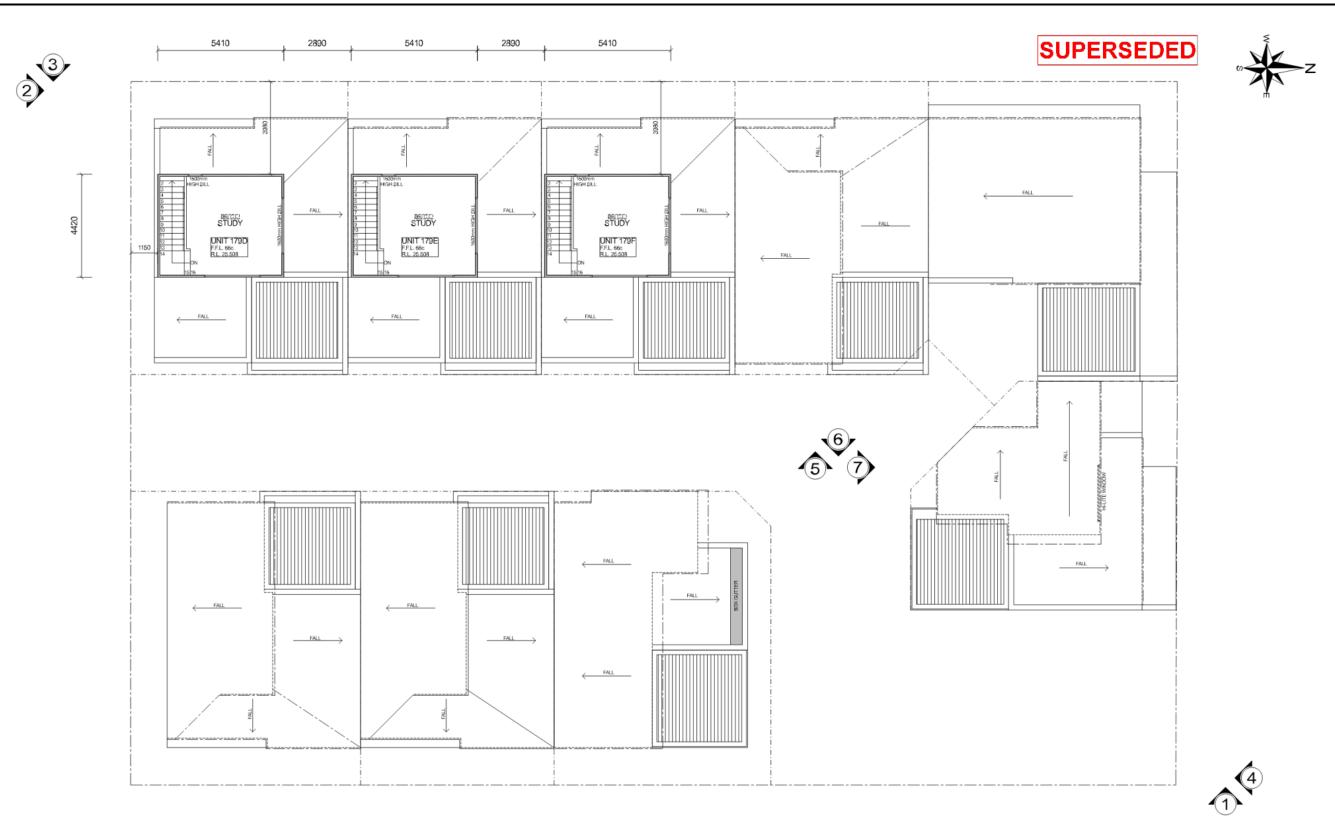








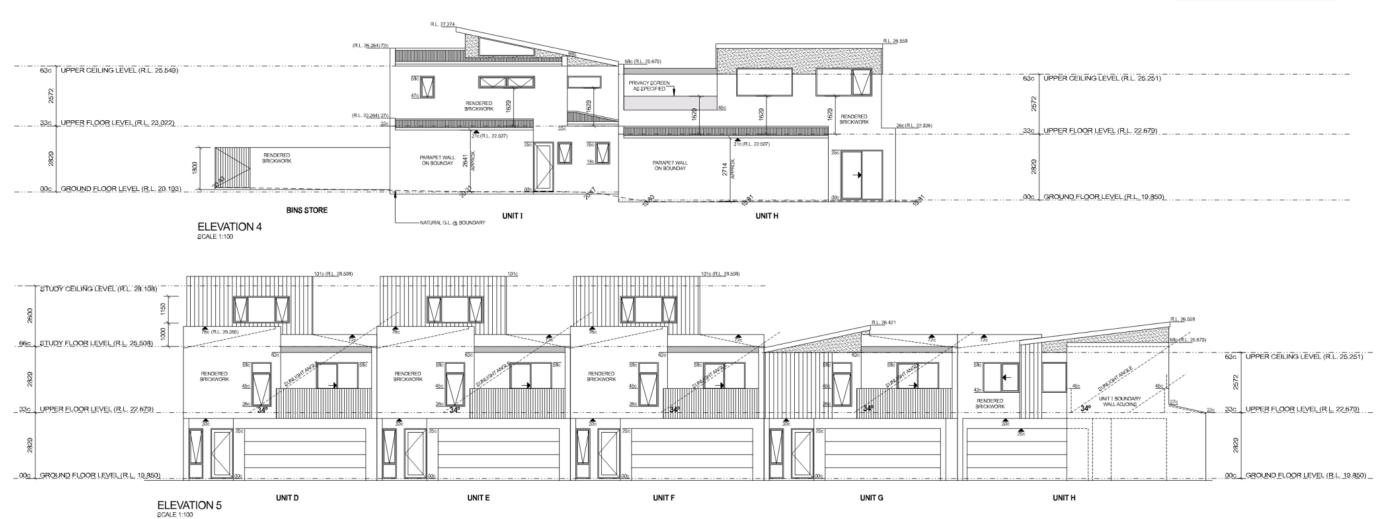
		COLLINS PROPERTY	peter fryer design		FIRST FLOOR PLAN SCALE 1:100	DRAWN: PJTAYLOR DATE:
		GROUP (WA) by Ian Collins Homes	M 0415 916 590 E peterfryer@iinet.net.au P.O. Bax 361 Subiaco W.A. 6904	CLIENT: COLLINS PROPERTY GROUP	ADDRESS: STRATA LOT 7 (#179)	MARCH 2021 SCALE: AS SHOWN
da	ate amendments	P: 0414 506 566 ian@iancollinshomes.com.au	RESIDENTIAL BUILDING DESIGN / INTERIORS	PROPERTY GROOP	LEEDERVILLE	3° 10

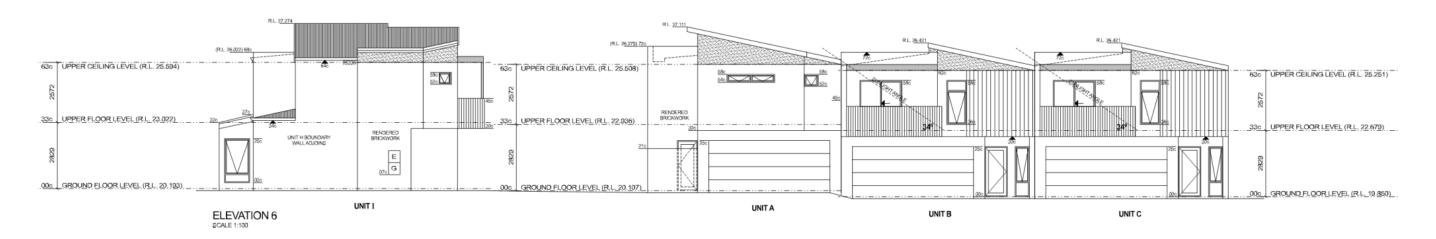


		COLLINS PROPERTY	peter fryer design		SECOND FLOOR PLAN SCALE 1:100	DRAWN: PJTAYLOR DATE:
		GROUP (WA) by Ian Collins Homes	M 0415 916 580 E peterfryer@iinet.net.au P.O. Box 361 Subiaco W.A. 6904	CLIENT: COLLINS PROPERTY GROUP	ADDRESS: STRATA LOT 7 (#179)	MARCH 2021 SCALE: AS SHOWN
date	amendments	18 Henry Lawson Walk, East Perth WA 6004 P: 0414 506 566 ian@iancollinshomes.com.au	RESIDENTIAL BUILDING DESIGN / INTERIORS	PROPERTY GROUP	LEEDERVILLE	SHEET 4 ^{OF} 10

COLORBOND ROOF PITCHED @ 12° 25' (220 RISE: 1000 RUN)
UNLESS NOTED OTHERWISE





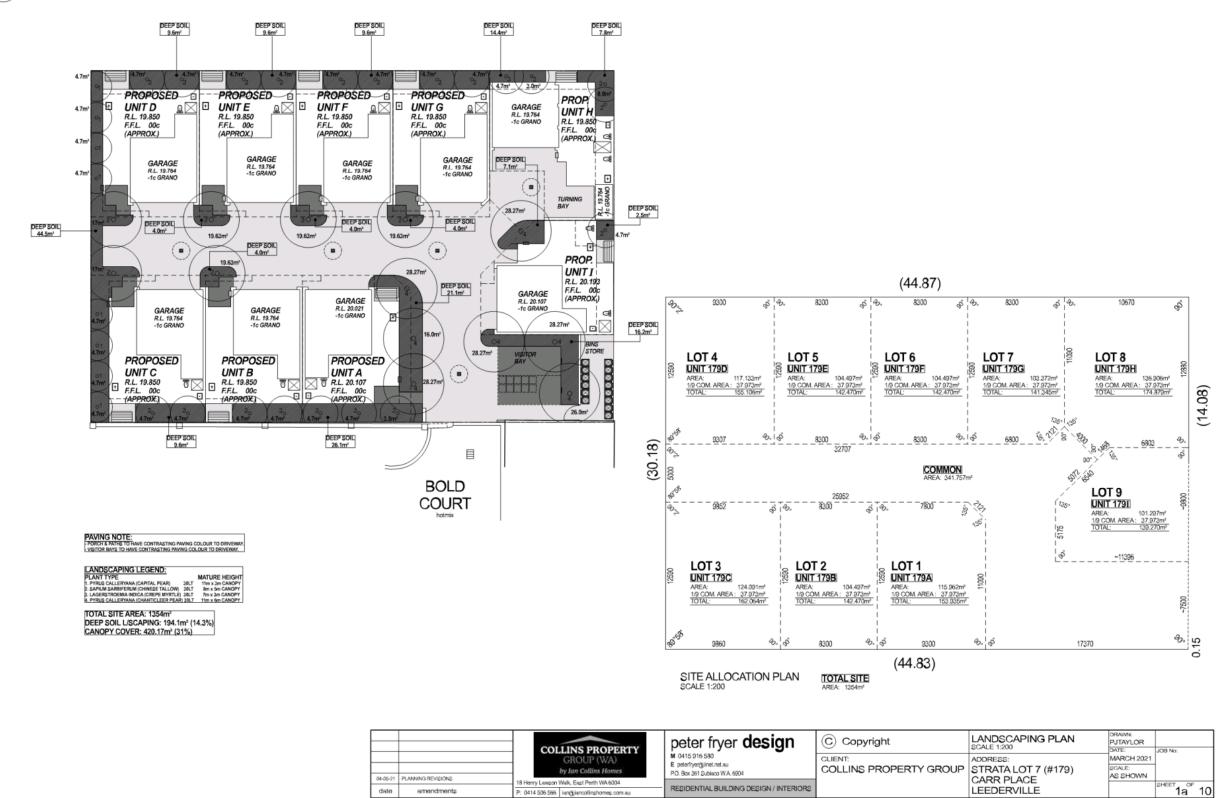


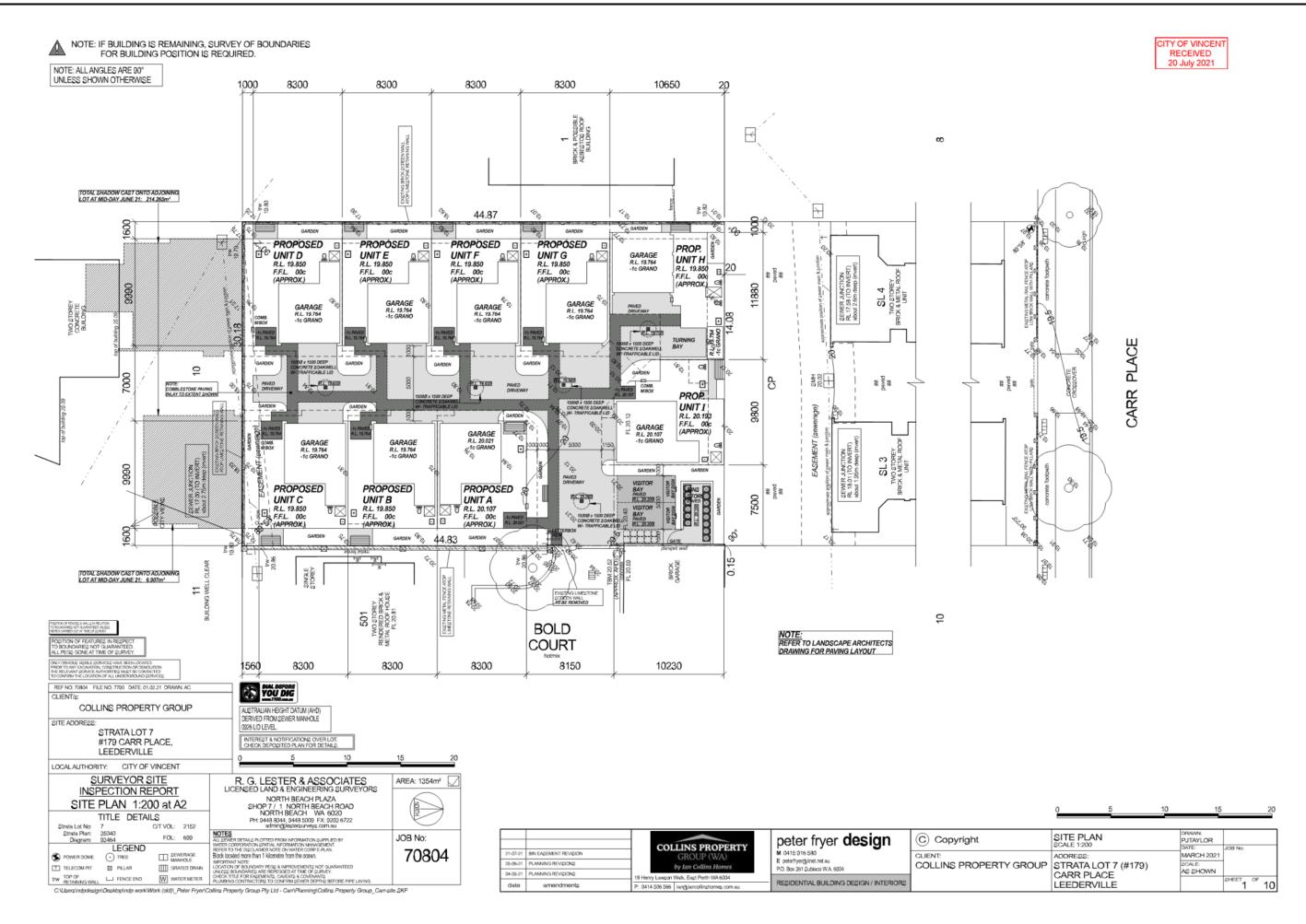
	COLLINS PROPERTY	peter fryer design		ELEVATIONS SCALE 1:100	DRAWN: PJTAYLOR DATE:
	GROUP (WA) by Ian Collins Homes	M 0415 916 580 E peterfryer@inet.net.au P.O. Box 361 Subiaco W.A. 6904	COLLINS	ADDRESS: STRATA LOT 7 (#179)	MARCH 2021 SCALE:
date	 18 Henry Lawson Walk, East Perth WA 6004 P: 0414 506 566 ian@iancollinshomes.com.au	RESIDENTIAL BUILDING DESIGN / INTERIORS	PROPERTY GROUP	CARR PLACE LEEDERVILLE	AS SHOWN SHEET 6 OF 10

COLORBOND ROOF PITCHED @ 12° 25' (220 RISE: 1000 RUN) UNLESS NOTED OTHERWISE **SUPERSEDED** 63c UPPER C.L. (R.L. 25.594) UPPER C.L. (R.L. 25.508) 63c UPPER CEILING LEVEL (R.L. 25.251) 33c UPPER F.L. (R.L. 23.022) 33c UPPER FLOOR LEVEL (R.L. 22.679) 00c GROUND F.L. (R.L. 20.193) 00c GROUND FLOOR LEVEL (R.L. 19.850) NATURAL G.L. @ BOUNDARY ELEVATION 1 SCALE 1:100 STUDY CEILING LEVEL (R.L. 28: 108) 66c STUDY FLOOR LEVEL (R.L. 25.508) 63c UPPER CEILING LEVEL (R.L. 25.251) 58c 58c 52c 33c UPPER FLOOR LEVEL (R.L. 22.679) 33c UPPER FLOOR LEVEL (R.L. 22.679) 00c GROUND FLOOR LEVEL (R.L. 19.850) 00c GROUND FLOOR LEVEL (R.L. 19.850) UNIT D **ELEVATION 2** (R.L. 28.508) 101 STUDY CEILING LEVEL (R.L. 28.108) R.L. 26.421 STUDY FLOOR LEVEL (R.L. 25.508) 63c UPPER CEILING LEVEL (R.L. 25.251) RENDERED 33c UPPER FLOOR LEVEL (R.L. 22.679) 33c UPPER FLOOR LEVEL (R.L. 22.679) 00c GROUND FLOOR LEVEL (R.L. 19.850) GROUND FLOOR LEVEL (R.L. 19.850) UNIT D UNIT H UNIT G UNIT F UNIT E **ELEVATION 3** ELEVATIONS SCALE 1:100 DRAWN: PJTAYLOR peter fryer **design** C Copyright COLLINS PROPERTY M 0415 916 580 MARCH 2021 CLIENT: COLLINS ADDRESS: SCALE: AS SHOWN STRATA LOT 7 (#179) PROPERTY GROUP CARR PLACE LEEDERVILLE RESIDENTIAL BUILDING DESIGN / INTERIORS 5° 10

SUPERSEDED

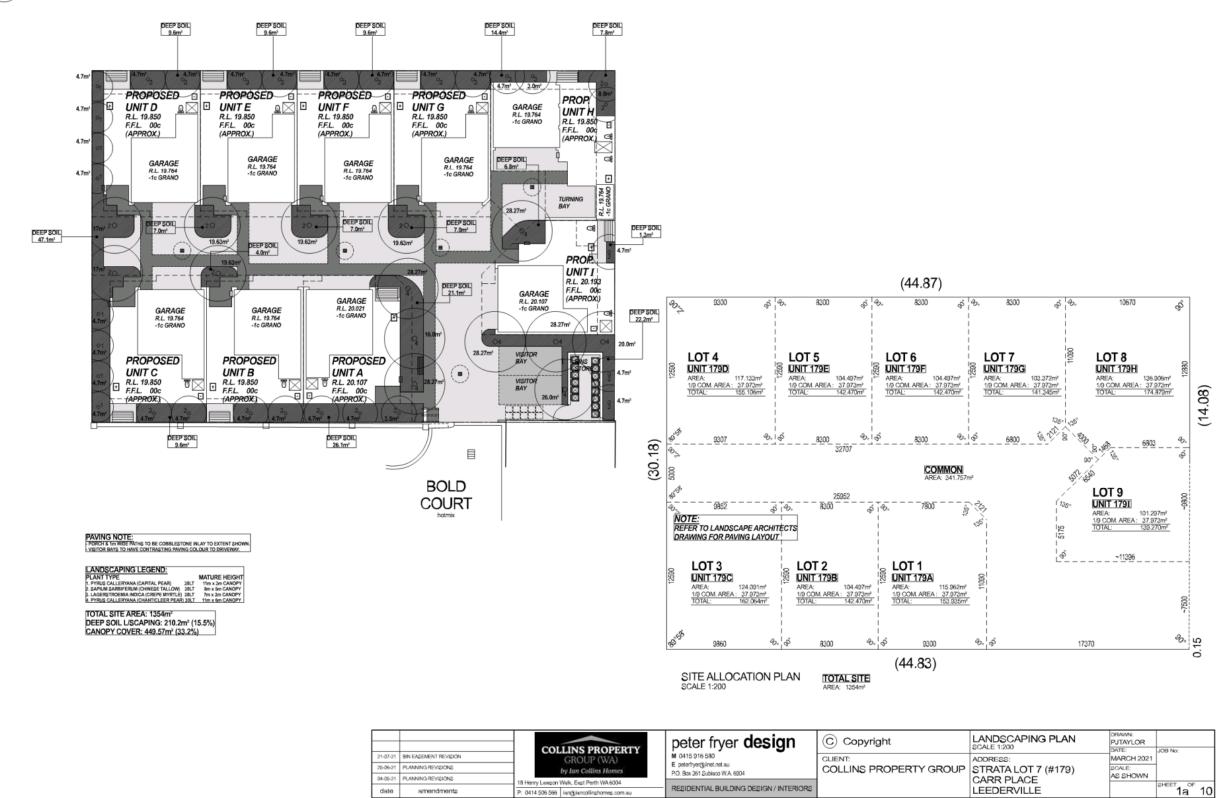


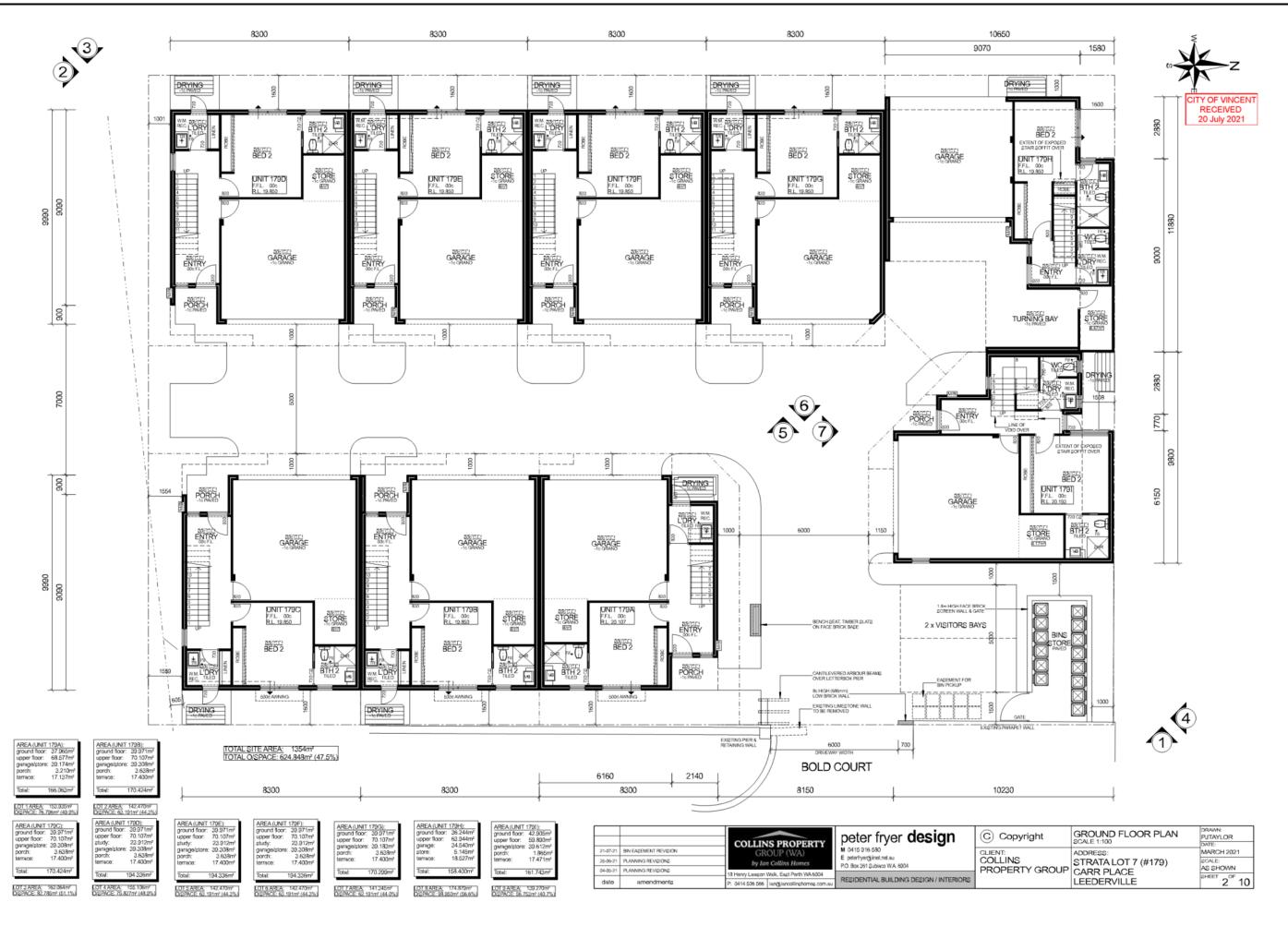




CITY OF VINCENT RECEIVED 20 July 2021



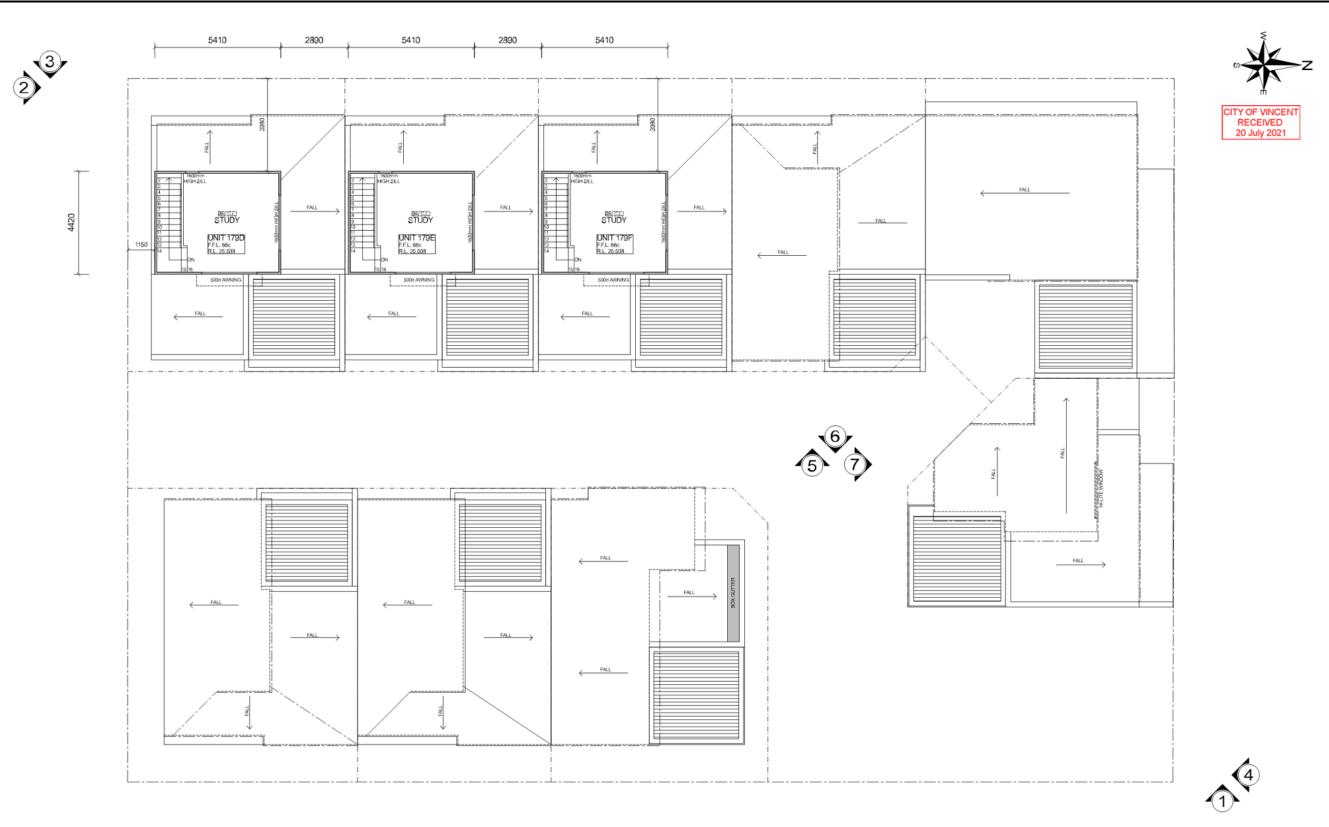




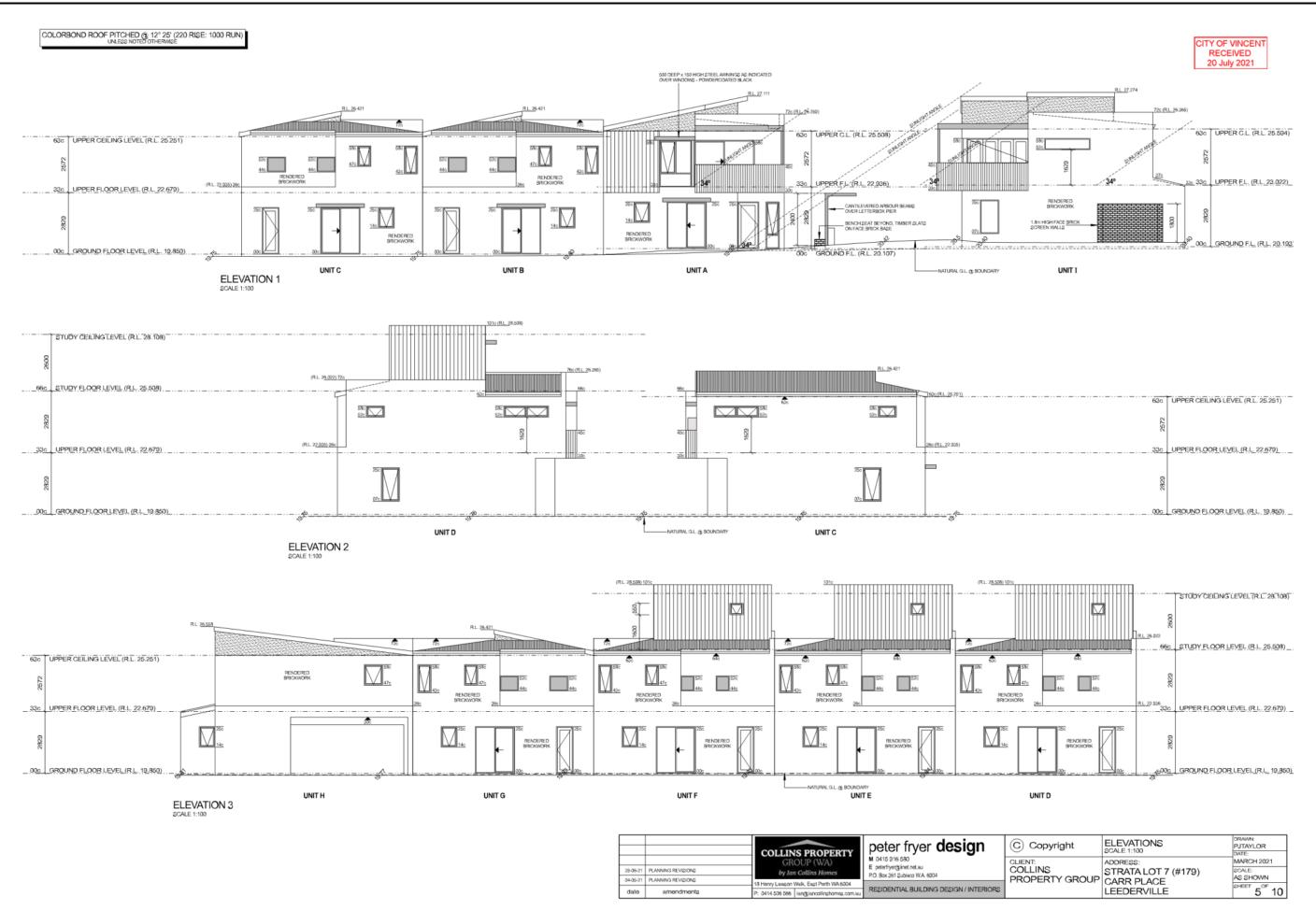


		COLLINS PROPERTY	peter fryer design		FIRST FLOOR PLAN SCALE 1:100	DRAWN: PJTAYLOR DATE:
25-06-2	11 PLANNING REVISIONS	GROUP (WA) by Ian Collins Homes	M 0415 916 580 E peterfryer@iinet.net.au P.O. Box 361 Subiaco W.A. 6904	CLIENT: COLLINS	STRATA LOT 7 (#179)	MARCH 2021 SCALE:
04-05-2	PLANNING REVISIONS	18 Henry Lawson Walk, East Perth WA 6004	F.O. DOX DOT GODGO FEEL OUD	PROPERTY GROUP	CARR PLACE	AS SHOWN SHEET OF
date		P: 0414 506 566 ian@iancollinshomes.com.au	RESIDENTIAL BUILDING DESIGN / INTERIORS		LEEDERVILLE	3° 10

Page 18

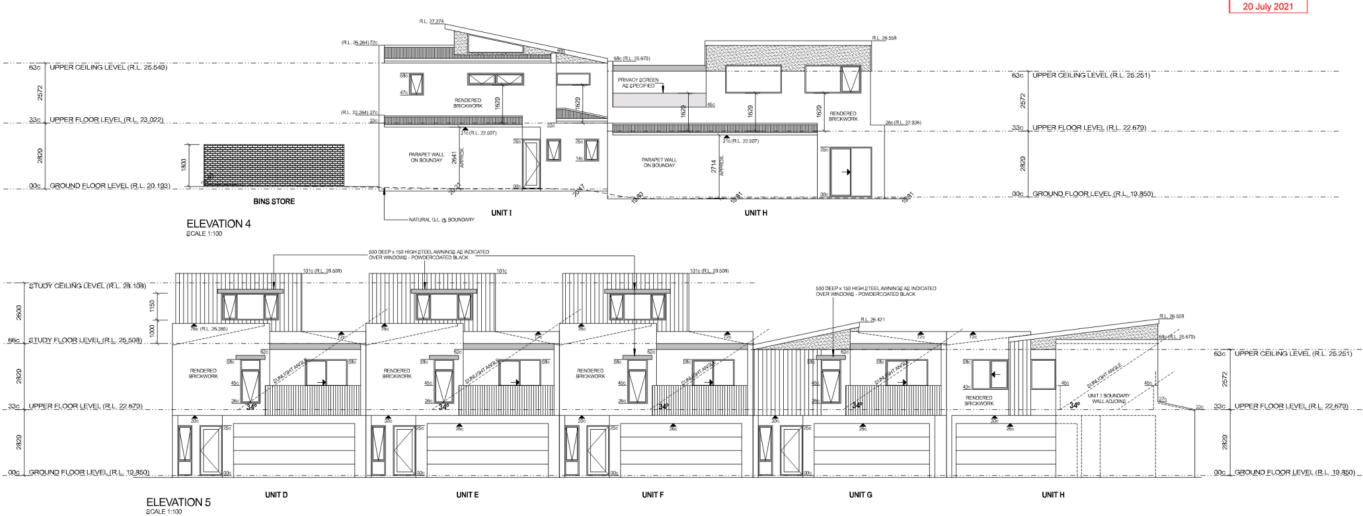


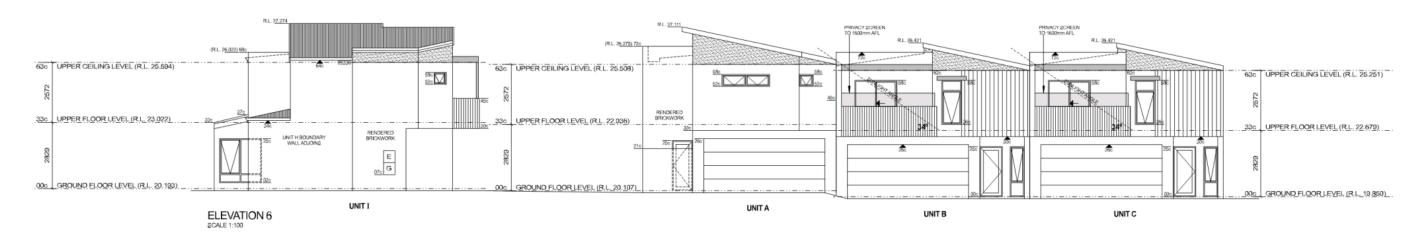
		COLLINS PROPERTY	peter fryer design		SECOND FLOOR PLAN SCALE 1:100	DRAWN: PJTAYLOR DATE:
25-08-21	PLANNING REVISIONS	GROUP (WA) by Ian Collins Homes	M 0415 916 580 E peterfryer@iinet.net.au P.O. Box 361 Subiaco W.A. 6904	CLIENT: COLLINS	ADDRESS: STRATA LOT 7 (#179)	MARCH 2021 SCALE: AS SHOWN
04-05-21	PLANNING REVISIONS	18 Henry Lawson Walk, East Perth WA 6004		PROPERTY GROUP	CARR PLACE	SHEET OF
date	amendments	P: 0414 506 566 ian@iancollinshomes.com.au	RESIDENTIAL BUILDING DESIGN / INTERIORS		LEEDERVILLE	4 10



COLORBOND ROOF PITCHED @ 12° 25' (220 RISE: 1000 RUN)

CITY OF VINCENT RECEIVED 20 July 2021





		COLLINS PROPERTY	peter fryer design	© Copyright	ELEVATIONS SCALE 1:100	DRAWN: PJTAYLOR DATE:
25-06-21	PLANNING REVISIONS	GROUP (WA) by Ian Collins Homes	M 0415 916 580 E peterfryer@inet.net.au P.O. Box 361 Subiaco W.A. 6904	CLIENT: COLLINS	ADDRESS: STRATA LOT 7 (#179)	MARCH 2021 SCALE: AS SHOWN
04-05-21 date	PLANNING REVISIONS amendments	18 Henry Lawson Walk, East Perth WA 6004 P: 0414 506 566 ian@iancollinshomes.com.au	RESIDENTIAL BUILDING DESIGN / INTERIORS	PROPERTY GROUP	CARR PLACE LEEDERVILLE	SHEET 6 OF 10

CITY OF VINCENT RECEIVED 20 July 2021

RL 2884

RL 28252

UNIT I

PARKING

00c GROUND FLOOR LEVEL (R.L. 19.850)

ELEVATION 7 SCALE 1:100 UNIT H

COLLINS PROPERTY
GROUP (WA)
by Ian Collins Homes

13 Henry Livson Walk East Parth WA 5004
date amendments

COLLINS PROPERTY
GROUP (WA)
by Ian Collins Homes

13 Henry Livson Walk East Parth WA 5004
P: 0414 505 566 iangianoilinshomes, com.au

RESIDENTIAL BUILDING DESIGN / INTERIORS

COOpyright

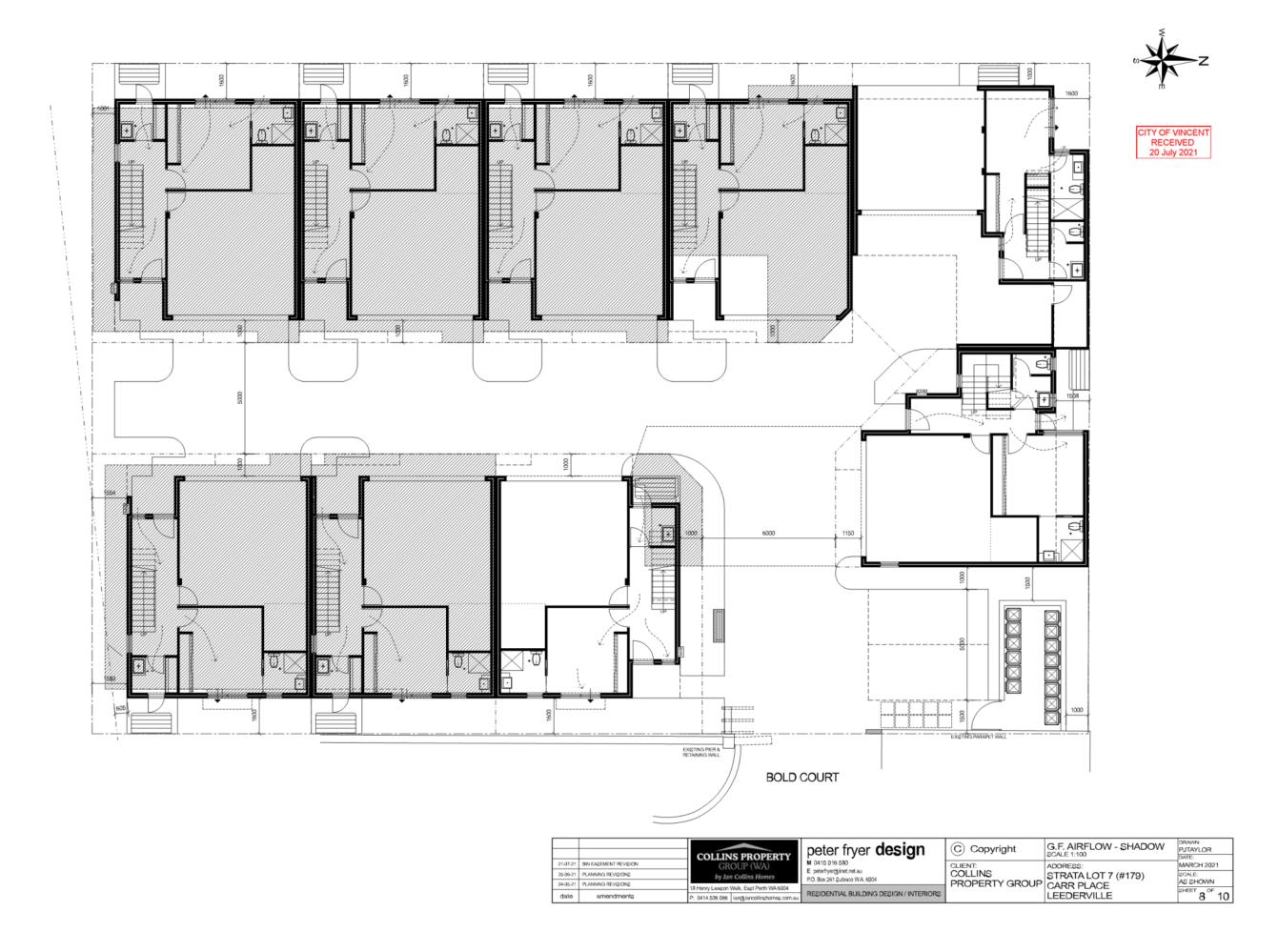
CLIENT:
COLLINS
PROPERTY GROUP
CARR PLACE
LEEDERVILLE

DRAWN:
PJTAYLOR
DATE:
COLLINS
PROPERTY GROUP
CARR PLACE
LEEDERVILLE

DRAWN:
PJTAYLOR
DATE:
ADDRESS:
STRATA LOT 7 (#179)
CARR PLACE
LEEDERVILLE

AS SHOWN
CHEET 7 OF 10

00c GROUND FLOOR LEVEL (R.L. 20.193)





		COLLINS PROPERTY	peter fryer design		FIRST FLOOR AIRFLOW SCALE 1:100	DRAWN: PJTAYLOR DATE:
25-06-21	PLANNING REVISIONS	GROUP (WA) by Ian Collins Homes	M 0415 916 580 E peterfryer@inet.net.au P.O. Box 361 Subiaco W.A. 6904	CLIENT: COLLINS	ADDRESS: STRATA LOT 7 (#179)	MARCH 2021 SCALE:
04-05-21	PLANNING REVISIONS	18 Henry Lawson Walk, East Perth WA 6004	F.O. Suk 201 200/930 W.A. 0004	PROPERTY GROUP	CARR PLACE `	AS SHOWN
date	amendments	P: 0414 506 566 ian@iancollinshomes.com.au	RESIDENTIAL BLILLDING DESIGN / INTERIORS		LEEDERVILLE	9° 10





UNIT H

UNIT I

UNIT G

LANDSCAPE MASTERPLAN

UNIT E

UNIT B

UNIT F

UNIT A

UNIT D

UNIT C





- Row of Jacaranda mimosifolia and low maintenance native shrubs to provide colour and texture along the driveway.
- Dense screening planting along the lot boundary to provide privacy.
- 3 Private courtyard with small-sized native trees, a mix of flowering shrubs and groundcovers to create seasonal interests and assist ecological linkage.
- Existing street tree Jacaranda mimosifolia to be retained.
- S Existing verge to be maintained.
- 6 South side planting bed filled with shade tolerant groundcovers and medium to high shrubs.
- Proposed trafficable permeable pavers for direct groundwater recharge and minimise tree root
- 8 Proposed pedestrian friendly paving in lighter colour and smoother surface.

PRELIMINARY TREE SELECTION











PRELIMINARY PLANT SELECTION





































GROUND FLOOR SCALE 1:200

Waterwise Planting Key ▲ ▲ High Water Consumption

N Australian Native






AUTHOR: QY SCALE: 1:200@A3

PROJECT #: 13077 DATE: JULY 2021 179 CARR PLACE, LEEDERVILLE LANDSCAPE DESIGN

SK01-A

Item 9.1- Attachment 3

Page 26









Demonstrate how you have reviewed the natural environment including topography, local flora and fauna.	Leederville is a well established inner city suburb and very small pockets of the natural environment can be found in existing open area. We have had the landscaping plans reviewed by a renown landscaper and they carefully selected plants to suit the proposed development and also meet the requirements of council.
Demonstrate consideration of the site's streetscape character.	This block is very unusual in the fact it comes off Bold Court and basically hidden away. The block is surrounded by nice 2 storey residential houses on Bold Court, commercial behind on Newcastle Street and light industrial on Carr Place. Therefore basically it is only townhouse A that faces the street. We have carefully selected materials to blend in with the surrounding buildings. Townhouse A faces Bold Court with a balcony facing down the street. The remaining townhouses are basically hidden behind townhouse A. We want to create a slice of Leederville inside the complex. (edgey, sharp, funky townhouses)
Demonstrate review of the built and natural environment of the local context to a radium of 400m – 1000m.	179 Carr Place is well located in Leederville and within close walking distance to the popular retain and entertainment hub as well as the Leederville TAFE campus and many other community facilities. It is within 1 km of Leederville train station and within 400 metres of the high frequency bus route on Oxford Street. The block is surrounded by nice 2 storey residential houses on Bold Court, commercial behind on Newcastle Street and light industrial on Carr Place. The proposed developments bulk and height are consistent with the streetscape and comparable developments. Future redevelopment and infill development is inevitable given the current coding.
Demonstrate how the site's context and character influenced the development. Consider the following: History of the local area; Heritage listed buildings in the area; High quality contemporary buildings in the area; Materials, textures, patterns from high quality heritage / character as	There is no apparent consistent building style or material use evident throughout the suburb with buildings largely reflecting the trends of the era in which they were built. Saying that we did go to the effort of taking photos of a lot of houses in the street and noticed a lot of industrial/warehouses in Carr Place along with some modern style houses. We have therefore elected to incorporate the timber cladding, colourbond cladding and rendered brickwork in our design. This will give the feel of warehouse/industrial with a funky Leederville funky style.
well as contemporary buildings in the area; and Movement patterns / laneways	We have built 7 mini townhouses at 9 Leicester Street Leederville which were greatly received. I think this style of living is missing in Leederville. There are many townhouses, villas, apartments but not a lot of small townhouses that you don't have anyone living above you or below you. The bigger townhouses suit families but we found young professionals and downsizers purchased at 9 Leicester Street Leederville. The use of different materials and materials chosen from

	looking at the street complements the streetscape and history of Leederville I believe.
Demonstrate review of the existing landscaping of the site and the street including mature trees, species and natural	The existing landscape on the property consists sand. It is basically a vacant block with a few poorly built sheds.
features Demonstrate how the landscape quality of the streetscape and surrounding context has been incorporated into the building and landscape design.	As previously mentioned we had a well known Landscaper help with the tree selection for this site. Trees were selected based on the orientation of the sun as well as some screening plants.
What is the building massing and height of the streetscape? How has this been incorporated into the design	Building heights and massing varies throughout the street the adjacent neighbouring buildings are two storey developments. Behind is commercial, on Carr Street is industrial and warehouse style places. Old apartment complexes sit at the end of Carr Place. Materials have been incorporated within the proposed development to go with the warehouse, edgey location it sits in.
How does the development respond and contribute to the built form and scale of the streetscape?	The development is consistent with existing buildings within the street-scape with similar built form to neighbouring dwellings. The street front townhouse is proposed 2 storey as are the townhouses on Bold Court.
Demonstrate how the development encourages an activated and vibrant streetscape environment.	The development is in a very unusual part of Leederville. Basically tucked away from Carr Place coming off Bold Court. We have designed townhouse A to activate with the streetscape. Balcony at the front however it really is an unusual block.
Demonstrate how the proposed design complements the use of the building.	6 Townhouses are 2 bed 2 bath 2 carbays. This setup is rare in Leederville and is sought after as it has 2 bedrooms (potentially rent with someone) and 2 carbays. Most 2 bed apartments only come with 1 carbay. The balcony is positioned right off the living/dining area which creates another room basically. The vergola system on the balcony adds to the liveability of that area. 3 Townhouses have an office/study on the third floor. We thought people are working from home more and more now would like a townhouse with it's own office setup.
Demonstrate how the building performance has been optimised using suitable orientation and layout of internal spaces.	Double glazing are proposed with a 6 star minimum energy rating. North facing Living areas and courtyards to all dwellings. Minimal West facing windows.
Demonstrate how the development optimises amenity for occupants, adjoining neighbours and onlookers	The proposed grouped dwellings will provide a high level of amenity for the future occupants. All dwellings have an internal living area of around 100 sqm2 plus. It is prefect for young professionals or downsizers as the kitchen, meals, living, courtyard and master bedroom are together. Terraces will all

	have operable louvres which will allow usage of this area all year around. 3 townhouses have proposed offices on the third floor which provides options for people needing to work from home.
Demonstrate how the design allow users and visitors to navigate through the development.	Driveway services the dwellings as per the R-codes. Entrances to the dwellings will be provided with contrasting paving to define the Entrance & front door to each dwelling. Visitor bays at the entrance as well for visitors.
Demonstrate how the layout of buildings on site provides safe and high level of amenity for residents.	Windows at upper and ground floor facing on to the common driveway provides surveillance of the site. Level areas without steps-downs to all units and common areas are provided for safety. All balconies face into common area. As I said before, this site and location is a little unusual.
Demonstrate how the development contributes to a sense of community, encouraging social engagement and enabling stronger communities.	All dwellings have been designed to accommodate a wide range of household types, from single person to young professionals, small families and young professionals. The opportunity to age in place assists in strengthing and maintain the social network in the area and enable friendships to be made and enhanced with both neighbours and friends that live nearby.
Demonstrate how the surrounding context and character has been incorporated into the design of the development.	The design of the proposed development achieves an appropriate builtform and maximises the opportunities of the subject site. 6, two storey grouped dwellings and 3, three storey grouped dwellings are proposed. With the front townhouse having the courtyard at the front facing north and down the street to Bold Court to provide an attractive façade and passive surveillance. A driveway down the middle serving all the townhouses with a strong effort on landscaping will create the best streetscape for the development. The interesting building lines and materials will essentially contribute to the character of the street as well as providing internal amenity. Overall this complex which I think is like a hideaway inside the inner Leederville centre will be an oasis for some warehouse/funky townhouses. Working with an award winning landscaper and taking into account of the streets building materials and then trying to incorporate this will provide a wonderful outcome.

179 Carr Place Leederville Environmentally Sustainable Design

The City's Built Form Policy includes Local Housing Objectives related to achieving a development which incorporates Environmentally Sustainable Design (ESD) principles.

These principles seek to achieve new developments which have a reduced environmental impact, improved energy and water efficiency, and reduced reliance on non-renewable energy sources. The development of energy efficient buildings also delivers medium to long-term savings for owners and occupants.

By considering these principles of ESD through the development application process, a more holistic approach can be taken towards incorporating ESD principles into the building design, rather than retrospectively once the building design has been completed.

The Local Housing Objectives in the Built Form Policy are performance-based, which requires consideration as to how each of these have been achieved.

To assist landowners and applicants in preparing a development application, the below table outlines the Local Housing Objectives applicable to Single Houses and Grouped Dwellings, and information on how these can be addressed through principles of ESD.

For further information and further examples of what you could provide, please refer to the City's Environmentally Sustainable Design Information Sheet HERE. Alternatively, feel free to contact the City's Development and Design team on 9273 6000.

Please outline how each of the following elements have been addressed and attach any relevant or supporting photos, images, diagrams or drawings where applicable.

What Does This Mean and How Can I Achieve This? Applicant Comment – How I have achieved this objective **Environmental Impact** Development that considers the whole of life environmental impact of the building and incorporates measures to reduce this impact. The environmental impact of developments can be impact by considerations At 179 Carr Place Leederville we have chosen building materials that are such as building orientation, design and construction materials. Construction both recycled and low maintenance. A mixture of rendered brickwork, materials which are durable and are low maintenance generally have a low colourbond Lysaght longline 305 claddings and aluminium timber batten environmental impact. cladding has been selected for this development. Some examples of building materials and design choices with reduced The building footprint is not excessive and within the requirement of this environmental impacts include: land zoning. We haven't tried to get extra area as we would like to have nice sized boutique 2 bedroom townhouses. Incorporating an east-west orientation (where possible); Minimising the extent of the building footprint;

What Does This Mean and How Can I Achieve This?

- · Incorporating good solar-passive design;
- Reverse brick veneer (internal thermal mass, external insulation);
- · Low emission concrete;
- Lightweight, recycled, non-toxic, minimally processed and recyclable materials;
- · Gabion walls filled with demolition waste;
- High quality (durable), energy and water saving fixtures and fittings (such as reversible ceiling fans, water efficient taps and toilets); and
- Installation of appropriate and effective insulation.

Applicant Comment – How I have achieved this objective

Ceiling fans are proposed in all the bedrooms as well as cavity insulation, solar panels and we will be choosing water efficient taps and toilets. Hi light windows have been designed above the vergolas to provide good northern light into the living area.

Vergolas have been selected on the balconies to provide get option to either allow the sunlight in, or block out the summer heat.

Thermal Performance

Development that optimises thermal performance of the building throughout the year through design elements and material selection.

Thermal performance relates to the efficiency of buildings and materials to retain or transmit heat. In summer, a development with poor thermal performance will often absorb and retain more heat, resulting in the inside of the building feeling hotter.

Design elements which can assist with achieving a high level of thermal performance relate to solar-passive design and includes the orientation and layout of the building, the placement of thermal mass, and the use of insulation.

Material selection which can assist with achieving a high level of thermal performance can include those which have thermal mass (such as concrete, brick, tile, rammed earth) and insulation properties (such lightweight cladding, wood, recycled plastic composite, range of insulation materials, strategic use of air gaps).

179 Carr Place has all the courtyards facing north along with a hi lite window above, this orientation allowing for the best heating and cooling possible.

Vergola systems in the courtyards have been proposed to also help block out the sun in summer which will help stop the heat as well. In winter the vergola can open to allow for sunlight and heat to get over a fixed courtyard roof.

Cavity insulation like aircell is proposed for the development in between the double brick walls to help the overall thermal performance.

Anticon is also proposed to be installed under the metal roof to help the thermal performance.

R4 batts are to be installed in all ceiling areas as well to help with the thermal performance.

What Does This Mean and How Can I Achieve This?	Applicant Comment – How I have achieved this objective
Solar Passive Design	
Development shall incorporate site planning principles that maximise solar pas	ssive design opportunities for both summer and winter
Where the long axis of building runs east-west, the majority of glazing	The courtyards and major opening are to the north. Therefore helping
being provided to the north, with limited glazing provided to the east and west; and/or	the solar passive design. Limited windows have been placed on the west.
 The inclusion of a central light well or courtyard can help to maximise access to northern light. 	Sunlight and ventilation have been incorporated in the design as well.
Sunlight and Ventilation	
The provision of natural ventilation and daylight penetration to reduce energy	consumption
Rooms provided with ventilation openings on both sides to allow cross-	As previously mentioned, the vergola to the courtyard and hi light
flow of air;	window above the vergola will allow daylight penetration into the
 Maximum glazing provided to north-facing living areas; 	liveable areas.
 Bedrooms being located on the south; and/or 	
 Utility rooms and garages being located on east and west sides of a dwelling. 	
Solar Heating	
The provision of daytime areas with north-facing glazing to allow passive solar	r heating during winter
Up to 80% of the glazing provided to north facing living areas being	As mentioned below, the courtyards are all to the north with the major
unshaded in winter, and fully shaded by external structures in summer.	openings facing this way. Vergolas are proposed to further help the
	ability to block out the summer sun however allow winter sun in with the
	ability to open the vergolas. Something you wouldn't get from a fixed
	structure.
Cross Ventilation	
The provision of openable windows and/or ceiling fans to habitable rooms or c	occupied spaces that allow natural and cross ventilation
Windows located on north and south side of the dwelling being openable	Living door is suggested to be bi-fold which will allow for ventilation.
to utilise cooling breezes in summer; and/or	Openings to bed 1 also will allow some cross ventilation. Awning
Reversible ceiling fans facilitate cooling in summer and improve air	windows to the kitchen windows will help with the cross ventilation.
dispersion for more efficient heating in winter.	Ceiling fans in all bedrooms and living areas will help ventilation as well.

What Does This Mean and How Can I Achieve This?	Applicant Comment – How I have achieved this objective
Water Re-use	
The provision of recovery and re-use of rainwater, storm water, grey water and	d/or black water for non-potable water applications
 Rainwater captured in tank/s above or below ground and plumbed into toilet and laundry; Greywater used for garden irrigation, or hand basin draining into toilet cistern for flushing; and/or Soft landscaping is maximised to increase on-site stormwater infiltration. Greywater systems are being looked at, and we will produce depending on the budget. We have achieved the councils requirement on soft land will maximise the onsite stormwater infiltration.	
Solar Gain	
Incorporation of shading devices to reduce unwanted solar gain in summer an	d increase passive solar gain in winter
 Eaves, pergolas and other external shade structures designed to the correct depth to provide 0% shading in mid-winter and 100% shading in mid-summer. Such structures may also be movable, (e.g. mobile screens and adjustable pergolas) to allow increased control over light and heat gain. 	As previously mentioned. The courtyards have vergolas proposed. Like our other developments we find people love these as it has the ability to allow shade in summer and still allow sunlight in when you want.
Energy Consumption Integration of renewable energy and energy storage systems to optimise energy	gy consumption.
 Solar photovoltaic system (with or without battery storage) for electricity generation; Solar or heat pump hot water system; and/or Smart-wired home to enable automated diversion of excess solar energy to power air conditioners and other appliances and reduce energy use at other times. 	Solar panels are proposed for this development. We will wire the house so that battery storage to the solar panels can be easily achieved. Fans are to be installed in all bedrooms and living areas to also allow air conditioning systems to not be turned on all the time.

What Does This Mean and How Can I Achieve This?	Applicant Comment – How I have achieved this objective
Solar Absorptance	
Flat roof structures that are not visible from the street or adjacent properties	shall have a maximum solar absorptance rating of 0.4
or	······································
Pitched roof structures or roof structures that are visible from the street or an	ljacent properties shall have a maximum solar absorptance rating of 0.5,
unless a suitable alternative is identified in the Urban Design Study	
Solar absorptance rating is a measure of how much solar energy a material	179 Carr Place Leederville is a mixture of skillion roof with shale grey
absorbs and therefore how hot it gets when exposed to the sun. A rating of	metal roof proposed. (light colour).
zero means no absorption and the material remains cool. A rating of 1 is	The Three storey townhouses will have a skillion roof and concealed roo
100% absorption and the material becomes very hot.	Both will be light colour
As a general rule, light roof colours have lower absorptance values than dark	This would provide a low absorptance value.
roof colours. Roofing material suppliers can provide the absorptance values	
of their colour range.	Along with cavity insulation, anti con and ceiling batts, this development
B - f - th - t i - i - i - f th t i t	will provide a very low absorptance value.
Roofs that are visible from the street or adjacent properties are permitted a	
higher absorptance value because lighter colours (which have lower	
absorptance values) may be visually less comfortable for some neighbours.	
Environmental Performance	
Demonstrate that the development is capable of achieving the following perf	ormance standards when compared against the Perth statistical average fo
residences:	, J
• 50% reduction in global warming potential (greenhouse gas emissions); ar	nd
50% reduction in net fresh water use.	
The acceptable method for demonstrating this is an independently reviewed	EN15978 compliant Target Setting life cycle assessment (LCA) with a 20%
factor of safety applied to improvement strategies	
Applications for new Single Houses and Grouped Dwellings should be	
accompanied by a target setting LCA which measures the environmental	

What Does This Mean and How Can I Achieve This?	Applicant Comment – How I have achieved this objective
performance of the building over its lifetime, to understand how the design	
contribute towards reduced environmental impacts.	
You can find an LCA assessor by contacting the <u>Australian Life Cycle</u>	
Assessment Society (ALCAS) or by doing a general internet search. Please	
ensure that you or the assessor you engage use methodologies compliant	
with:	
• Environmental standard <u>EN15978</u> – Sustainability of construction works	
 Assessment of environmental performance of buildings – Calculation 	
method; and	
• That the system boundary includes all Life Cycle Modules (A1-2, B1-7, C1-	
4 and D) in addition to non-integrated energy (plug loads).	
As an alternative to the LCA for Single and Grouped Dwellings, the City may	
accept an 8 star NatHERS rating, in conjunction with the development	
meeting the other local housing objectives listed above.	
The City can also consider other environmental sustainable design reports,	
however it is recommended these be discussed with the City prior to	
engaging someone, to ensure that the report will be accepted by the City.	

Please complete all sections of this template and send to mail@vincent.wa.gov.au along with all relevant attachments. Alternatively, you can submit your application in person at our Administration Centre (244 Vincent Street, Leederville) or post to PO Box 82, Leederville, 6902.

Compliance Checklist

Performance Summary



Global Warming Potential, GWP (Life Cycle)



80% Saving against a target of 50%



Net use of fresh water, FW (Life Cycle)



50% Saving against a target of 50%

Performance Detail

	Internal Material & Construction	Use Stage Materials & Construction	Integrated Energy Use	Plug Load Energy Use	Water Supply & Treatment	End of Life	Recycling & Energy Export	Total
Global Warming Potential, 0	GWP (kg CO ₂ eq / occup	oant / year)						
Benchmark	865.7	542.9	939.5	822	165.5	135.2	-75.82	3395
Proposed Design	617.4	397.8	-366.4	816.1	96.26	99.23	-970.7	689.7
Difference	248.3	145.1	1306	5.886	69.33	35.99	894.8	2705
Life Cycle Savings	7%	4%	38%	0%	2%	1%	26%	80%
Net use of fresh water, FW	(kg / occupant / year)							
Benchmark	3754	1804	1202	1757	83170	616	-286	92019
Proposed Design	2305	1879	-1070	1745	42950	418.5	-2588	45640
Difference	1448	-75.2	2272	12.58	40220	197.5	2302	46379

Building Attributes

Highlighted information denotes that changes were made from the "baseline design" and should be an area of focus for compliance checks.

179 Carr Place, Leederville



VIIIC	
Dwellings:	9
Bedrooms:	19.5
Bathrooms:	19
Car parks:	18
Floors:	3
Type of carpark:	Garage
Ceiling Height:	2.6
Gross Floor Area:	1380
Occupancy Date:	01/09/2021

Energy Supply and Efficiency Attributes

Electricity Supply:	Mains Connected
Thermal Rating:	NatHERS 6.0 Star
Energy Monitoring:	No Energy Monitoring
Natural Lighting:	Normal

Water Supply and Efficiency Attributes

Water Supply:	Mains Supply
Water Treatment:	Mains Connected
Shower Heads:	4 star (4.5 - 6L/m plus spray force and coverage tests)
Toilets:	4 star (4.7L/flush, 3.2/half flush, 3.5L/average flush)
Tapware:	6 star (1.0 - 4.5L/min)
Washing Machine:	4.5 star (9.5L/kg clothing washed)
Dishwasher:	5.0 star (8.57L/wash for 10 place setting dishwasher)
Garden Type:	Dripper garden bed and no lawn
Rainwater Pump Type:	Undefined

Building Components

Highlighted information denotes that changes were made from the "baseline design" component type, or changes were made to the default quantities and should be an area of focus for compliance checks.

Integrated Services

Component Type	Quantity
Cooking Appliances	
Cooking, Res Electric Stove and Oven	9 Cookers
Hot Water System	
Gas Instantaneous Hot Water System (HWS_App)	9 Gas instantaneous hot wat
Indoor Lighting Fitout	
LED Residential Lighting (Standard Efficiency)	9 Household
Cooling System	
Split System Air Source Heat Pump for Cooling (MEPs Average, R32)	9 heat pump(s) 5kW
Heating System	
Split System Air Source Heat Pump for Heating (MEPs Average, R32)	9 heat pump(s) 5kW

Plug Loads

Component Type	Quantity
Refrigeration	
Refrigeration, Residential Well Ventilated Fridge Recess Less than 800mm Width (AUS)	9 Refrigeration Energy Use
Dwellings	
Appliances Residential Average (AUS)	9 eTool: Average Household

Outdoor Services

Renewable Generation Solar PV System Residential - Zone 3 (Perth Sydney etc) Outdoor Lighting Fitout LED Outdoor Lighting (Residential - Standard Efficiency), m2 Swimming Pool Temperature Control Swimming Pool Seasonal Temperature Control - No Pool Cover - Gas O Pool Surface Area Swimming Pool - Pumps and Filters Ultra Efficient Swimming Pool Structure Pool Structure - Concrete O m2 pool surface area	Component Type	Quantity
Outdoor Lighting Fitout LED Outdoor Lighting (Residential - Standard Efficiency), m2 Swimming Pool Temperature Control Swimming Pool Seasonal Temperature Control - No Pool Cover - Gas Swimming Pool Filtering Swimming Pool - Pumps and Filters Ultra Efficient O m2 surface area Swimming Pool Structure	Renewable Generation	
LED Outdoor Lighting (Residential - Standard Efficiency), m2 Swimming Pool Temperature Control Swimming Pool Seasonal Temperature Control - No Pool Cover - Gas Swimming Pool Filtering Swimming Pool - Pumps and Filters Ultra Efficient O m2 surface area Swimming Pool Structure	Solar PV System Residential - Zone 3 (Perth Sydney etc)	36 kW
Swimming Pool Temperature Control Swimming Pool Seasonal Temperature Control - No Pool Cover - Gas Swimming Pool Filtering Swimming Pool - Pumps and Filters Ultra Efficient Swimming Pool Structure 0 m2 surface area	Outdoor Lighting Fitout	
Swimming Pool Seasonal Temperature Control - No Pool Cover - Gas Swimming Pool Filtering Swimming Pool - Pumps and Filters Ultra Efficient Swimming Pool Structure 0 m2 surface area	LED Outdoor Lighting (Residential - Standard Efficiency), m2	325 m2 of outdoor lit area
Swimming Pool Filtering Swimming Pool - Pumps and Filters Ultra Efficient 0 m2 surface area Swimming Pool Structure	Swimming Pool Temperature Control	
Swimming Pool - Pumps and Filters Ultra Efficient 0 m2 surface area Swimming Pool Structure	Swimming Pool Seasonal Temperature Control - No Pool Cover - Gas	0 Pool Surface Area
Swimming Pool Structure	Swimming Pool Filtering	
·	Swimming Pool - Pumps and Filters Ultra Efficient	0 m2 surface area
Pool Structure - Concrete 0 m2 pool surface area	Swimming Pool Structure	
	Pool Structure - Concrete	0 m2 pool surface area

Structure

Component Type	Quantity
Ground Floor Area	
Concrete Floor - 100mm slab on ground 30MPa 3.8% reo (Portland Cement)	661.32 eTool: m2 of floor slab
Upper Floor Area	
Concrete Floor - 230mm elevated slab, 40MPa, 3.8% reo	718.69 m2 of floor slab
Stairs	
Staircase, Concrete (40Mpa, 2% reo by volume)	18 m stair rise
External Wall Area	
Wall External Type 1, Masonry, double brick 110-50-110 insulated with foundations and finishes	900
Glazed Area	
Windows Residential Aluminium Single Glaze fly screen	270.15
Roof Area	
Roof - TimberTruss/SteelSheeting/25degreePitch	760.52
Entry Doors	
Door - SolidCoreTimber/SteelJam/Painted (#)	18 eTool: Number of Doors
Internal Doors	
Door - HollowCoreTimber/SteelJam/Painted	40.5 Door
External Wall Area	
Wall, External, Masonry and Framed. Reverse Brick Veneer steel clad insulated with foundations and finishes	159
Internal Wall Area	
Wall Internal Type 1, Masonry, Single Brick Wall (90mm) uninsulated with foundations and finishes	534.22
Internal Wall Area	
Wall Internal Type 2, Masonry, Single Brick Wall (90mm) uninsulated with foundations and finishes	437.16

Finishes

Component Type	Quantity
Living Areas	
Floor Finish - Grind+Polished Concrete	381.22 m2 of internal floor
Kitchens Dining Areas	
Floor Finish - Grind+Polished Concrete	466.99 m2 of internal floor
Wet Areas	
Floor Covering - Tiles (ceramic/5mm)	104.74 eTool: m2 of internal flo
Bedroom Areas	
Floor Covering - Carpet (glue down/Nylon)	260.68 eTool: m2 of internal flo

3.3 <u>Item 3.3</u>

Address: 179 Carr Place, Leederville Proposal: Nine (9) Grouped Dwellings

Applicant: Jason Collins, Ian Collins Home Pty Ltd

Reason for Referral: Lodged DA

The proposal would benefit from referral to the Design Review Panel to consider departures to the City's Policy No. 7.1.1 – Built Form (Built Form Policy) and Residential Design Codes (R Codes), and the appropriateness of the development within its setting.

DRP Comments (19 May 2021)				
Design quality evaluation				
		Supported		
		Pending further attention – refer to detailed comments provided		
		Not supported		
		Insufficient information for comments to be able to be provided.		
Strengths of the Proposal				
Sensitive design approach within the context				

- Sensitive design approach within the context
- Well-articulated dwellings form and scale
- · Combination of dwelling forms (two and three storey) is sound

Design Principles

Principle 1 -	Principle Principle
Context and	Good design responds to and enhances the distinctive characteristics of a local
character	area, contributing to a sense of place.
	Front façade and appearance of dwelling as viewed from Bold Court
	Consider recycled brick as an option, this is grittier and may tie in more with the Leederville
	context and character
Principle 2 -	Principle Principle
Landscape	Good design recognises that together landscape and buildings operate as an
quality	integrated and sustainable system, within a broader ecological context.
	Increased areas of landscaping could be incorporated across the site
	Size of trees to the actual buildings and their proximity to development > potential to increase setback to enhance growth and the greening experience
	Improve the garden experience on the ground floor. Is a 7m width required between the
	garage doors and vehicle movements, and could this be revised to increase depth of
	planting areas within the common driveway areas
	Perspectives indicate on structure planting – need to clarify and demonstrate on plans if this is the intent
Principle 3 - Built	Principle
form and scale	
	Good design ensures that the massing and height of development is appropriate to its setting and successfully negotiates between existing built form and the
	intended future character of the local area.
	2 – 3 storey height of the development is consistent with and below the permitted heights
	of the Leederville Masterplan and the Built Form Policy
	Materiality and colour choices are well selected but refinement is required.
	Scale and massing of development is acceptable
Principle 4 -	<u>Principle</u>
Functionality and build quality	Good design meets the needs of users efficiently and effectively, balancing
and build quality	functional requirements to perform well and deliver optimum benefit over the full
	 life-cycle. Garages taking up a lot of space – are 2 bays required for all of the dwelling? Opportunity
	reduce the on-site parking for a couple of the developments to increase building footprint for
	the dwellings
	Unit G - Ability to flip the site planning of dwelling addressing Bold Court to provide a greater
	visitor appearance so there are additional openings or landscaping • Push ground floor boundaries further from the access way. This will increase on site open
	space and landscaping opportunities
Principle 5 -	Principle
Sustainability	Good design optimises the sustainability of the built environment, delivering
	positive environmental, social and economic outcomes.
	Lack of sun shading to all openings which may provide some harsh sun to internal
	spaces. Shading devices may be incorporated
	Vergola's to terraces on the upper floor is a sounds outcome. Re-orientate the louvre discretionality on those currently open to the cost and will not allow sufficient access of
	directionality as these currently open to the east and will not allow sufficient access of sunlight and ventilation to terraces
	Colours to be refined to reduce glare.
Principle 6 -	Principle
Amenity	Good design optimises internal and external amenity for occupants, visitors and
	neighbours, providing environments that are comfortable, productive and healthy.
	Unit H – setback, double garage and turning bay. Slim ground floor profile which does not
	take advantage of the northern aspect and creates poor internal amenity. Could consider
	internal planning to try and capitalize on the site better
	 Unit I – bed 2 has no external window. Should revise. Bath also has no windows Amenity of the 2 most northern units and opportunities to consider more efficiency
	Terrace for Unit I – located to the south which is a missed opportunity for access to
	natural sunlight and ventilation.

Principle 7 -Principle Legibility Good design results in buildings and places that are legible, with clear connections and easily identifiable elements to help people find their way around. Pedestrian access, movements and pathways required Pedestrian experience – is a gate or pedestrian gate proposed? Development sees you go from road/vehicle approach of Bold Court to the development, is there a way to increase the experience for the pedestrian. How do you build that in. goes to the landscaping extent and locations as well Materiality of the pedestrian access way from Bold Court which appears 'softer' and leads to a common pedestrian leg. May consider differing paving between vehicle and pedestrian ways Principle 8 -Principle Safety Good design optimises safety and security, minimising the risk of personal harm and supporting safe behaviour and use. Consider manoeuvering bay for Unit H - can this be revised to maintain sight lines but reduce vehicle parking areas/hardstand Dwelling provide interface and interaction with streetscape. No perceived concealment Principle 9 -Principle Community Good design responds to local community needs as well as the wider social context, providing environments that support a diverse range of people and facilitate social interaction. The site location lends itself to the pedestrian experience but double garages are the main product. Should consider this relationship Terraces of Units which are directly adjacent each other - ability to offset the locations of these so they are not directly aligned with one another. Will provide a zig zagged floor planning and limit direct line of sight to neighbouring properties Public Art or contribution to the locale for community benefit? Principle 10 -Aesthetics Good design is the product of a skilled, judicious design process that results in attractive and inviting buildings and places that engage the senses. Trying to get some more of the Leederville contextual elements built into the material and elements

Other comments provided by the DRP

- Interface of the development as viewed from Bold Court line of sight on approach is to the double garage of Unit G. Opportunities to soften this approach and the pedestrian interface from Bold Court. Additional landscaping, additional openings and a flipped floor plan (view to entry) may be a better opportunity
- Size of the bin store should be reviewed and if possible and compliant

Other general comments provided by the City

- Landscaping calculations and canopy growth
- Increase the height/opening of the garage doors/openings
- Sewer line traverse through Unit C. The developer needs to liaise with the Water Corporation regarding the footing design requirements.
- Provide the height of the Letter box and utility meters locations.
- According to AS2890.1, minimum vertical clearance to the garage entrance is 2.2 meters. Increase the garage height from 25C to 26C.
- Based on the swept path analysis, the garage setback area needs to be marked as access easement area (only A to F units).
- Site is located within proximity of major routes (Loftus Street 6 lanes) 72m distance from road carriageway to lot boundary. As per State Planning Policy 5.4 (SPP5.4), Noise-sensitive land-use and/or development is acceptable, subject to: Mitigation measures in accordance with an approved noise management plan; or quiet house package as specified. Applicant to confirm what recommendations will be implemented within the DA plans to address.

Conclusion

- Adjust design (plans) to improve amenity of apartments (as outlined above)
- Review selection of materials use of face brick (paving to driveway)
- Reviewing shading devices to openings (windows).

•

Summary of Submissions:

The tables below summarise the comments received during the advertising period of the proposal, together with the City's response to each comment.

Con	nments Received in Support:	Administration Comment:		
Dev	relopment Scale			
•	Support the proposed development because the design, density and height appear appropriate for the area. The built form outcome and layout would attract families to the area and is a better alternative to apartment developments.	Noted.		

Comments Received in Objection:	Administration Comment:					
Lot Boundary Walls						
Need to ensure a box guttering system is in place for any future maintenance can be totally contained within the proposed development property.	The development inclusive of lot boundary walls is to ensure that stormwater is contained on site which is to be secured through a condition of approval. The applicant has confirmed box gutters are to be installed to walls on the boundary to contain stormwater.					
Vehicle Access						
 Access from Bold Court will increase the daily traffic. Bold Court essentially becomes a one way street due to street parking. There is greater potential for pedestrian accidents to occur. The application seeks to increase current usage of the Bold Court by more than double (200%). Use of Bold Court for access will diminish utility and increase safety and road traffic risk for Bold Court occupants. The current ability of children to play safely in their front yards will be significantly impacted. 	The development site is landlocked and does not have access to Carr Place under the subdivision approval issued by the Western Australian Planning Commission (WAPC). This requires the use of Bold Court to provide vehicle access to the site, which is consistent with the requirements of the Residential Design Codes Volume 1. It is acknowledged that the use of Bold Court to access the development would increase traffic movements along this road. The WAPC's Transport Impact Assessment Guidelines identify that developments of less than 10 dwellings would have a low impact on traffic movements. As the proposed development consists of nine dwellings, the additional traffic generated by the development is appropriate having regard to these guidelines.					
	The proposal demonstrates the required sight lines to ensure pedestrian and vehicle safety is maintained for vehicle egress to and from the site.					
Leederville Masterplan	-					
The Leederville Master Plan mentions subdivision of blocks is generally not supported unless exceptional circumstances have been met including to allow for improved safety or design of roads. Substantially increasing the traffic on Bold Court seems contradictory to the master plan statement.	The Leederville Master Plan does not provide for limitations on the subdivision on land, and Administration notes this comment relates to the Draft Leederville Precinct Structure Plan (LPSP). It is acknowledged the LPSP is currently only in draft form and may be subject to change. Notwithstanding, the LPSP identifies the subject site as a Residential R80 site. The grouped dwellings proposed are consistent with the City's Local Planning Scheme No.2 and LPSP by achieving a variety of housing typologies of a higher density within proximity of the Oxford Street Town Centre area and the Leederville Train Station. The subdivision of the lot is for functional purposes to separate the vacant land from the established grouped dwellings as they address Carr Place.					

Page 1 of 2

Summary of Submissions:

Comments Received in Objection:	Administration Comment:
Provisions should have been made to allow for entry from Carr Place to a Carr Place property. This impacts people who purchased on Bold Court by massively increasing the traffic. An easement over the front driveway to Carr Place ought to be sought through any subdivision to accommodate vehicle access	The application address is noted as Carr Place as the new titles and street addressing for the property have not yet been issued by Landgate. The new development will be given a Bold Court address and there will be no connection to Carr Place.
from Carr Place. Construction Management	
Building construction will significantly impact residents for an extended period of time. Have any other provisions of access been thought of to accommodate the construction of the townhouses?	As the only direct access point to the site, Bold Court is to be the primary vehicle access route during construction. A condition requiring a construction management plan to be prepared, submitted to and approved by the City prior to issue of a building permit has been included as a recommended condition of approval.
	A construction management plan would ensure effective management of building work and on-site construction, particularly waste management, storage of construction materials, parking arrangements for contractors and subcontractors, and traffic and access management to minimise disruption to and impact on the surrounding area.
Bin Store	
Object to the location and necessity of the bins store for the proposed development, which is in close proximity to my residence. Better practice would be the requirement for each dwelling to store bins on their own premises and not have a common bin storage area. The reasons are obvious as having bins in a common area is subject to health, hygiene and noise concerns, as per WALGA's <i>Multiple Dwelling, Waste Management Plan Guidelines</i> . Note: Submissions are considered and assessed by issue rather than by indivi	WALGA's <i>Multiple Dwelling</i> , <i>Waste Management Plan Guidelines</i> , do not apply to grouped dwellings. The applicant has liaised with the City's Engineering team to accommodate a bin store which meets the City's standards and can be collected by the City's waste service. To provide a distinct separation between the bin store and neighbouring properties, the applicant has provided a solid brick wall and a landscaping buffer to the northern boundary. The bin store would abut the garage wall of No. 175 Carr Place and the onsite parking bays for existing development at No. 179 Carr Place, whereby the dwellings are setback 8.5 metres from the bin store area. The bin store would not abut any existing outdoor living areas or habitable rooms and would not adversely impact on the amenity of these adjoining properties. The bin store area would also be required to comply with requirements <i>City of Vincent Health Local Law 2004</i> which would further assist in this regard.

Page 2 of 2

Determination Advice Notes:

- 1. This is a development approval issued under the City of Vincent Local Planning Scheme No. 2 and the Metropolitan Region Scheme only. It is not a building permit or an approval to commence or carry out development under any other law. It is the responsibility of the applicant/owner to obtain any other necessary approvals and to commence and carry out development in accordance with all other laws.
- With reference to Condition 2, the owners of the subject land shall obtain the consent of the owners of relevant adjoining properties before entering those properties in order to make good the boundary walls.
- With reference to Condition 5, the visual privacy requirements of Clause 5.4.1 C1.2 of the R Codes Volume 1 states that "screening devices such as obscure glazing, timber screens, external blinds, window hoods and shutters are to be at least 1.6m in height, at least 75 percent obscure, permanently fixed, made of durable material and restrict view in the direction of the overlooking into any adjoining property".
- 4. With reference to Condition 6, the City encourages landscaping methods and species selection which do not rely on reticulation.
- With reference to Condition 7, no further consideration shall be given to the disposal of stormwater 'offsite' without the submission of a geotechnical report from a qualified consultant. Should approval to dispose of stormwater 'offsite' be subsequently provided, detailed design drainage plans and associated calculations for the proposed stormwater disposal shall be lodged together with the building permit application working drawings.
- 6. The proposed crossover levels shall match into the existing footpath levels. Should the footpath not be deemed to be in satisfactory condition, it must be replaced with in-situ concrete panels in accordance with the City's specification for reinstatement of concrete paths.
- With reference to Condition 9, all new crossovers to the development site are subject to a separate application to be approved by the City.
- 8. The premises to be provided with a suitable enclosure for the storage and cleaning of refuse receptacles. The enclosure is to be provided with:
 - a. a tap connected to an adequate supply of water;
 - b. adequate ventilation to remove objectionable odours;
 - of sufficient size to accommodate all receptacles used on the premises but in any event having floor area not less than 3 square metres;
 - constructed of brick, concrete, corrugated compressed fibre cement sheet or other material of suitable thickness approved by the City;
 - having walls not less than 1.5 metres in height and having an access way of not less than 1 metre in width and fitted with a self-closing gate;
 - f. containing a smooth and impervious floor:
 - of not less than 75 millimetres in thickness; and
 - which is evenly graded to an approved liquid refuse disposal system and
 - which is easily accessible to allow for the removal of the receptacle.
- 9. A Road and Verge security bond for the sum of \$2,000 shall be lodged with the City by the applicant, prior to the issue of a building permit, and will be held until all building/development works have been completed and any disturbance of, or damage to the City's infrastructure, including verge trees, has been repaired/reinstated to the satisfaction of the City. An application for the refund of the security bond shall be made in writing. The bond is non-transferable.

Page 1 of 2

Determination Advice Notes:

- 10. The movement of all path users, with or without disabilities, within the road reserve, shall not be impeded in any way during the course of the building works. This area shall be maintained in a safe and trafficable condition and a continuous path of travel (minimum width 1.5 metres) shall be maintained for all users at all times during construction works. If the safety of the path is compromised resulting from either construction damage or as a result of a temporary obstruction appropriate warning signs (in accordance with AS1742.3) shall be erected. Should a continuous path not be able to be maintained, an 'approved' temporary pedestrian facility suitable for all path users shall be put in place. If there is a request to erect scaffolding, site fencing etc. or if building materials are required to be stored within the road reserve, once a formal request has been received, the matter will be assessed by the City and if considered appropriate a permit shall be issued by the City. No permit will be issued if the proposed encroachment into the road reserve is deemed to be inappropriate.
- 11. Any additional property numbering to the abovementioned address which results from this application will be allocated by the City of Vincent. The applicant is requested to liaise with the City in this regard during the building permit process.
- A Demolition Permit shall be obtained from the City prior to commencement of any demolition works on the site.
- 13. The applicant and owner are advised that sufficient parking can be provided on the subject site and as such the City of Vincent will not issue a residential or visitor car parking permit to any owner or occupier of the residential dwellings. This information should be provided to all prospective purchasers and it is recommended that a notice be placed on Sales Contracts to advise purchasers of this restriction.

Page 2 of 2



Legislation / local law requirements	This Policy has been prepared under the provisions of Schedule 2, Part 2 and 3 of the <i>Planning and Development (Local Planning Schemes) Regulations 2015.</i>
Relevant delegations	16.1.1 Determination of various applications for development approval under the City's Local Planning Scheme
Related policies, procedures and supporting documentation	Nil

PART 1 - PRELIMINARY

PURPOSE

The purpose of this Policy is to:

- Establish a framework to identify areas within the City of Vincent that contain characteristics that are valued by the community; and
- 2. Provide guidance on development in identified Character Retention Areas and Heritage Areas.

OBJECTIVE

- 1. To identify areas within the City that contain characteristics valued by the community to be known as Character Retention Areas and/or Heritage Areas;
- To establish a planning and design framework to protect the streetscapes located within Character Retention Areas and/or Heritage Areas;
- To ensure that new buildings and additions to existing buildings will be sympathetic to the unique character of the streetscape; and
- To distinguish between buildings within each Character Retention Area and/or Heritage Areas that contribute to the integrity of the streetscape and those which do not.

SCOPE

This Policy applies to:

- 1. The process used to identify and formally recognise Character Retention Areas and Heritage Areas;
- 2. The identification and listing of development standards which will be used in assessing all development applications for properties within those Character Retention Areas and Heritage Areas;
- 3. Appendix 1 of this Policy applies to applications for development in the St Albans Avenue Character Retention Area identified in Table 1 in Appendix 1;
- 4. Appendix 2 of this Policy applies to applications for development in the Harley Street Heritage Area identified on Figure 1 in Appendix 2;

Page | 1 of 31 CM D21/245



- 5. Appendix 3 of this Policy applies to applications for development in the Carr Street Character Retention Area identified on Figure 1 in Appendix 3;
- 6. Appendix 4 of this Policy applies to applications for development in the Janet Street Character Retention Area identified on Figure 1 in Appendix 4; and
- 7. Appendix 5 of this Policy applies to applications for development in The Boulevarde and Matlock Street Character Retention Area identified in Table 1 in Appendix 5.

RELATIONSHIP TO OTHER DOCUMENTS

This Local Planning Policy forms part of the City of Vincent local planning policy framework. Where this Policy is inconsistent with the City's local planning scheme, the local planning scheme prevails. Where this Policy is inconsistent with an adopted Local Development Plan, Activity Centre Plan or Structure Plan, the adopted Local Development Plan, Activity Centre Plan or Structure Plan prevails.

Where this Policy is permitted to amend or replace the Deemed to Comply provisions under Clause 7.3.1(a) of the Residential Design Codes, the provisions of this Policy shall prevail. Where this Policy augments the Design Principles under Clause 7.3.1(b) of the Residential Design Codes by providing Local Housing Objectives, both the Design Principles of the Residential Design Codes and the Local Housing Objectives of this Policy shall apply.

Where this Policy is inconsistent with the provisions of another local planning policy the provisions of this Policy shall prevail.

Page | 2 of 31 CM D21/245



PART 2 - POLICY PROVISIONS

1. Development Standards

- 1.1. Applications for development that comply with the relevant 'Deemed to Comply' policy provisions and 'Local Housing Objectives' are considered to meet the Policy Objectives.
- 1.2 Applications for development that seek departure from the 'Deemed to Comply' policy provisions may be deemed to be acceptable where:
 - 1.2.1 The applicant applies for assessment, and provides adequate justification, against the relevant Design Principles of the R-Codes, Design Objectives, Local Housing Objectives, Policy Objectives and Objectives of the local planning scheme; and
 - 1.2.2 The application obtains the support of the City's Design Advisory Committee where the City determines it to be necessary.
- 1.3 The City will assess and determine at its discretion that the same or better outcome will be achieved than would have been provided by the 'Deemed to Comply' criteria.
- 1.4 Applications for development shall include a contextual elevation showing the elevation of the proposed development and the existing development on the adjoining properties either side pursuant to Schedule 2, Part 8, Clause 63(1)(d) of the *Planning and Development (Local Planning Schemes) Regulations 2015.*

2. Character Retention Area Nomination

- 2.1 A Character Retention Area may include the following:
 - 2.1.1 A collection of no less than five adjoining buildings;
 - 2.1.2 A street block; or
 - 2.1.3 A part of, or whole suburb.
- 2.2 A Character Retention Area may be nominated in writing by a member of the public or by the City.
- 2.3 The City will only proceed with the nomination of the Character Retention Area where it is demonstrated by the nominee that owners of at least 40% of affected properties support proceeding with the nomination.

3. Consultation and Preparation of Guidelines

- 3.1 Following the successful nomination of a Character Retention Area, all owners of the affected properties will be notified of the intention to proceed with the nomination.
- 3.2 The City will invite all owners of the affected properties to attend a facilitated workshop to:
 - 3.2.1 Discuss what the prevailing character of the area is and how it can best be protected;
 - 3.2.2 Agree which buildings contribute to the character of the area and which do not; and
 - 3.2.3 Prepare a policy framework (the Guidelines) and draft provisions to protect the identified character of the area.
- 3.3 This workshop will be held at a mutually agreed time between the City and the owners of the affected properties. This group is not a decision making authority but acts only in an advisory capacity.

Page | 3 of 31 CM D21/245



3.4 The City may abandon the nomination at any time during this process if there is a prevailing view from the community that it no longer wishes to proceed.

4. Approval of the Guidelines

- 4.1 Once the draft Guidelines have been prepared, Administration will request that Council initiate formal consultation in accordance with the City's community consultation policy.
- 4.2 Following advertising, Council will be asked to approve, refuse or approve with modifications the Guidelines to be included as an appendix to this policy based on the submissions received.

5. Amendments to the Guidelines

- 5.1 The City may consider amending the Character Retention Area Guidelines where it can be demonstrated that owners of at least 40% of the affected properties support the amendment(s).
- 5.2 Council must initiate formal consultation to advertise any amendment(s) in accordance with the City's community consultation policy.
- 5.3 Following advertising, Council will be asked to determine the amendment(s) on the basis of the submissions received.

6. Rescission of a Character Retention Area

- 6.1 The City will only consider initiating the removal of a Character Retention Area where it can be demonstrated that owners of at least 60% of the affected properties support their removal.
- 6.2 If supported, Council must initiate formal consultation to amend the policy to remove the Character Retention Area in accordance with the City's community consultation policy.
- 6.3 Following advertising, Council will be asked to determine the amendment on the basis of the submissions received.

7. Heritage Areas

- 7.1 The City may consider designating a Heritage Area in accordance with Part 3 of Schedule 2 of the Planning and Development (Local Planning Schemes) Regulations 2015 in the following instances:
 - 7.1.1 Where a nomination has been received for a Character Retention Area in accordance with (1) of this policy and the City is satisfied the area is suitably qualified to be designated as a Heritage Area following a Heritage Assessment;
 - 7.1.2 Where the City has undertaken a Heritage Assessment of any area and is satisfied it is suitably qualified to be designated as a Heritage Area following a Heritage Assessment.
- 7.2 If an area qualifies as a Heritage Area, the City will consult with affected landowners on the designation prior to making a recommendation to Council on whether to proceed in accordance with Part 3 of Schedule 2 of the Planning and Development (Local Planning Schemes) Regulations 2015.

Page | 4 of 31 CM D21/245



APPENDIX 1: ST ALBANS AVENUE GUIDELINES

Table 1: Properties included in St Albans Avenue Character Retention Area

	Character Retention Areas Name	Street Number of Contributing Buildings	Street Number of Non-Contributing Buildings
1.	St Albans	6, 8, 10, 12, 14, 16, 18	9, 11A, 17
		7, 11, 15	

St Albans Avenue is located in the suburb of Highgate, to the west of Beaufort Street. Many of the residences located within the area were part of the 1890 Chatsworth Estate development, which was a residential development resulting from the Gold Boom. Buildings constructed during this time contribute to the highly intact and visually cohesive area.

KEY CHARACTERISTICS

- The area is a highly intact example of late nineteenth to early twentieth century residential development comprising fine examples of modest, single storey dwellings constructed in the Federation period of architecture;
- The overall form, style, height, setback and selection of materials of the character dwellings contribute to the uniformity of the streetscape, providing a coherent character with a high level of retained original detail including street facing verandahs and decorative gables;
- · Generally consistent lot widths (where semi-detached residences are considered as one);
- A low number of carports or garages to street fronts; and
- · Generally consistent setback of dwellings from the street.

DESIRED DEVELOPMENT OUTCOMES

- Retention and conservation of the Federation style dwellings;
- Retention of the visual dominance of late nineteenth to early twentieth century residential development within the Area.

1. DEVELOPMENT GUIDELINES FOR CONTRIBUTING BUILDINGS

Design Objectives 1.1 Demolition

- **1.1.1** Applications for the full demolition of the façade of dwellings will not be supported.
- 1.1.2 The removal of original character features from a contributing dwelling which, are visible from the street will not be supported. Where original character features have been removed from dwellings, they should be reinstated where possible.

1.2 Building Setbacks

- 1.2.1 Additions to the building, will only be supported where they are located behind the building.
- 1.2.2 Additions to the side of the original dwelling maybe supported where the applicant can demonstrate to the satisfaction of the Council that there are no adverse impacts on the original building façade and the character of the streetscape.

Page | 5 of 31 CM D21/245



Design Objectives

1.2.3 Side setbacks variations may be supported where they are in line with the existing dwelling and is in keeping with the rhythm of the existing streetscape.

1.3 Building Walls

1.3.1 Variations to the building wall height may be supported if the proposed height is a continuation of the existing dwelling, and is in keeping with the rhythm of the existing streetscape.

1.4 Building Height

- **1.4.1** Where an addition proposes an additional storey, it must not exceed 1 storey above the number of storeys of the original dwelling.
- **1.4.2** Any additional storey must be setback sufficiently to be in keeping with the rhythm of the streetscape.

1.5 Car Parking, Garages and Car Ports

- 1.5.1 Carports or garages are not to be located within the front setback area. Hardstand car parking bays may be supported where it can be demonstrated that there are no visual impacts on the streetscape.
- 1.5.2 Car ports and garages may be supported where they are located to the side or rear of a dwelling and are set back a minimum of 500mm behind the main building line. The structure must be open or a minimum of 50% visually permeable.

1.6 Street Walls and Fences

- **1.6.1** Traditional fencing types as illustrated in Figure 1 (Appendix 1) are encouraged. Minor variations to the examples indicated in Figure 1 may be supported.
- **1.6.2** The maximum height of new fences facing the street is to be 1200mm above the adjacent footpath level.
- 1.6.3 The maximum height of any solid portion of a new fence is to be 750mm above the adjacent footpath level. The remaining portion (up to 1200mm total height) is to be a minimum of 50% visually permeable.

1.7 External Features and Decorative Treatments

- 1.7.1 Original and intact unpainted surfaces are not permitted to be rendered or painted.
- 1.7.2 Removal of paint/render from originally unpainted/non-rendered masonry is supported.
- 1.7.3 Loft additions may be supported where the development is contained wholly within the roof space and where no visible change to the dwellings appearance from the street is made.

Page | 6 of 31 CM D21/245



Design Objectives

1.8 Roof Works

1.8.1 New roofing additions must be sympathetic to the existing roof form.

2. DEVELOPMENT GUIDELINES FOR NON-CONTRIBUTING BUILDINGS

Design Objectives

2.1 Demolition

2.1.1 Applications for full demolition of dwellings may be supported.

2.2 Building Setbacks

2.2.1 Setback variations may be supported where they are in line with existing dwellings on the street and is in keeping with the rhythm of the existing streetscape.

2.3 Appearance of Additions & New Dwellings

2.3.1 New dwellings must address the street and be consistent with the bulk and scale of adjacent dwellings.

2.4 Building Height

2.4.1 The height of any new development shall not exceed 2 storeys.

2.5 Street Walls and Fences

- 2.5.1 The maximum height of new fences facing the street is to be 1200mm above the adjacent footpath level.
- 2.5.2 The maximum height of any solid portion of a new fence is to be 750mm above the adjacent footpath level. The remaining portion (up to 1200mm total height) is to be a minimum of 50% visually permeable.
- 2.5.3 The use of contemporary style fences that complement the existing streetscape will be supported.

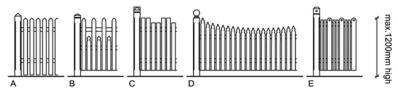
Page | 7 of 31 CM D21/245



3. APPROPRIATE FENCING TYPES FOR CHARACTER RETENTION AREAS

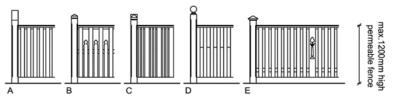
Open Picket Fencing Examples

- Simple pointed picket
- В Alternating picket shape and height
- С Castellated
- D Shaped tops
- Alternating picket width (particular example more typical of California Bungalow)



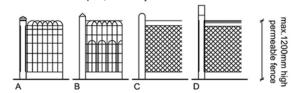
Closed Picket Fencing Examples

- Simple
- Alternating picket shape and height
- Alternating picket width
- ABCDE Closed picket lower, open picket upper.
- Wider picket with decorative cut out (particular example more typical of California Bungalow)

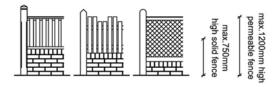


Wire Fencing Examples

A&B Woven wire with timber posts and rails C&D Timber post, rail and cyclone wire



Masonry and Timber Fencing Examples



Page | 8 of 31 CM D21/245



APPENDIX 2: HARLEY STREET HERITAGE AREA GUIDELINES

These guidelines are to be read in conjunction with the City's Policy 7.5.15 – Character Retention Areas and Heritage Areas.



Figure 1: Harley Street Heritage Area

1. PURPOSE

These guidelines have been adopted for the purpose of preserving and enhancing the established neighbourhood character and amenity of Harley Street, while allowing for new development that meets the changing needs of the community.

The guidelines:

- 1. Provide a comprehensive basis for the control of all development within Harley Street including new development and additions/alterations to existing development;
- 2. Replace the deemed to comply requirements and/or provide additional deemed to comply requirements in relation to certain elements of the R-Codes.

2. STATEMENT OF HERITAGE SIGNIFICANCE

Harley Street has moderate aesthetic value through its dominant display of single storey residences constructed in the Federation style of architecture.

Page | 9 of 31 CM D21/245



Harley Street has moderate historic value as an almost complete example of a 19th century streetscape, with the residences that were predominantly built in the late1890s -1910s. It provides a good and rare historic record of the accommodation of people in this period.

Harley Street demonstrates a unified and cohesive physical form in the public realm. The overall form, style, height, setback and selection of materials of the historic dwellings contribute to the uniformity of the streetscapes, providing a coherent character with varied levels of intactness.

Harley Street contains a good representation of the wide variety of building design applied to the inner city residential areas during the Gold Rush period of 1891 to 1919. This includes substantial single residential dwellings with individual architectural detail, modest single residential dwellings, semi-detached and terraced dwellings. All these styles are represented in Harley Street, and although alterations have been undertaken to some of the dwellings, and some new replacement development has occurred in the 1980s, the streetscape is largely consistent with the styles of the Gold Boom period and construction applied during this time.

Overall, Harley Street is a highly intact example of late nineteenth to early twentieth century residential development comprising fine examples of modest single storey dwellings constructed in the Federation period of architecture.

3. RECORD OF PLACES OF HERITAGE SIGNIFICANCE

Property Address	Constructed (circa)	Architectural style ¹	Level of Significance
1A-1C Harley	c.1988	Post-war Conventional Suburban Style	No contribution
2 Harley	c.2017	Contemporary	No contribution
3 Harley	c.1898	Federation Bungalow	Moderate contribution
4 Harley	c.1914	Federation Bungalow	Moderate contribution
6 Harley	c.1900	Federation Queen Anne	Moderate contribution
7, 9, 11 & 13	c.1898	Federation Italianate	Moderate contribution
Harley			
10 Harley	c.1905	Federation Queen Anne	Moderate contribution
14 Harley	c.2017	Contemporary	No contribution
15A & 15B Harley	c.1982	Reproduction of Federation Terrace	No contribution
16 Harley	c.1908	Federation Queen Anne	Moderate contribution
17 Harley	c.1900	Federation Bungalow	Moderate contribution
19 Harley	c.1900	Federation Bungalow	Moderate contribution
20 Harley	c.1898	Federation Bungalow	Moderate contribution
21 Harley	c.1898	Federation Queen Anne	Moderate contribution
22 Harley	c.1899	Federation Bungalow	Moderate contribution
23 Harley	c.1910	Federation Queen Anne	Moderate contribution
24 Harley	c.1898	Federation Bungalow	Moderate contribution
25 Harley	c.1903	Federation Queen Anne	Moderate contribution
27 Harley	c.1905	Federation Bungalow	Moderate contribution
28 Harley	c.1898	Federation Queen Anne	Moderate contribution
30 Harley	c.1988	Post-war Conventional Suburban Style	No contribution
31 Harley	c.1908	Federation Bungalow	Moderate contribution
32 Harley	c.1900	Federation Bungalow	Moderate contribution
33 Harley	c.1920	Federation Bungalow with Inter War	Moderate contribution
		California Bungalow elements	
36 Harley	c.1905	Federation Bungalow	Moderate contribution
38 Harley	c.1905	Federation Bungalow Moderate contribution	
39 Harley	c.1898	Federation Bungalow	Moderate contribution

¹ The architectural style applied to dwellings below are based on those outlined in *Identifying Australian Architecture* by *Apperly, Irving and Reynolds* and the City of Vincent Housing Style Guide.

Page | 10 of 31 CM D21/245



4. HARLEY STREET LOCAL HOUSING OBJECTIVES

- Retention and conservation of the original Federation style dwellings;
- Protection and enhancement of existing streetscape character;
- · Retention of the visual character of late nineteenth to early twentieth century residential development;
- Encourage a high standard of architectural and sustainable design solutions for additions to existing development and new development;
- Additions to existing development and new development is appropriately set back so as to maintain the visual prominence of the single storey streetscape when viewed from Harley Street;
- New development is to respond appropriately to the surrounding street context through:
 - consistent scale and bulk in relation to the original street pattern, maintaining front and side setback patterns;
 - built form that incorporates consistent physical built form elements without the requirement to mimic the style of the original character dwellings;
- The reinstatement and reconstruction of missing design elements to original building facades such a timber verandahs, decorative timber gables and the removal of render from original brickwork; and site features such as landscaping and front fences;
- Maintain the absence of and promote the removal of visually intrusive car storage structures and spaces and vehicular crossovers to the primary streetscape; and
- Maintain an open atmosphere of street frontage by ensuring front boundary fences are low and/or visually permeable.

5. DEVELOPMENT GUIDELINES FOR ALL DEVELOPMENT

Local Housing Objectives Pursuant to clause 7.3.1 (b) of the R-Codes, the following Local Housing Objectives augment or add to the listed sections of the R-Codes. For all development that is not subject to the R-Codes, the following apply as Design Principles.			Deemed to Comply Pursuant to clause 7.3.1 (a) of the R-Codes, the following provisions replace the Deemed to Comply requirements in the listed sections of the R-Codes. For all development that is not subject to the R-Codes, the following apply as Deemed-to- Comply provisions.		
		Street	Setbacks	i	
Augment 5.1.2 P2.1	.2 6.1.3 P3 from the streetscape by being		Replace 5.1.2 C2.1	Replace 6.1.3 C3.1	Ground floor street setbacks to be an average of the two directly adjoining properties on either side of the proposed development. First floor development shall not be located within 10 meters of the
New 5.1.2 P2.3	New 6.1.3 P3.1	First floor development is to be adequately setback to maintain the predominant single storey appearance of the streetscape.			primary street boundary; or First floor development shall not be visible from Harley Street when measured in accordance with 'Figure 2 – Line of Sight'.

Page | 11 of 31 CM D21/245



Local Housing Objectives Pursuant to clause 7.3.1 (b) of the R-Codes, the following Local Housing Objectives augment or add to the listed sections of the R-Codes. For all development that is not subject to the R-Codes, the following apply as Design Principles.			Deemed to Comply Pursuant to clause 7.3.1 (a) of the R-Codes, the following provisions replace the Deemed to Comply requirements in the listed sections of the R-Codes. For all development that is not subject to the R-Codes, the following apply as Deemed-to-Comply provisions.			
		Lot Bound	ary Setba	acks		
Augment 5.1.3 P3.1	Augment 6.1.4 P4.1	Reduce impacts of building bulk on adjoining properties by maintaining a setback similar to any adjoining properties or the predominant development context while also complying with relevant overshadowing and visual privacy requirements.				
		Buildir	ng Height			
Augment 5.1.6 P6	Augment 6.1.2 P2	Building height that creates no adverse impact on the amenity of adjoining properties or the streetscape by maintaining similar features of adjoining properties or the streetscape in terms of scale and proportions. The plate height of new dwellings, particularly the portions in view from the street, should approximate the street's typical wall plate height to avoid an under scaled squat appearance. Note: The plate heights on Harley Street are typically around 40 courses, usually starting above limestone footings equal to the internal floor level.	New 5.1.6 C6.1	New 6.1.2 C2	wholly within the where no visible to the dwelling from the street. The addition of	Max allowable Heights for Two Storey Dwellings 7 metres 8 meters 10 metres vill be contained e roof space and e change is made s appearance front facing and gables to lofts to be storey for the

Page | 12 of 31 CM D21/245



Local Housing Objectives Pursuant to clause 7.3.1 (b) of the R-Codes, the following Local Housing Objectives augment or add to the listed sections of the R-Codes. For all development that is not subject to the R-Codes, the following apply as Design Principles.			Deemed to Comply Pursuant to clause 7.3.1 (a) of the R-Codes, the following provisions replace the Deemed to Comply requirements in the listed sections of the R-Codes. For all development that is not subject to the R-Codes, the following apply as Deemed-to-Comply provisions.		
		Vehicul	ar Acces	s	
Augment 5.3.5 P5.1	Augment 6.3.5 P5	No crossovers to Harley Street unless the property has no other vehicular access opportunities.			
		Setback of Gara	ages and	Carports	
Augment 5.2.1	Augment 6.3.4	Maintain the absence of visually intrusive car storage facilities within the streetscape.	Replace 5.2.1 C1.1, C1.2 and C1.5		Carports, garages or hardstand car bays are to be located at the rear of the property where ROW access is available.
		Street S	urveilland	ce	1
Augment 5.2.3 P3	Augment 6.2.1 P1.1	Buildings to be designed to encourage active use and actual surveillance of the front yard by including verandahs, porches or Outdoor Living Areas and by including	Replace 5.2.3 C3.1	Replace 6.2.1 C1.1	Ensure a front verandah is incorporated into the façade of new dwellings (at a minimum of 50% of the width of the front facade) with a useable minimum depth of 1.8 metres.
		habitable rooms at the front of the dwelling.	Replace 5.2.3 C3.2	Replace 6.2.1 C1.2	Incorporate habitable rooms to the front of the development with generous openings to provide street engagement and passive surveillance to the street.
		Street Wall	lls and Fences		
Augment 5.2.4 P4	Augment 6.2.2 P2	Ensure front boundary fences enhance the streetscape by being designed in the predominant style of the street and are low enough to retain views to dwellings and front gardens.	Replace 5.2.4 C4	Replace 6.2.2 C2	a) The maximum height of new fences facing the street is to be 1.2 metres above the adjacent footpath level; b) The maximum height of any solid portion of a new fence is to be 500mm above the adjacent footpath level. The remaining portion is to be a minimum of 40% visually permeable; c) The maximum height of fence piers with decorative capping to be 1.8 metres above the adjacent footpath level; and d) Maximum width of piers to be 470mm; or e) The maximum height of new
					fences facing the street is to be 1.8 metres above the adjacent footpath level;

Page | 13 of 31 CM D21/245



Local Housing Objectives Pursuant to clause 7.3.1 (b) of the R-Codes, the following Local Housing Objectives augment or add to the listed sections of the R-Codes. For all development that is not subject to the R-Codes, the following apply as Design Principles.			Deemed to Comply Pursuant to clause 7.3.1 (a) of the R-Codes, the following provisions replace the Deemed to Comply requirements in the listed sections of the R-Codes. For all development that is not subject to the R-Codes, the following apply as Deemed-to-Comply provisions.		
					f) The maximum height of any solid portion of a new fence is to be 750mm above the adjacent footpath level. The remaining portion is to be a minimum of 80% visually permeable; and g) The maximum height of fence piers with decorative capping to be 2.0 metres above the adjacent footpath level; or h) Fencing types as illustrated in the diagrams below are permitted. Variations to the examples indicated below may be supported where it can be demonstrated that they are compatible with the existing fence styles in the
		General Bu	ilding Design		
New 5.4.6 P6.1	New 6.2.4 P4.3	The roof of a building is to be designed so that it is similar to the existing streetscape character.	New 5.4.6 C6.1	Pursuant to 6.2.4 C4	Roof pitch of ground and upper storeys of between 30 and 40 degrees, with 35 to 45 degree pitches to gables where it can be viewed from the street.
New 5.4.6 P6.2	New 6.2.4 P4.4	New buildings must respond to the prevailing surrounding character and ensure unsympathetic contrasts in scale, mass and materials are avoided.	New 5.4.6 C6.2	Pursuant to 6.2.4 C4	New dwellings' floor levels match, or mediate between, properties on both sides of the proposed dwelling. Floor levels of the original dwellings in Harley Street are raised approximately 300 -500mm above footpath level, which assists to define the verandah area and provide additional privacy as views into front rooms are obscured.
New 5.4.6 P6.3	New 6.2.4 P4.5	Each street facing window should have a style that suits the predominant character of the street and the architectural style of the proposed dwelling.	New 5.4.6 C6.3	Pursuant to 6.2.4 C4	Street facing windows have a height of at least 1.6 times their width.
New 5.4.6 P6.4	New 6.2.4 P4.6	Additions visible from the street should be compatible with and respectful of the existing dwelling and the predominant character of the existing dwellings within the street.	New 5.4.6 C6.4	Pursuant to 6.2.4 C4	Additions to existing buildings will only be supported where they are located behind the original facade and set back so that the existing front building and roof form remains the dominant feature to the street.

Page | 14 of 31 CM D21/245



Local Housing Objectives

Pursuant to clause 7.3.1 (b) of the R-Codes, the following
Local Housing Objectives augment or add to the listed
sections of the R-Codes. For all development that is not
subject to the R-Codes, the following apply as Design
Principles.

Demolition

Applications for development approval should
maintain the front façade of a contributing dwelling.

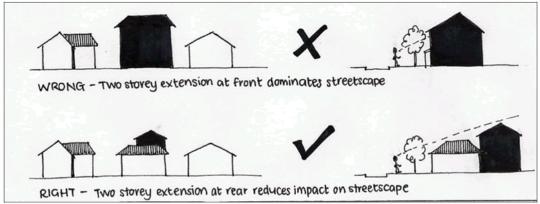


Figure 2 - Line of Sight

Page | 15 of 31 CM D21/245



6. RECOMMENDED FENCING STYLES FOR HARLEY STREET













Page | 16 of 31 CM D21/245



APPENDIX 3: CARR STREET GUIDELINES

These guidelines are to be read in conjunction with the City's Policy 7.5.15 – Character Retention Areas and Heritage Areas.



Figure 1 - Carr Street Character Retention Area

1. PURPOSE

These guidelines have been adopted for the purpose of preserving and enhancing the established neighbourhood character and amenity of Carr Street, while allowing for new development that meets the changing needs of the community.

The guidelines:

- Provide a basis for the control of all development within Carr Street including new dwellings and additions/alterations to existing buildings;
- 2. Replace the deemed to comply requirements and/or provide additional deemed to comply requirements in relation to certain elements of the R-Codes.

2. CARR STREET LOCAL HOUSING OBJECTIVES

- Retention and conservation the original Federation and Interwar Bungalow style dwellings;
- · Protection and enhancement of existing streetscape character;
- Retention of the visual character of late nineteenth to early twentieth century residential development;
- Encourage a high standard of architectural and sustainable design solutions for additions to existing buildings and the development of new buildings;
- Additions to existing buildings and new dwellings are appropriately setback so as to maintain the visual prominence of the single storey streetscape when viewed from Carr Street;
- New development is to respond appropriately to the surrounding street context through:
 - consistent scale and bulk in relation to the original street pattern, maintaining front and side setback patterns;

Page | 17 of 31 CM D21/245



- built form that incorporates consistent physical built form elements without the requirement to mimic the style of the original character dwellings;
- The reinstatement and reconstruction of missing design elements to original building facades such a timber verandah, decorative timber gables and the removal of paint and render from original brickwork;
- Maintain the absence of visually intrusive car storage structures and spaces and vehicular crossovers to the primary streetscape; and
- Maintain an open street frontage by ensuring front boundary fences are low and/or visually permeable.

3. DEVELOPMENT GUIDELINES FOR ALL BUILDINGS

Housing Ob the R-Codes	Local Housing Objectives lause 7.3.1 (b) of the R-Codes, the following Local gectives augment or add to the listed sections of a. For all development that is not subject to the R- s, the following apply as Design Principles. Street Augment 6.1.3 P3 Dwellings should not detract from the streetscape by being set back too close or too far from the front boundary when compared with adjacent properties or the predominant streetscape character. New 6.1.3 P3.1 First floor development is to be adequately setback to maintain the predominant single storey appearance of the streetscape.	provisions replace listed sections of	ause 7.3.1 (a) one of the Deemed fithe R-Codes.	or the R-Codes, the following to Comply requirements in the For all development that is not collowing apply as Deemed-to-covisions. Ground floor street setbacks to be an average of the two directly adjoining properties on either side of the proposed development. First floor development shall not be located within 4 meters of the ground floor primary street setback; or First floor development shall not be visible from Carr Street when measured in accordance	
		Lot Bounda	ary Setbacks		with 'Figure 2 – Line of Sight'.
Augment 5.1.3 P3.1	Augment 6.1.4 P4.1	Reduce impacts of building bulk on adjoining properties by maintaining a setback similar to any adjoining properties or the predominant development context while also complying with relevant overshadowing and visual privacy requirements.			

Page | 18 of 31 CM D21/245



Local Housing Objectives Pursuant to clause 7.3.1 (b) of the R-Codes, the following Local Housing Objectives augment or add to the listed sections of the R-Codes. For all development that is not subject to the R- Codes, the following apply as Design Principles.			Deemed to Comply Pursuant to clause 7.3.1 (a) of the R-Codes, the following provisions replace the Deemed to Comply requirements in the listed sections of the R-Codes. For all development that is not subject to the R-Codes, the following apply as Deemed-to-Comply provisions.					
Building Height								
Augment 5.1.6 P6	Augment 6.1.2 P2	Building height that creates no adverse impact on the amenity of adjoining properties or the streetscape by maintaining similar features of adjoining properties or the streetscape in terms of scale and proportions. The plate height of new dwellings, particularly the portions in view from the street, should approximate the street's typical wall plate height to avoid an under scaled squat appearance.	Replace 5.1.6 C6	Replace 6.1.2 C2	Minimum building height fronting primary street: 3m Maximum building height: Element Max allowable Heights for Two Storey Dwellings Top of external wall (roof above) Top of external wall (concealed roof) Top of pitched roof 10 metres			
New 5.1.6 P6.1		Windows and gables are consistent with the existing dwellings in the street.	New 5.1.6 C6.1	New 6.1.2 C2.1	Loft additions where the development is contained wholly within the roof space and where there is no visib change to the dwellings appearance from the stree	le		
		Setback of Gara	ges and C	arports				
Augment 5.2.1 P5.1	Augment 6.3.4	Maintaining an absence of car parking facilities within the streetscape.	Replace 5.2.1 C1.1, C1.2 and C1.5		Carports, garages or hardstand car bays are to located at the rear of the property where ROW acce available. Carports setback 500mm behind the front setback lir where access is from the Primary Street.	ss is		
		Street Su	ırveillance					
Augment 5.2.3 P3	Augment 6.2.1 P1.1	Buildings to be designed to encourage active use and actual surveillance of the front yard by including verandahs, porches or Outdoor Living Areas and by including habitable rooms at the front of the dwelling.	Replace 5.2.3 C3.1	Replace 6.2.1 C1.1	A front verandah is incorporated into the façad new dwellings (at a minimu 50% of the width of the froi façade) with a useable minimum depth of 1.8 metr	ım nt		

Page | 19 of 31 CM D21/245



Local Housing Objectives Pursuant to clause 7.3.1 (b) of the R-Codes, the following Local Housing Objectives augment or add to the listed sections of the R-Codes. For all development that is not subject to the R- Codes, the following apply as Design Principles.			Deemed to Comply Pursuant to clause 7.3.1 (a) of the R-Codes, the following provisions replace the Deemed to Comply requirements in the listed sections of the R-Codes. For all development that is not subject to the R-Codes, the following apply as Deemed-to-Comply provisions.				
Street Walls and Fences							
Augment 5.2.4 P4	Augment 6.2.2 P2	Ensure front boundary fences enhance the streetscape by being designed in the predominant style of the street and are low enough to retain views to dwellings and front gardens.	Replace 5.2.4 C4	Replace 6.2.2 C2	a) The maximum height of new fences facing the street is to be 1.8 metres above natural ground level; b) The maximum height of any solid portion of a new fence is to be 750mm above natural ground level. The remaining portion is to be a minimum of 80% visually permeable; and c) The maximum height of fence piers with decorative capping to be 2.0 metres above natural ground level.		
		General Bui	Iding Desi	gn			
New 5.4.6 P6.1	New 6.2.4 P4.3	The roof of a building is to be designed so that it is similar to the existing streetscape character.	New 5.4.6 C6.1	Pursuant to 6.2.4 C4	Roof pitch of ground and upper storeys of between 30 and 40 degrees, with 35 - 45 degree pitches to gables where it can be viewed from the street.		
New 5.4.6 P6.2	New 6.2.4 P4.4	New buildings must respond to the prevailing surrounding character and ensure unsympathetic contrasts in scale mass and materials are avoided.	New 5.4.6 C6.2	Pursuant to 6.2.4 C4	New dwellings' floor levels match, or mediate between, properties on both sides of the proposed dwelling. Note: Floor levels of the original dwellings in Carr Street are raised approximately 300 - 500mm above footpath level, which assists to define the verandah area and provide additional privacy as views into front rooms are obscured.		
New 5.4.6 P6.3	New 6.2.4 P4.5	Each street facing window should have a style that suits the predominant character of the street and the architectural style of the proposed dwelling.	New 5.4.6 C6.3	Pursuant to 6.2.4 C4	Street facing windows have a height of at least 1.6 times their width.		
New 5.4.6 P6.4	New 6.2.4 P4.6	Additions visible from the street should be compatible with and respectful of the existing dwelling and the predominant character of the original dwellings within the street.	New 5.4.6 C6.4	Pursuant to 6.2.4 C4	Additions to existing buildings will only be supported where they are located behind the original façade and set back so that the original building and roof form remains the dominant feature to the street.		

Page | 20 of 31 CM D21/245



Local Housing Objectives Pursuant to clause 7.3.1 (b) of the R-Codes, the following Local Housing Objectives augment or add to the listed sections of the R-Codes. For all development that is not subject to the R-Codes, the following apply as Design Principles. Demolition Application for development approval should maintain the front façade of the original dwelling. Demolition Demolition Demolition Application for development approval should maintain the front façade of the original dwelling.

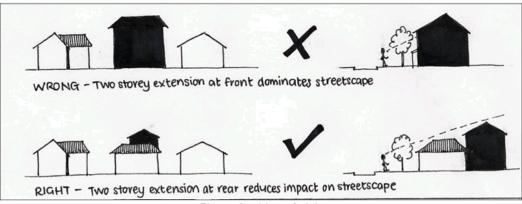


Figure 2 - Line of sight

Page | 21 of 31 CM D21/245

² Schedule 2, Part 7, Clause 61(1)(e) in the *Planning and Development (Local Planning Schemes) Regulations 2015* does not require a development application for the demolition of a single house, ancillary dwelling, outbuilding, external fixture, boundary wall or fence, patio, pergola, veranda, garage, carport or swimming pool where the structure is not affected by heritage legislation. C7.4 has been included as the requirement in the Regulations may be removed and the provision could then be implemented.



APPENDIX 4: JANET STREET HERITAGE AREA GUIDELINES

These guidelines are to be read in conjunction with the City's Policy 7.5.15 – Character Retention Areas and Heritage Areas.



Figure 1 – Janet Street Heritage Area

1. PURPOSE

These guidelines have been adopted for the purpose of preserving and enhancing the established neighbourhood character and amenity of Janet Street, while allowing for new development that meets the changing needs of the community.

The guidelines:

- 1. Provide a basis for the control of all development within the Janet Street Character Retention Area including new buildings and additions/alterations to existing buildings;
- 2. Replace the deemed to comply requirements and/or provide additional deemed to comply requirements in relation to certain elements of the R-Codes.

2. STATEMENT OF HERITAGE SIGNIFICANCE

Janet Street has moderate aesthetic value through its dominant display of single storey residences constructed in the Federation and Interwar style of architecture.

Janet Street has moderate historic value as an almost intact and cohesive example of a 20th century streetscape, with the residences that were predominantly built in the 1920's. It provides a good and rare historic record of the accommodation of people in this period.

Janet Street demonstrates a cohesive physical form in the public realm. The overall form, style, height, setback and selection of materials of the historic dwellings contribute to the uniformity of the streetscapes, providing a coherent character with varied levels of intactness.

Page | 22 of 31 CM D21/245



3. RECORD OF PLACES

Property Address	Constructed (circa)	Architectural style	Level of Significance
1 Janet St	c1922	Interwar bungalow	Moderate Contribution
2 Janet St	c1924	Federation bungalow	Moderate Contribution
3 Janet St	c1922	Interwar bungalow	Moderate Contribution
4 Janet St	c1923	Federation bungalow	Moderate Contribution
5 Janet St	c1922	Interwar bungalow	Moderate Contribution
6 Janet St	c1923	Federation bungalow	Moderate Contribution
7 Janet St	c1922	Interwar bungalow	Moderate Contribution
8 Janet St	c1923	Interwar bungalow	Moderate Contribution
9 Janet St	c1921	Interwar bungalow Moderate Contributi	
10 Janet St	c1923	Federation bungalow Moderate Contribution	
11 Janet St	c1921	Interwar bungalow Moderate Contribution	
12 Janet St	c2009	Contemporary dwelling	No Contribution
13 Janet St	c1921	Interwar bungalow Moderate Contributi	
14 Janey St	c1923	Federation bungalow	Moderate Contribution
15 Janet St	c1923	Interwar bungalow Moderate Contribution	

4. JANET STREET LOCAL HOUSING OBJECTIVES

- · Retention and conservation of the original Federation style dwellings;
- · Protection and enhancement of the existing streetscape character;
- Retention of the visual character of late nineteenth to early twentieth century residential development;
- Encouragement of a high standard of architectural and sustainable design solutions for additions to
 existing buildings and the development of new buildings;
- Ensuring additions to existing buildings and new dwellings are appropriately setback so as to maintain the visual prominence of the single storey streetscape when viewed from Janet Street;
- New development is appropriate in scale and bulk in relation to the original street pattern, maintaining front and side setback patterns;
- The reinstatement and reconstruction of missing design elements to original building facades such a timber verandah, decorative timber gables and the removal of render from original brickwork; and site features such as landscaping and front fences;
- Maintain the absence of and promote the removal of visually intrusive car storage structures and spaces, and vehicular crossovers to the primary streetscape; and
- Maintain an open atmosphere of street frontage by ensuring front boundary fences are low and/or visually permeable.

5. DEVELOPMENT GUIDELINES FOR ALL BUILDINGS

Pursuant to Local Hou sections of	clause 7.3.1 (sing Objective the R-Codes. the R-Codes,	sing Objectives b) of the R-Codes, the following is augment or add to the listed For all development that is not the following apply as Design inciples.	replace the l	clause 7.3.1 (Deemed to Co s. For all devel	emed to Comply a) of the R-Codes, the following provisions imply requirements in the listed sections of lopment that is not subject to the R-Codes, y as Deemed-to-Comply provisions.
		Stre	et Setbac	ks	
Augment	Augment	Dwellings should not	Replace	Replace	Ground floor street setbacks to be
5.1.2	6.1.3 P3	detract from the	5.1.2	6.1.3	an average of the two directly
P2.1		streetscape by being set	C2.1	C3.1	adjoining properties on either side
		back too close or too far			of the proposed development.
		from the front boundary			
		when compared with			First floor development shall not be
		adjacent properties or the			located within 4 meters of the
		predominant streetscape			ground floor primary street
		character.			setback; or

Page | 23 of 31 CM D21/245



Pursuant to Local Hou sections of	clause 7.3.1 (I sing Objective the R-Codes. the R-Codes,	sing Objectives b) of the R-Codes, the following es augment or add to the listed For all development that is not the following apply as Design inciples.	replace the l	clause 7.3.1 (a Deemed to Co s. For all devel	mply requirements	he following provision in the listed sections of subject to the R-Codes
New 5.1.2 P2.3	New 6.1.3 P3.1	First floor development is to be adequately setback to maintain the predominant single storey appearance of the streetscape.			First floor devel visible from Jar measured in ac 'Figure 2 – Line	cordance with
		Lot Bou	ındary Set	backs		
Augment 5.1.3 P3.1	Augment 6.1.4 P4.1	Reduce impacts of building bulk on adjoining properties by maintaining a setback similar to any adjoining properties or the predominant development context while also complying with relevant overshadowing and visual privacy requirements.				
	l		lding Heig	ht		
Augment 5.1.6 P6.1	Augment 6.1.2 P2	Building height that creates no adverse impact on the amenity of adjoining properties or the streetscape by maintaining similar features of adjoining properties or the streetscape in terms of scale and proportions. The plate height of new dwellings, particularly the portions in view from the street, should approximate the street's typical wall plate height to avoid an under scaled squat appearance.	Replace 5.1.6 C6	Replace 6.1.2 C2	Top of external wall (roof above) Top of external wall (rooncealed roof) Top of pitched roof	Max allowable Heights for Two Storey Dwellings 7 metres 8 metres
New 5.1.6 P6.1		Windows and gables are consistent with the existing dwellings in the street.	New C6.1	New 6.1.2 C2.1	within the roof s there is no visib	where the contained wholly space and where ole change to the arance from the
		Setback of G		d Carports		
Augment 5.2.1 P5.1		Maintaining an absence of car parking facilities within the streetscape.	Replace 5.2.1 C1.1, C1.2 and C1.5		bays are to be	ges or hardstand ca located at the rear where ROW acces

Page | 24 of 31 CM D21/245



Local Housing Objectives Pursuant to clause 7.3.1 (b) of the R-Codes, the following Local Housing Objectives augment or add to the listed sections of the R-Codes. For all development that is not subject to the R-Codes, the following apply as Design Principles.		Deemed to Comply Pursuant to clause 7.3.1 (a) of the R-Codes, the following provision replace the Deemed to Comply requirements in the listed sections of the R-Codes. For all development that is not subject to the R-Codes the following apply as Deemed-to-Comply provisions.			
					Carports setback 500mm behind the front setback line where access is from the Primary Street.
		Stree	t Surveilla	nce	
Augment 5.2.3 P3	Augment 6.2.1 P1.1	Buildings to be designed to encourage active use and actual surveillance of the front yard by including verandahs, porches or Outdoor Living Areas and by including habitable rooms at the front of the dwelling.	Replace 5.2.3 C3.1	Replace 6.2.1 C1.1	A front verandah is incorporated into the façade of new dwellings (at a minimum 50% of the width of the front façade) with a useable minimum depth of 1.8 metres.
	<u>'</u>		Valls and F	ences	
Augment 5.2.4 P4	Augment 6.2.2 P2	Ensure front boundary fences enhance the streetscape by being designed in the predominant style of the street and are low enough to retain views to dwellings and front gardens.	Replace 5.2.4 C4	Replace 6.2.2 C2	a) The maximum height of new fences facing the street is to be 1.2 metres above the adjacent footpath level; b) The maximum height of any solid portion of a new fence is to be 500mm above the adjacent footpath level. The remaining portion is to be a minimum of 40% visually permeable; c) The maximum height of fence piers with decorative capping to be 1.8 metres above the adjacent footpath level; and d) Maximum width of piers to be 470mm or e) The maximum height of new fences facing the street is to be 1.8 metres above the adjacent footpath level; f) The maximum height of any solid portion of a new fence is to be 750mm above the adjacent footpath level. The remaining portion is to be a minimum of 80% visually permeable; and g) The maximum height of fence piers with decorative capping to be 2.0 metres above the adjacent footpath level.

Page | 25 of 31 CM D21/245



	Local Ho	using Objectives		Doc	amed to Comply
Local Ho sections o	o clause 7.3. using Objecti of the R-Code o the R-Code	using Objectives 1 (b) of the R-Codes, the following ves augment or add to the listed ss. For all development that is not s, the following apply as Design Principles.	replace the the R-Code:	clause 7.3.1 (Deemed to Co s. For all devel	emed to Comply a) of the R-Codes, the following provisions mply requirements in the listed sections of lopment that is not subject to the R-Codes, y as Deemed-to-Comply provisions.
		General	Building [Design	
New 5.4.6 P6.1	New 6.2.4 P4.3	The roof of a building is to be designed so that it is similar to the existing streetscape character.	New 5.4.6 C6.1	Pursuant to 6.2.4 C4	Roof pitch between 30 and 40 degrees, with 35 - 45 degree pitches to gables where it can be viewed from the street.
New 5.4.6 P6.2	New 6.2.4 P4.4	New buildings must respond to the prevailing surrounding character and ensure unsympathetic contrasts in scale mass and materials are avoided.	New 5.4.6 C6.2	Pursuant to 6.2.4 C4	New dwellings' floor levels match, or mediate between, properties on both sides of the proposed dwelling. Note: Floor levels of the original dwellings in Janet Street are raised approximately 300mm above footpath level, which assists to define the verandah area and provide additional privacy as views into front rooms are obscured.
New 5.4.6 P6.3	New 6.2.4 P4.5	Each street facing window should have a style that suits the predominant character of the street and the architectural style of the proposed dwelling.	New 5.4.6 C6.3	Pursuant to 6.2.4 C4	Street facing windows have a height of at least 1.6 times their width.
New 5.4.6 P6.4	New 6.2.4 P4.6	Additions visible from the street should be compatible with and respectful of the existing dwelling and the predominant character of the original dwellings within the street.	New 5.4.6 C6.4	Pursuant to 6.2.4 C4	Additions to existing buildings will only be supported where they are located behind the original façade and set back so that the original building and roof form remains the dominant feature to the street.
		D	emolition		
		velopment approval should ade of a contributing dwelling.			elopment approval that retain the onsidered acceptable.

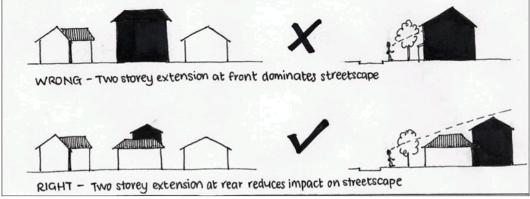


Figure 2 - Line of sight

Page | 26 of 31 CM D21/245



APPENDIX 5 - THE BOULEVARDE AND MATLOCK STREET CHARACTER RETENTION GUIDELINES

These guidelines are to be applied to all development within the following areas:

	Guideline Area
1.	The Boulevarde – between Scarborough Beach Road and Anzac Road
2.	Matlock Street – between Anzac Road and Britannia Road

Table 1: Properties included in The Boulevarde and Matlock Street Character Retention Area

Application of the Guidelines

The Guidelines apply to development:

- 1. Where the dwelling is fronting the primary street within the guideline area; and
- 2. Is within the area that is visible from the primary street.

These guidelines are to be read in conjunction with the City's Policy 7.5.15 – Character Retention Areas and Heritage Areas, the City's Local Planning Scheme No. 2, the Residential Design Codes and Policy 7.1.1 – Built Form.

Statement of Character

The Guideline Area's prevailing character is summarised as follows:

- Significantly intact examples of early twentieth century residential development comprising modest, single storey dwellings constructed during the Interwar period;
- Development comprising predominately original dwelling form and style with consistent height and selection of materials;
- A high level of retained traditional details including street facing verandas, traditional pitched roof form, chimneys, vertical window articulation and traditional building materials;
- Front setbacks that are generally consistent, reinforcing the building edge and maintaining a consistent pattern of development, allowing view lines along the fronts of dwellings;
- Front gardens are generally low and open and would traditionally have been planted with shrubs and roses, with flowerbeds or low ground cover;
- Front fences are low and or visually permeable, generally with an absence of solid, obtrusive front fences; and
- New development is generally sympathetic to the form, bulk and scale of the original dwellings.

Development Objectives:

- · Retention and conservation of original dwellings;
- · Protection and enhancement of the original streetscape character;
- Retention of the visual character of the early twentieth century Interwar styles of architecture;
- Encourage a high standard of architectural and sustainable design solutions for new development and additions to existing development;
- New development that is visible from the street responds appropriately and complements and complements the surrounding streetscape through:
 - consistent scale and bulk in relation to the original street pattern, maintaining front and side setback patterns; and
 - built form that incorporates consistent physical built form elements of the prevailing character without the requirement to mimic the style of the original character dwellings.

Page | 27 of 31 CM D21/245



- Development to the rear of a dwelling where not visible from the street may be contemporary in style, respecting the scale and bulk of the prevailing character;
- Maintain the absence of and promote the removal of visually intrusive car parking structures and vehicular crossovers to the primary streetscape; and
- Maintain an open atmosphere of street frontage by ensuring front boundary fences are low and/or visually permeable.

Local Housing Objectives	Deemed to Comply
Pursuant to Clause 7.3.1(b) of the Residential Design	Pursuant to Clause 7.3.1(a) of the Residential Design
Codes, the following Local Housing Objectives augment	Codes, the following provisions replace the Deemed to
the Design Principles of the Residential Design Codes as	Comply requirements of the Residential Design Codes
specified.	as specified.
1. Street Setbacks	·
Augments Clause 5.1.2 P2.1 and P2.2	Replaces Clause 5.1.2 C2.1 i and ii and Clause 6.1.3
01.1	C1.1
The setbacks of dwellings should reflect the predominant	Ground floor primary street setbacks to be an average
streetscape pattern and be consistent with adjacent	of the two directly adjoining properties on either side of
properties.	the proposed development.
01.2	C1.2
First floor development is to be adequately setback to	Two storey development is to be setback a minimum of
maintain the predominant single storey appearance of	4m behind the predominant ground floor building line.
the streetscape.	
2. Lot Boundary Setbacks	T
Augments Clause 5.1.3 P3.1	
O2.1	
Reduce impacts of building bulk on adjoining properties	
by maintaining a setback similar to any adjoining	
properties or the predominant development context while	
also complying with relevant overshadowing and visual	
privacy requirements. 3. Building Height	
Augments Clause 5.1.6 P6	Replaces Clause 5.1.6 C6
O3.1	C3.1
Building height that creates no adverse impact on the	Dwellings shall be a maximum of two storeys and
amenity of adjoining properties or the streetscape by	comply with the following heights:
upholding similar features in terms of the prevailing bulk,	comply with the following heights.
scale and proportions of the existing streetscape.	Top of external wall: 7 metres
scale and proportions of the existing streetscape.	Top of external wall. 7 metres Top of pitched roof: 10 metres
03.2	• Top of pitched roof. To fileties
The wall height of new dwellings, particularly the portions	C3.2
in view from the street, should approximate the street's	Loft additions must be contained wholly within the roof
typical wall height to avoid an under scaled squat	space and shall not result in a visible change to the
appearance.	dwelling's appearance from the street.
	awaiing a appearance nom the street.
4. Garages and Carports	
Augments Clause 5.2.1 P1	Replaces Clause 5.2.1 C1.1, C1.2 and C1.5
O4.1	C4.1
Carports and garages should be located so as to	Carports, garages or hardstand car parking bays are to
maintain the absence of car parking facilities within the	be located at the rear of the property where right of
streetscape.	way access is available.
	may access to available.
·	
O4.2	C4.2
·	
O4.2 Car parking facilities located within front setback areas should ensure that the predominant character elements	C4.2
O4.2 Car parking facilities located within front setback areas	C4.2 Garages shall be setback a minimum of 500mm behind
O4.2 Car parking facilities located within front setback areas should ensure that the predominant character elements	C4.2 Garages shall be setback a minimum of 500mm behind the front building line where access is from the primary

Page | 28 of 31 CM D21/245



Car parking facilities that do not unduly impact the presentation of the dwelling to the streetscape.	Carports may be considered in front setback areas but only where no alternative location exists and a minimum setback of 1.5m from the primary street is maintained. Such carports shall not be fitted with any style of roller or tilt up panel door.
	C4.4 Where carports are considered appropriate in front setback areas, carports shall be open in style and allow an unobstructed view of the dwelling from the street.
	C4.5 Garages and carports must respect the existing dwellings' predominant colour, scale and materials and must be complementary and subservient to the dwelling.
	C4.6 Carports and garages shall have a maximum wall height of 2.7m.
	C4.7 Carports located within front setback areas shall have a maximum width of 5.5 metres (internal) or one-third the frontage of the lot, whichever is the lesser.
5. Street Surveillance	
Augments Clause 5.2.3 P3	Replaces Clause 5.2.3 C3.2
O5.1 Buildings to be designed to encourage active use and actual surveillance of the front yard by including verandahs, porches or outdoor living areas and by	C5.1 There must be at least one habitable room incorporated into the front elevation of the dwelling.
including habitable rooms at the front of the dwelling.	C5.2 Each habitable room facing the primary street must have at least one major opening with clear glazing and a clear view of the street and approach to the dwelling.
6. Street Walls and Fences	
Augments Clause 5.2.4 P4	Replaces Clause 5.2.4 C4
O6.1 New fences within the front setback area shall enhance the streetscape by being consistent in materials, style and colour of the original fences within the street.	C6.1 The maximum height of new fences within the front setback area is to be 1.2m above the adjacent footpath level;
O6.2 Front fences that are low and visually permeable in order to retain views to dwellings and front gardens.	C6.2 The maximum height of any solid portion of a new fence is to be 500mm above the adjacent footpath level. The remaining portion is to be a minimum 40% visually permeable;
	C6.3 The maximum height of fence piers with decorative capping is to be 1.8m above the adjacent footpath level; and
	C6.4 The maximum width of piers is to be 470mm.
	C6.5
	-

Page | 29 of 31 CM D21/245



The material(s) proposed include one or more of the following selected to reflect the predominate materials of fences within the Guideline Area:

- i. Timber pickets; or
- ii. Brick; or
- iii. Rendered masonry.

OR

C6.6

The maximum height of new fences within the front setback area is to be 1.8 metres above the adjacent footpath level;

C6.7

The maximum height of any solid portion of a new fence is to be 750mm above the adjacent footpath level. The remaining portion is to be a minimum of 80% visually permeable;

C6.8

The maximum height of fence piers with decorative capping is to be 2m above the adjacent footpath level; and

C6 9

The maximum width of piers is to be 470mm.

C6.10

The material(s) proposed include one or more of the following selected to reflect the predominate materials of fences within the Guideline Area:

- i. Timber pickets; or
- ii. Brick; or
- iii. Rendered masonry.

7. General Building Design

New Local Housing Objectives as per Clause 7.3.1(b) of the Residential Design Codes

07.1

New development is sympathetic to and complements the prevailing character, avoiding unsympathetic scale, mass and materials.

07.2

Additions visible from the street shall be compatible with and respectful of the existing dwelling and the predominant character of the existing streetscape.

07.3

Each street facing window should have a style that suits the predominant character of the street and the architectural style of the proposed dwelling.

07.4

The materials of any new dwellings as viewed from the street shall be consistent with the prevailing character.

07.5

The floor levels of new dwellings shall match or average the floor levels of dwellings on either side of the proposed dwelling.

07.6

The roof pitch for new carports and additions visible from the street is to be consistent and respectful of the existing dwelling's roof pitch and, for new buildings, consistent and respectful of the prevailing character.

Page | 30 of 31 CM D21/245



07.7

Windows to the front façade of an upper storey addition shall reflect the shape and configuration of the original dwellings' windows when viewed from the primary street.

8. Landscaping

New Local Housing Objectives as per Clause 7.3.1(b) of the Residential Design Codes

O8 1

Existing trees on a site, especially mature trees, to be preserved wherever possible.

08.2

The front setback area should be developed as a predominantly soft landscaped garden. The planting of low shrubbery and traditional open garden styles is encouraged.

OFFICE USE ONLY		
Responsible Officer Manager Policy & Place		
Initial Council Adoption	22/09/2015	
Previous Title Local Planning Policy 7.5.15 – Character Retention Areas and Heritage Areas		
Reviewed / Amended 12/12/2017, 1/05/2018, 23/03/2021		
Next Review Date	July 2022	

Page | 31 of 31 CM D21/245



Legislation / local law requirements	This Policy has been prepared under the provisions of Schedule 2, Part 2 and 3 of the <i>Planning and Development (Local Planning Schemes) Regulations 2015.</i>
Relevant delegations	16.1.1 Determination of various applications for development approval under the City's Local Planning Scheme
Related policies, procedures and supporting documentation	Nil

PART 1 - PRELIMINARY

PURPOSE

The purpose of this Policy is to:

- Establish a framework to identify areas within the City of Vincent that contain characteristics that are valued by the community; and
- 2. Provide guidance on development in identified Character Areas and Heritage Areas.

OBJECTIVE

- To identify areas within the City that contain characteristics valued by the community to be known as Character Areas and/or Heritage Areas;
- To establish a planning and design framework to protect the streetscapes located within Character Areas and/or Heritage Areas;
- To ensure that new buildings and additions to existing buildings will be sympathetic to the unique character of the streetscape; and
- To distinguish between buildings within each Character Areas and/or Heritage Areas that contribute to the integrity of the streetscape and those which do not.

SCOPE

This Policy applies to:

- 1. The process used to identify and formally recognise Character Areas and Heritage Areas;
- The identification and listing of development standards which will be used in assessing all development applications for properties within those Character Areas and Heritage Areas;
- 3. Appendix 1 of this Policy applies to applications for development in the St Albans Avenue Character Areas identified in Table 1 in Appendix 1;
- 4. Appendix 2 of this Policy applies to applications for development in the Harley Street Heritage Area identified on Figure 1 in Appendix 2;

Page | 1 of 31 CM D21/245



- 5. Appendix 3 of this Policy applies to applications for development in the Carr Street Character Area identified on Figure 1 in Appendix 3;
- Appendix 4 of this Policy applies to applications for development in the Janet Street Heritage Area identified on Figure 1 in Appendix 4; and
- 7. Appendix 5 of this Policy applies to applications for development in The Boulevarde and Matlock Street Character Area identified in Table 1 in Appendix 5.
- 8. Appendix 6 of this Policy applies to applications for development in the Florence Street Character Area.
- 9. Appendix 7 of this Policy applies to applications for development in the Prospect Place Character Area.
- Appendix 8 of this Policy applies to applications for development in the Hammond Street Character Area.
- 11. Appendix 9 of this Policy applies to applications for development in the Ivy Street Character Area.
- Appendix 10 of this Policy applies to applications for development in the Strathcona Street Character Area.

RELATIONSHIP TO OTHER DOCUMENTS

This Local Planning Policy forms part of the City of Vincent local planning policy framework. Where this Policy is inconsistent with the City's local planning scheme, the local planning scheme prevails. Where this Policy is inconsistent with an adopted Local Development Plan, Activity Centre Plan or Structure Plan, the adopted Local Development Plan, Activity Centre Plan or Structure Plan prevails.

Where this Policy is permitted to amend or replace the Deemed to Comply provisions under Clause 7.3.1(a) of the Residential Design Codes, the provisions of this Policy shall prevail. Where this Policy augments the Design Principles under Clause 7.3.1(b) of the Residential Design Codes by providing Local Housing Objectives, both the Design Principles of the Residential Design Codes and the Local Housing Objectives of this Policy shall apply.

Where this Policy is inconsistent with the provisions of another local planning policy the provisions of this Policy shall prevail.

Page | 2 of 31 CM D21/245



PART 2 - POLICY PROVISIONS

1. Development Standards

- 1.1. Applications for development that comply with the relevant 'Deemed to Comply' policy provisions and 'Local Housing Objectives' are considered to meet the Policy Objectives.
- 1.2 Applications for development that seek departure from the 'Deemed to Comply' policy provisions may be deemed to be acceptable where:
 - 1.2.1 The applicant applies for assessment, and provides adequate justification, against the relevant Design Principles of the R-Codes, Design Objectives, Local Housing Objectives, Policy Objectives and Objectives of the local planning scheme; and
 - 1.2.2 The application obtains the support of the City's Design Advisory Committee where the City determines it to be necessary.
- 1.3 The City will assess and determine at its discretion that the same or better outcome will be achieved than would have been provided by the 'Deemed to Comply' criteria.
- 1.4 Applications for development shall include a contextual elevation showing the elevation of the proposed development and the existing development on the adjoining properties either side pursuant to Schedule 2, Part 8, Clause 63(1)(d) of the Planning and Development (Local Planning Schemes) Regulations 2015.

2. Character Area Nomination

- 2.1 A Character Area may include the following:
 - 2.1.1 A collection of no less than five adjoining buildings;
 - 2.1.2 A street block; or
 - 2.1.3 A part of, or whole suburb.
- 2.2 A Character Area may be nominated in writing by a member of the public or by the City.
- 2.3 The City will only proceed with the nomination of the Character Area where it is demonstrated by the nominee that owners of at least 40% of affected properties support proceeding with the nomination.

3. Consultation and Preparation of Guidelines

3.1 Following the successful nomination of a Character Area the City will attend and undertake an assessment of the built form within the Area. The purpose of this assessment will be to inform an advertised Character Area Guidelines.

Page | 3 of 31 CM D21/245



4. Approval of the Guidelines

- 4.1 Once the draft Guidelines have been prepared, Administration will request that Council initiate formal consultation in accordance with the City's community consultation policy.
- 4.2 Following advertising, Council will be asked to approve, refuse or approve with modifications the Guidelines to be included as an appendix to this policy based on the results of assessment and consultation.

5. Amendments to the Guidelines

- 5.1 The City may consider amending the Character Area Guidelines where it can be demonstrated that owners of at least 40% of the affected properties support the amendment(s).
- 5.2 Council must initiate formal consultation to advertise any amendment(s) in accordance with the City's community consultation policy.
- 5.3 Following advertising, Council will be asked to determine the amendment(s) on the basis of the submissions received.

6. Rescission of a Character Area

- 6.1 The City will only consider initiating the removal or abandoning a nomination of a Character Area where it can be demonstrated that owners of at least 70% of the affected properties support their removal.
- 6.2 If supported, Council must initiate formal consultation to amend the policy to remove the Character Area in accordance with the City's community consultation policy.
- 6.3 Following advertising, Council will be asked to determine the amendment on the basis of the submissions received.

7. Heritage Areas

- 7.1 The City may consider designating a Heritage Area in accordance with Part 3 of Schedule 2 of the Planning and Development (Local Planning Schemes) Regulations 2015 in the following instances:
 - 7.1.1 Where a nomination has been received for a Character Area in accordance with (1) of this policy and the City is satisfied the area is suitably qualified to be designated as a Heritage Area following a Heritage Assessment;
 - 7.1.2 Where the City has undertaken a Heritage Assessment of any area and is satisfied it is suitably qualified to be designated as a Heritage Area following a Heritage Assessment.
- 7.2 If an area qualifies as a Heritage Area, the City will consult with affected landowners on the designation prior to making a recommendation to Council on whether to proceed in accordance with Part 3 of Schedule 2 of the Planning and Development (Local Planning Schemes) Regulations 2015.

Page | 4 of 31 CM D21/245

The Florence Character Area has been recognised by the community and the council as making a positive contribution towards built character of the City. To help identify and celebrate this unique part of the City, this guideline has been put in place to guide and assist future development.

These guidelines are to be applied to development where the dwelling is fronting the primary street and/or is within an area that is visible from the primary street, within the following area:

Nos. 4 - 55 Florence Street (Inclusive)

The general objectives of development the subject of these guidelines are:

- Conservation of original dwellings;
- Protection and enhancement of existing streetscape character;
- Maintain the visual character of late nineteenth to early twentieth century residential development;
- Encourage a high standard of architectural and sustainable design solutions for new development and additions to existing development;
- New development that responds appropriately and complements the surrounding streets-cape through:
 - Consistent scale and bulk in relation to the original street pattern, maintaining front and side setback patterns; and
 - Built form that incorporates consistent physical built form elements without the requirement to mimic the style of the original character dwellings.
- Maintain the absence of and promote the removal of visually intrusive car parking structures and vehicular crossovers to the primary streetscape; and
- Maintain an open atmosphere of street frontage by ensuring front boundary fences are low and/or visually permeable.



Statement of Character

The Florence Character Area is generally mixed in terms of built form, with excellent examples of character dwellings dating back from the turn of the century as well as some more recent additions to the streetscape which have included designs typical of that time.

With strong ties to the earliest European settlement within the Perth Metropolitan Region, development within this street should enhance the historic dwellings within the street and embrace dwelling designs which support the historic character of the precinct. While the character of the streetscape is somewhat damaged by inconsistent building typologies within the street, the area to the south of Florence street maintains strong built historic character.

Redevelopment should respect and complement the predominant character of the street. Additions and alterations that are visible from the street should respond to the key architectural features of the dwelling on the lot and adjoining character dwellings.

FLORENCE ST

How these guidelines differ from what is required under the City's Local Planning Policy No. 7.1.1 - Built Form

The Guidelines amend what is required under the City's current planning framework by:

- Reducing street setback requirements to minimise the impact of building bulk;
- Increasing building height to match the roof heights of character dwellings;
- Reducing front fence height requirements to maintain open street frontages;
- Ensuring roof pitches and architecture is compatible with the street;
- Increasing the setback requirements for carports and garages when viewed from the street.

The Guidelines do not affect provisions relating to demolition, whereby a development application is not required for demolition.

<u>Local Housing Objectives</u> Pursuant to Clause 7.3.1(b) of the Residential Design Codes, the following Local Housing Objectives augment the Design Principles of the Residential Design Codes as specified.	Deemed to Comply Pursuant to Clause 7.3.1(a) of the Residential Design Codes, the following provisions replace the Deemed to Comply requirements of the Residential Design Codes as specified.		
1. Street setbacks			
Augments Clause 5.1.2 P2.1 and P2.2	Replaces Clause 5.1.2 C2.1 i and ii and Clause 6.1.3		
 O1.1 The setbacks of dwellings should reflect the predominant street scape pattern and be consistent with adjacent properties. O1.2 First floor development is to be adequately setback to maintain the predominant single storey appearance of the streetscape. 	 C1.1 Ground floor primary street setbacks to be an average of the two directly adjoining properties on either side of the proposed development. C1.2 Two storey development is to be located in the middle or rear third of the lot. 		
2. Lot boundary setbacks			
Augments Clause 5.1.3 P3.1	Replaces Clause 5.1.6 C6		
O2.1 Reduce impacts of building bulk on adjoining properties by maintaining a setback similar to any adjoining properties or the predominant development context while also complying with relevant overshadowing and visual privacy requirements.			

Item 9.2- Attachment 3

Augn	nents Clause 5.1.6 P6	Replaces Clause 5.1.6 C6		
O3.1	Building height that creates no adverse impact on the amenity of adjoining properties or the streetscape by upholding similar features in terms of the prevailing bulk, scale and proportions of the existing streetscape. The wall height of new dwellings, particularly the portions in view from the street, should approximate the street's typical wall	C3.1	Dwellings shall be a maximum of two storeys and comply with the following heights: Top of external wall: 7 metres Top of concealed wall: 8 metres Top of pitched roof: 10 metres	
	height to avoid an under scaled squat appearance.	C3.2	Loft additions must be contained wholly within the roof space and shall not result in a visible change to the dwelling's appear- ance from the street.	
4. Set	backs of Garages and Carports			
Augn	nents Clause 5.2.1 P1	Repla	ces Clause 5.2.1 C1.1, C1.2 and C1.5	
O4.1	Carports and garages should be located so as to maintain the absence of car parking facilities within the streetscape.	C4.1	Carports, garages or hardstand car parking bays are to be located at the rear of the property where right of way access is available.	
04.2	Car parking facilities located within front setback areas should ensure that the predominant character elements of the dwelling are visible and unobstructed.	C4.2	Garages shall be setback a minimum of 500mm behind the fron building line where access is from the primary street.	
O4.3	Car parking facilities that do not unduly impact the presentation of the dwelling to the streetscape.	C4.3	Carports may be considered in front setback areas but only where no alternative location exists and a minimum setback of 1.5m from the primary street is maintained. Such carports shall not be fitted with any style of roller or tilt up panel door.	

		C4.4	Where carports are considered appropriate in front setback areas, carports shall be open in style and allow an unobstructed view of the dwelling from the street.
		C4.5	Garages and carports must match the existing dwellings' predominant colour, scale and materials and must be complementary and subservient to the dwelling.
		C4.6	Carports and garages forward of the dwelling or within the front setback area shall have a maximum wall height of 2.7 metres.
		C4.7	Carports and garages located within front setback areas shall have a maximum width of 5.5 metres (internal) or one-third the frontage of the lot, whichever is the lesser.
5. Stre	eet surveillance		
Augm	nents Clause 5.2.3 P3	Repla	ces Clause 5.2.3 C3.2
O5.1	Buildings to be designed to encourage active use and actual surveillance of the front yard by including verandahs, porches or outdoor living areas and by including habitable rooms at the front of the dwelling.	C5.1	There must be at least one habitable room incorporated into the front elevation of the dwelling. Each habitable room facing the primary street must have at least one major opening with clear glazing and a clear view of the street and approach to the dwelling.

Augments Clause 5.2.4 P4		Replaces Clause 5.2.4 C4	
O6.1	Ensure front boundary fences enhance the streetscape by being designed in the predominant style of the street.	C6.5	The maximum height of new street walls, street fences and gates facing the street is to be 1.8 metres above the adjacent footpath level.
06.2	Front fences that are low and visually permeable in order to		
	retain views to dwellings and front gardens.	C6.6	The maximum height of any solid portion of a new street wall, street fence and gate is to be 750mm above the adjacent footpath level. The remaining portion is to be a minimum of 80% visually permeable.
		C6.7	The maximum height of fence piers with decorative capping is to be 2 metres above the adjacent footpath level.
		C6.8	The maximum width of piers is to be 470mm.
		C6.9	The material(s) proposed include one or more of the following selected to reflect the predominate materials of fences within the Guideline Area: i. Timber pickets; or ii. Brick; or iii. Rendered masonry.

New Local Housing Objectives as per Clause 7.3.1(b) of the Residential Design Codes		Criteria deemed to satisfy Local Housing Objectives 07.1-07.5	
O7.1	New development is sympathetic to and complements the character of the existing dwellings within the streetscape.	C7.1	The built form of any new dwellings shall complement the style, scale and form of the dwellings within the existing streetscape.
07.2	New development shall ensure that unsympathetic contrasts in scale, mass and materials are avoided.	C7.2	The materials of any new dwellings as viewed from the street shabe consistent with the prevailing materials of the streetscape.
07.3	Additions visible from the street shall be compatible with and respectful of the existing dwelling and the predominant character of the existing streetscape.	C7.3	Additions to an existing dwelling when viewed from the street she complement the architectural style, form, colour and materials of the existing dwelling. In the case that the existing dwelling is not an original dwelling, additions shall complement the architectural
07.4	The roof of new dwellings is to be consistent with the predominant roof form in the existing streetscape in terms of scale and		style, form, colour and materials of the prevailing streetscape.
07.5	pitch.	C7.4	The floor levels of new dwellings shall match or mediate betwee the floor levels of dwellings on either side of the proposed dwell
O7.5	Each street facing window should have a style that suits the predominant character of the street and the architectural style of the proposed dwelling.	C7.5	The roof pitch of new dwellings or upper storey additions is to be between 30 degrees and 40 degrees.
		C7.6	Street facing windows shall have a height of at least 1.6 times the width.
		C7.7	Windows to the front façade of an upper storey addition shall reflect the shape and configuration of the original dwellings' windows when viewed from the primary street.

The Prospect Character Area has been recognised by the community and the council as making a positive contribution towards built character of the City. To help identify and celebrate this unique part of the City, this guideline has been put in place to guide and assist future development.

These guidelines are to be applied to development where the dwelling is fronting the primary street and/or is within an area that is visible from the primary street, within the following area:

Nos. 2 - 22 Prospect Place (Inclusive)

The general objectives of development the subject of these guidelines are:

- Conservation of original dwellings;
- Protection and enhancement of existing streetscape character;
- Maintain the visual character of late nineteenth to early twentieth century residential development;
- Encourage a high standard of architectural and sustainable design solutions for new development and additions to existing development;
- New development that responds appropriately and complements the surrounding streets-cape through:
 - Consistent scale and bulk in relation to the original street pattern, maintaining front and side setback patterns; and
 - Built form that incorporates consistent physical built form elements without the requirement to mimic the style of the original character dwellings.
- Maintain the absence of and promote the removal of visually intrusive car parking structures and vehicular crossovers to the primary streetscape; and
- Maintain an open atmosphere of street frontage by ensuring front boundary fences are low and/or visually permeable.



Statement of Character

The Prospect Character Area is generally mixed in terms of built form, containing both original (pre 1950s) and more contemporary dwellings. While only four original dwellings at present within the street, they are good examples of mid century development and dwellings which include many character elements which are important to the cultural history of the area.

With strong ties to the earliest European settlement within the Perth Metropolitan Region, development within this street should enhance the historic dwellings within the street and embrace dwelling designs which support the historic character of the precinct as a whole.

Redevelopment should respect and complement the predominant character of the street. Additions and alterations that are visible from the street should respond to the key architectural features of the dwelling on the lot and adjoining character dwellings.



How these Guidelines differ from what is required under the City's Local Planning Policy No. 7.1.1 - Built Form

The Guidelines amend what is required under the City's current planning framework by:

- Reducing street setback requirements
- Increasing building height to match the roof heights of character dwellings;
- Reducing front fence height requirements to maintain open street frontages;
- Ensuring roof pitches and architecture is compatible with the street;
- Increasing the setback requirements for carports and garages when viewed from the street.

The Guidelines do not affect provisions relating to demolition, whereby a development application is not required for demolition.

Local Housing Objectives Pursuant to Clause 7.3.1(b) of the Residential Design Codes, the lowing Local Housing Objectives augment the Design Principle Residential Design Codes as specified. 1. Street setbacks	
Augments Clause 5.1.2 P2.1 and P2.2	Replaces Clause 5.1.2 C2.1 i and ii and Clause 6.1.3
O1.1 The setbacks of dwellings should reflect the predominan scape pattern and be consistent with adjacent properties O1.2 First floor development is to be adequately setback to mathe predominant single storey appearance of the streets	two directly adjoining properties on either side of the proposed development.
2. Lot boundary setbacks	·
Augments Clause 5.1.3 P3.1	Replaces Clause 5.1.6 C6
O2.1 Reduce impacts of building bulk on adjoining properties maintaining a setback similar to any adjoining properties predominant development context while also complying relevant overshadowing and visual privacy requirements	or the with

Augments Clause 5.1.6 P6			Replaces Clause 5.1.6 C6		
O3.1	Building height that creates no adverse impact on the amenity of adjoining properties or the streetscape by upholding similar features in terms of the prevailing bulk, scale and proportions of the existing streetscape.	C3.1	Dwellings shall be a maximum of two storeys and comply with the following heights: Top of external wall: 7 metres		
	the existing streetscape.	:	Top of concealed wall: 8 metres		
O3.2	The wall height of new dwellings, particularly the portions in view from the street, should approximate the street's typical wall		Top of pitched roof: 10 metres		
	height to avoid an under scaled squat appearance.	C3.2	Loft additions must be contained wholly within the roof space and shall not result in a visible change to the dwelling's appear- ance from the street.		
4. Set	backs of Garages and Carports				
Augn	nents Clause 5.2.1 P1	Repla	nces Clause 5.2.1 C1.1, C1.2 and C1.5		
O4.1	Carports and garages should be located so as to maintain the absence of car parking facilities within the streetscape.	C4.1	Garages shall be setback a minimum of 500mm behind the from building line where access is from the primary street.		
O4.2	Car parking facilities located within front setback areas should ensure that the predominant character elements of the dwelling are visible and unobstructed.	C4.2	Carports may be considered in front setback areas but only where no alternative location exists and a minimum setback of 1.5m from the primary street is maintained. Such carports shall not be fitted with any style of roller or tilt up panel door.		
O4.3	Car parking facilities that do not unduly impact the presentation of the dwelling to the streetscape.				

		C4.3	Where carports are considered appropriate in front setback areas, carports shall be open in style and allow an unobstructed view of the dwelling from the street.
		C4.4	Garages and carports must match the existing dwellings' predominant colour, scale and materials and must be complementary and subservient to the dwelling.
		C4.5	Carports and garages forward of the dwelling or within the from setback area shall have a maximum wall height of 2.7 metres.
		C4.6	Carports and garages located within front setback areas shall have a maximum width of 5.5 metres (internal) or one-third the frontage of the lot, whichever is the lesser.
5. Stre	eet surveillance		
Augn	nents Clause 5.2.3 P3	Replaces Clause 5.2.3 C3.2	
O5.1	Buildings to be designed to encourage active use and actual surveillance of the front yard by including verandahs, porches or outdoor living areas and by including habitable rooms at the front of the dwelling.		There must be at least one habitable room incorporated into the front elevation of the dwelling. Each habitable room facing the primary street must have at least one major opening with clear glazing and a clear view of the street and approach to the dwelling.

Augments Clause 5.2.4 P4		Repla	ices Clause 5.2.4 C4
O6.1	New fences within the front setback area shall enhance the streetscape by being consistent in materials, style and colour of the original fences within the street.	C6.5	The maximum height of new street walls, street fences and gates facing the street is to be 1.8 metres above the adjacent footpath level.
O6.2	Front fences that are low and visually permeable in order to retain views to dwellings and front gardens.	C6.6	The maximum height of any solid portion of a new street wall, street fence and gate is to be 750mm above the adjacent footpath level. The remaining portion is to be a minimum of 80% visually permeable.
		C6.7	The maximum height of fence piers with decorative capping is to be 2 metres above the adjacent footpath level.
		C6.8	The maximum width of piers is to be 470mm.
		C6.9	The material(s) proposed include one or more of the following selected to reflect the predominate materials of fences within the Guideline Area: i. Timber pickets; or ii. Brick; or iii. Rendered masonry.

New Local Housing Objectives as per Clause 7.3.1(b) of the Residential Design Codes		Criteria deemed to satisfy Local Housing Objectives 07.1-07.5	
07.1	New development is sympathetic to and complements the character of the existing dwellings within the streetscape.	C7.1	The built form of any new dwellings shall complement the style, scale and form of the dwellings within the existing streetscape.
07.2	New development shall ensure that unsympathetic contrasts in scale, mass and materials are avoided.	C7.2	The materials of any new dwellings as viewed from the street shabe consistent with the prevailing materials of the streetscape.
07.3	Additions visible from the street shall be compatible with and respectful of the existing dwelling and the predominant character of the existing streetscape.	C7.3	Additions to an existing dwelling when viewed from the street shall complement the architectural style, form, colour and mater als of the existing dwelling. In the case that the existing dwelling not an original dwelling, additions shall complement the archite
07.4	The roof of new dwellings is to be consistent with the predominant roof form in the existing streetscape in terms of scale and		tural style, form, colour and materials of the prevailing streetsca
	pitch.	C7.4	The floor levels of new dwellings shall match or mediate between the floor levels of dwellings on either side of the proposed dwellings of the proposed dwellin
07.5	Each street facing window should have a style that suits the predominant character of the street and the architectural style		ing.
	of the proposed dwelling.	C7.5	The roof pitch of new dwellings or upper storey additions is to between 30 degrees and 40 degrees.
		C7.6	Street facing windows shall have a height of at least 1.6 times th width.
		C7.7	Windows to the front façade of an upper storey addition shall reflect the shape and configuration of the original dwellings' widows when viewed from the primary street.

The Hammond Character Area has been recognised by the community and the council as making a positive contribution towards built character of the City. To help identify and celebrate this unique part of the City, this guideline has been put in place to guide and assist future development.

These guidelines are to be applied to development where the dwelling is fronting the primary street and/or is within an area that is visible from the primary street, within the following area:

Nos. 3- 24 Hammond Street (Inclusive)

The general objectives of development the subject of these guidelines are:

- Conservation of original dwellings;
- Protection and enhancement of existing streetscape character;
- Maintain the visual character of late nineteenth to early twentieth century residential development;
- Encourage a high standard of architectural and sustainable design solutions for new development and additions to existing development;
- New development that responds appropriately and complements the surrounding streets-cape through:
 - Consistent scale and bulk in relation to the original street pattern, maintaining front and side setback patterns; and
 - Built form that incorporates consistent physical built form elements without the requirement to mimic the style of the original character dwellings.
- Maintain the absence of and promote the removal of visually intrusive car parking structures and vehicular crossovers to the primary streetscape; and
- Maintain an open atmosphere of street frontage by ensuring front boundary fences are low and/or visually permeable.



Statement of Character

The Hammond Character Area, while generally mixed in terms of built form, contains some good examples of character dwellings dating back from the turn of the century as well as some more recent additions to the streetscape which have included designs typical of that time.

With strong ties to the earliest European settlement within the Perth Metropolitan Region, development within this street should enhance the historic dwellings within the street and embrace dwelling designs which support the historic character of the precinct. While the character of the streetscape is somewhat impacted by inconsistent building typologies within the street, original dwellings such as those at 17 and 4 Hammond Street are key to reflecting the historic character of the area.

Redevelopment should respect and complement the predominant character of the street. Additions and alterations that are visible from the street should respond to the key architectural features of the dwelling on the lot and adjoining character dwellings.



Item 9.2- Attachment 5

<u>Local Housing Objectives</u> Pursuant to Clause 7.3.1(b) of the Residential Design Codes, the fol- lowing Local Housing Objectives augment the Design Principles of the Residential Design Codes as specified.	Deemed to Comply Pursuant to Clause 7.3.1(a) of the Residential Design Codes, the following provisions replace the Deemed to Comply requirements of the Residential Design Codes as specified.
1. Street setbacks	
Augments Clause 5.1.2 P2.1 and P2.2	Replaces Clause 5.1.2 C2.1 i and ii and Clause 6.1.3
 O1.1 The setbacks of dwellings should reflect the predominant street scape pattern and be consistent with adjacent properties. O1.2 First floor development is to be adequately setback to maintain the predominant single storey appearance of the streetscape. 	 C1.1 Ground floor primary street setbacks to be an average of the two directly adjoining properties on either side of the proposed development. C1.2 Two storey development is to be located in the middle or rear third of the lot.
2. Lot boundary setbacks	
Augments Clause 5.1.3 P3.1	Replaces Clause 5.1.6 C6
O2.1 Reduce impacts of building bulk on adjoining properties by maintaining a setback similar to any adjoining properties or the predominant development context while also complying with relevant overshadowing and visual privacy requirements.	

Augments Clause 5.1.6 P6			Replaces Clause 5.1.6 C6		
O3.1	Building height that creates no adverse impact on the amenity of adjoining properties or the streetscape by upholding similar features in terms of the prevailing bulk, scale and proportions of the existing streetscape.	C3.1	Dwellings shall be a maximum of two storeys and comply with the following heights: Top of external wall: 7 metres Top of concealed wall: 8 metres		
O3.2	The wall height of new dwellings, particularly the portions in view from the street, should approximate the street's typical wall	•	Top of pitched roof: 10 metres		
	height to avoid an under scaled squat appearance.	C3.2	Loft additions must be contained wholly within the roof space and shall not result in a visible change to the dwelling's appear- ance from the street.		
4. Setl	backs of Garages and Carports				
Augm	nents Clause 5.2.1 P1	Repla	ces Clause 5.2.1 C1.1, C1.2 and C1.5		
O4.1	Carports and garages should be located so as to maintain the absence of car parking facilities within the streetscape.	C4.1	Carports, garages or hardstand car parking bays are to be located at the rear of the property where right of way access is available.		
O4.2	Car parking facilities located within front setback areas should ensure that the predominant character elements of the dwelling are visible and unobstructed.	C4.2	Garages shall be setback a minimum of 500mm behind the from building line where access is from the primary street.		
O4.3	Car parking facilities that do not unduly impact the presentation of the dwelling to the streetscape.	C4.3	Carports may be considered in front setback areas but only where no alternative location exists and a minimum setback of 1.5m from the primary street is maintained. Such carports shall not be fitted with any style of roller or tilt up panel door.		

		C4.4	Where carports are considered appropriate in front setback areas, carports shall be open in style and allow an unobstructed view of the dwelling from the street.	
		C4.5	Garages and carports must match the existing dwellings' predominant colour, scale and materials and must be complementary and subservient to the dwelling.	
		C4.6	Carports and garages forward of the dwelling or within the front setback area shall have a maximum wall height of 2.7 metres.	
		C4.7	Carports and garages located within front setback areas shall have a maximum width of 5.5 metres (internal) or one-third the frontage of the lot, whichever is the lesser.	
5. Street survei	llance			
Augments Clau	use 5.2.3 P3	Repla	Replaces Clause 5.2.3 C3.2	
surveilla	gs to be designed to encourage active use and actual ance of the front yard by including verandahs, porches por living areas and by including habitable rooms at the	C5.1	There must be at least one habitable room incorporated into the front elevation of the dwelling.	
	the dwelling.	C5.2	Each habitable room facing the primary street must have at least one major opening with clear glazing and a clear view of the street and approach to the dwelling.	

Item 9.2- Attachment 5

Augments Clause 5.2.4 P4		Replaces Clause 5.2.4 C4	
O6.1	Ensure front boundary fences enhance the streetscape by being designed in the predominant style of the street.	C6.5	The maximum height of new street walls, street fences and gates facing the street is to be 1.8 metres above the adjacent footpath level.
06.2	Front fences that are low and visually permeable in order to		
	retain views to dwellings and front gardens.	C6.6	The maximum height of any solid portion of a new street wall, street fence and gate is to be 750mm above the adjacent footpath level. The remaining portion is to be a minimum of 80% visually permeable.
		C6.7	The maximum height of fence piers with decorative capping is to be 2 metres above the adjacent footpath level.
		C6.8	The maximum width of piers is to be 470mm.
		C6.9	The material(s) proposed include one or more of the following selected to reflect the predominate materials of fences within the Guideline Area: i. Timber pickets; or ii. Brick; or iii. Rendered masonry.

New Local Housing Objectives as per Clause 7.3.1(b) of the Residential Design Codes		Criteria deemed to satisfy Local Housing Objectives 07.1-07.5	
07.1	New development is sympathetic to and complements the character of the existing dwellings within the streetscape.	C7.1	The built form of any new dwellings shall complement the style, scale and form of the dwellings within the existing streetscape.
07.2	New development shall ensure that unsympathetic contrasts in scale, mass and materials are avoided.	C7.2	The materials of any new dwellings as viewed from the street shall be consistent with the prevailing materials of the streetscape.
07.3	Additions visible from the street shall be compatible with and respectful of the existing dwelling and the predominant character of the existing streetscape.	C7.3	Additions to an existing dwelling when viewed from the street she complement the architectural style, form, colour and materials of the existing dwelling. In the case that the existing dwelling is not an original dwelling, additions shall complement the architecture.
07.4	The roof of new dwellings is to be consistent with the predom-		style, form, colour and materials of the prevailing streetscape.
	inant roof form in the existing streetscape in terms of scale and pitch.	C7.4	The floor levels of new dwellings shall match or mediate between the floor levels of dwellings on either side of the proposed dwell-
07.5	Each street facing window should have a style that suits the predominant character of the street and the architectural style		ing.
	of the proposed dwelling.	C7.5	The roof pitch of new dwellings or upper storey additions is to be between 30 degrees and 40 degrees.
		C7.6	Street facing windows shall have a height of at least 1.6 times the width.
		C7.7	Windows to the front façade of an upper storey addition shall reflect the shape and configuration of the original dwellings' win dows when viewed from the primary street.

The Ivy Character Area has been recognised by the community and the council as making a positive contribution towards built character of the City. To help identify and celebrate this unique part of the City, this guideline has been put in place to guide and assist future development.

These guidelines are to be applied to development where the dwelling is fronting the primary street and/or is within an area that is visible from the primary street, within the following area:

Nos. 2 - 23 Ivy Street (Inclusive)

The general objectives of development the subject of these guidelines are:

- Conservation of original dwellings;
- Protection and enhancement of existing streetscape character;
- Maintain the visual character of late nineteenth to early twentieth century residential development;
- Encourage a high standard of architectural and sustainable design solutions for new development and additions to existing development;
- New development that responds appropriately and complements the surrounding streets-cape through:
 - Consistent scale and bulk in relation to the original street pattern, maintaining front and side setback patterns; and
 - Built form that incorporates consistent physical built form elements without the requirement to mimic the style of the original character dwellings.
- Maintain the absence of and promote the removal of visually intrusive car parking structures and vehicular crossovers to the primary streetscape; and
- $\bullet \ \ \text{Maintain an open atmosphere of street frontage by ensuring front boundary fences are low and/or visually permeable.}$



Statement of Character

The Ivy Character Area includes a mixed streetscape of dwelling types and styles, ranging from a heavily modified 1920s dwelling, 1980s grouped dwellings and more recent contemporary grouped housing. While the dwellings on the north side of the road maintain some visual connection with the street, the south side of the street has an inconsistent streetscape due to the lots on this side of Ivy Street facing towards Carr Street.

With strong ties to the earliest European settlement within the Perth Metropolitan Region, development within this street should enhance the historic dwellings within the street and embrace dwelling designs which support the historic character of the precinct as a whole.

Redevelopment should respect and complement the predominant character of the area. Additions and alterations that are visible from the street should respond to the key architectural features of the dwelling on the lot and adjoining character areas.



Local Housing Objectives	Deemed to Comply				
Pursuant to Clause 7.3.1(b) of the Residential Design Codes, the fol- lowing Local Housing Objectives augment the Design Principles of the	Pursuant to Clause 7.3.1(a) of the Residential Design Codes, the following provisions replace the Deemed to Comply requirements of the				
Residential Design Codes as specified.	Residential Design Codes as specified.				
1. Street setbacks					
Augments Clause 5.1.2 P2.1 and P2.2	Replaces Clause 5.1.2 C2.1 i and ii and Clause 6.1.3				
 O1.1 The setbacks of dwellings should reflect the predominant street scape pattern and be consistent with adjacent properties. O1.2 First floor development is to be adequately setback to maintain the predominant single storey appearance of the streetscape. 	two directly adjoining properties on either side of the proposed development.				
2. Lot boundary setbacks					
Augments Clause 5.1.3 P3.1	Replaces Clause 5.1.6 C6				
O2.1 Reduce impacts of building bulk on adjoining properties by maintaining a setback similar to any adjoining properties or the predominant development context while also complying with relevant overshadowing and visual privacy requirements.					

Augn	nents Clause 5.1.6 P6	Replaces Clause 5.1.6 C6		
O3.1	Building height that creates no adverse impact on the amenity of adjoining properties or the streetscape by upholding similar features in terms of the prevailing bulk, scale and proportions of	C3.1	Dwellings shall be a maximum of two storeys and comply with the following heights:	
	the existing streetscape.		Top of external wall: 7 metres	
02.2	The wall height of new dwellings particularly the portions in		Top of concealed wall: 8 metres	
O3.2	The wall height of new dwellings, particularly the portions in view from the street, should approximate the street's typical wall		Top of pitched roof: 10 metres	
	height to avoid an under scaled squat appearance.		Loft additions must be contained wholly within the roof space and shall not result in a visible change to the dwelling's appear- ance from the street.	
4. Set	backs of Garages and Carports			
Augn	nents Clause 5.2.1 P1	Repla	nces Clause 5.2.1 C1.1, C1.2 and C1.5	
O4.1	Carports and garages should be located so as to maintain the absence of car parking facilities within the streetscape.	C4.1	Garages shall be setback a minimum of 500mm behind the from building line where access is from the primary street.	
O4.2	Car parking facilities located within front setback areas should ensure that the predominant character elements of the dwelling are visible and unobstructed.	C4.2	Carports may be considered in front setback areas but only where no alternative location exists and a minimum setback of 1.5m from the primary street is maintained. Such carports shall not be fitted with any style of roller or tilt up panel door.	
O4.3	Car parking facilities that do not unduly impact the presentation of the dwelling to the streetscape.		The state of the s	

	C4.3 Where carports are considered appropriate in front setback areas, carports shall be open in style and allow an unobstructed view of the dwelling from the street.
	C4.4 Garages and carports must match the existing dwellings' pre- dominant colour, scale and materials and must be complemen- tary and subservient to the dwelling.
	C4.5 Carports and garages forward of the dwelling or within the from setback area shall have a maximum wall height of 2.7 metres.
	C4.6 Carports and garages located within front setback areas shall have a maximum width of 5.5 metres (internal) or one-third the frontage of the lot, whichever is the lesser.
5. Street surveillance	
Augments Clause 5.2.3 P3	Replaces Clause 5.2.3 C3.2
O5.1 Buildings to be designed to encourage active use and actual surveillance of the front yard by including verandahs, porches or outdoor living areas and by including habitable rooms at the	C5.1 There must be at least one habitable room incorporated into the front elevation of the dwelling.
	C5.2 Each habitable room facing the primary street must have at least one major opening with clear glazing and a clear view of the street and approach to the dwelling.

Augments Clause 5.2.4 P4		Replaces Clause 5.2.4 C4		
O6.1	New fences within the front setback area shall enhance the streetscape by being consistent in materials, style and colour of the original fences within the street.	C6.5	The maximum height of new street walls, street fences and gates facing the street is to be 1.8 metres above the adjacent footpath level.	
O6.2		C6.6	The maximum height of any solid portion of a new street wall, street fence and gate is to be 750mm above the adjacent footpath level. The remaining portion is to be a minimum of 80% visually permeable.	
		C6.7	The maximum height of fence piers with decorative capping is to be 2 metres above the adjacent footpath level.	
		C6.8	The maximum width of piers is to be 470mm.	
		C6.9	The material(s) proposed include one or more of the following selected to reflect the predominate materials of fences within the Guideline Area: i. Timber pickets; or ii. Brick; or iii. Rendered masonry.	

New Local Housing Objectives as per Clause 7.3.1(b) of the Residential Design Codes			Criteria deemed to satisfy Local Housing Objectives 07.1-07.5		
	New development is sympathetic to and complements the character of the existing dwellings within the streetscape.	C7.1	The built form of any new dwellings shall complement the style, scale and form of the dwellings within the existing streetscape.		
07.2	New development shall ensure that unsympathetic contrasts in scale, mass and materials are avoided.	C7.2	The materials of any new dwellings as viewed from the street shabe consistent with the prevailing materials of the streetscape.		
07.3	Additions visible from the street shall be compatible with and respectful of the existing dwelling and the predominant character of the existing streetscape.	C7.3	Additions to an existing dwelling when viewed from the street shall complement the architectural style, form, colour and mater als of the existing dwelling. In the case that the existing dwelling not an original dwelling, additions shall complement the archite		
07.4	The roof of new dwellings is to be consistent with the predominant roof form in the existing streetscape in terms of scale and		tural style, form, colour and materials of the prevailing streetscap		
07.5	pitch.	C7.4	The floor levels of new dwellings shall match or mediate between the floor levels of dwellings on either side of the proposed dwellings on either side of the proposed dwellings on either side of the proposed dwellings.		
O7.5	Each street facing window should have a style that suits the predominant character of the street and the architectural style of the proposed dwelling.		ing.		
		C7.5	The roof pitch of new dwellings or upper storey additions is to between 30 degrees and 40 degrees.		
		C7.6	Street facing windows shall have a height of at least 1.6 times th width.		
		C7.7	Windows to the front façade of an upper storey addition shall reflect the shape and configuration of the original dwellings' wi dows when viewed from the primary street.		

The Strathcona Character Area has been recognised by the community and the council as making a positive contribution towards built character of the City. To help identify and celebrate this unique part of the City, this guideline has been put in place to guide and assist future development.

These guidelines are to be applied to development where the dwelling is fronting the primary street and/or is within an area that is visible from the primary street, within the following area:

Nos. 1 - 15 Strathcona Street (Inclusive)

The general objectives of development the subject of these guidelines are:

- Conservation of original dwellings;
- Protection and enhancement of existing streetscape character;
- Maintain the visual character of late nineteenth to early twentieth century residential development;
- Encourage a high standard of architectural and sustainable design solutions for new development and additions to existing development;
- New development that responds appropriately and complements the surrounding streets-cape through:
 - Consistent scale and bulk in relation to the original street pattern, maintaining front and side setback patterns; and
 - Built form that incorporates consistent physical built form elements without the requirement to mimic the style of the original character dwellings.
- Maintain the absence of and promote the removal of visually intrusive car parking structures and vehicular crossovers to the primary streetscape; and
- Maintain an open atmosphere of street frontage by ensuring front boundary fences are low and/or visually permeable.



Statement of Character

The Strathcona Character Area is generally consistent in terms of built form, with the majority of the dwellings being original to the street. This includes excellent examples of character dwellings dating back to the turn of the century which are predominately in good condition.

With strong ties to the earliest European settlement within the Perth Metropolitan Region, development within this street should enhance the historic dwellings within the street and embrace dwelling designs which support the historic character of the precinct. While the character of the street is impacted by more contemporary designed buildings, the presence of minimal carparking structures within the street setback area and consistent street setbacks enhances the overall built quality to the street.

Redevelopment should respect and complement the predominant character of the street. Additions and alterations that are visible from the street should respond to the key architectural features of the dwelling on the lot and adjoining character dwellings.



<u>Local Housing Objectives</u>	Deemed to Comply				
Pursuant to Clause 7.3.1(b) of the Residential Design Codes, the fol-	Pursuant to Clause 7.3.1(a) of the Residential Design Codes, the fol				
lowing Local Housing Objectives augment the Design Principles of the					
Residential Design Codes as specified.	Residential Design Codes as specified.				
1. Street setbacks					
Augments Clause 5.1.2 P2.1 and P2.2	Replaces Clause 5.1.2 C2.1 i and ii and Clause 6.1.3				
 O1.1 The setbacks of dwellings should reflect the predominant stree scape pattern and be consistent with adjacent properties. O1.2 First floor development is to be adequately setback to maintai 	two directly adjoining properties on either side of the propose development.				
the predominant single storey appearance of the streetscape.	C1.2 Two storey development is to be located in the middle or rear third of the lot.				
2. Lot boundary setbacks					
Augments Clause 5.1.3 P3.1	Replaces Clause 5.1.6 C6				
O2.1 Reduce impacts of building bulk on adjoining properties by maintaining a setback similar to any adjoining properties or th predominant development context while also complying with relevant overshadowing and visual privacy requirements.					

Augn	nents Clause 5.1.6 P6	Replaces Clause 5.1.6 C6			
O3.1	Building height that creates no adverse impact on the amenity of adjoining properties or the streetscape by upholding similar features in terms of the prevailing bulk, scale and proportions of the existing streetscape.	 C3.1 Dwellings shall be a maximum of two storeys and com the following heights: Top of external wall: 7 metres Top of concealed wall: 8 metres 			
O3.2	The wall height of new dwellings, particularly the portions in view from the street, should approximate the street's typical wall		Top of pitched roof: 10 metres		
	height to avoid an under scaled squat appearance.	C3.2	Loft additions must be contained wholly within the roof space and shall not result in a visible change to the dwelling's appear- ance from the street.		
4. Set	backs of Garages and Carports				
Augments Clause 5.2.1 P1		Replaces Clause 5.2.1 C1.1, C1.2 and C1.5			
O4.1	Carports and garages should be located so as to maintain the absence of car parking facilities within the streetscape.	C4.1	Carports, garages or hardstand car parking bays are to be located at the rear of the property where right of way access is available.		
O4.2	Car parking facilities located within front setback areas should ensure that the predominant character elements of the dwelling are visible and unobstructed.	C4.2	Garages shall be setback a minimum of 500mm behind the fron building line where access is from the primary street.		
O4.3	Car parking facilities that do not unduly impact the presentation of the dwelling to the streetscape.	C4.3	Carports may be considered in front setback areas but only where no alternative location exists and a minimum setback of 1.5m from the primary street is maintained. Such carports shall not be fitted with any style of roller or tilt up panel door.		

			Where carports are considered appropriate in front setback areas, carports shall be open in style and allow an unobstruct view of the dwelling from the street.		
		C4.5	Garages and carports must match the existing dwellings' predominant colour, scale and materials and must be complementary and subservient to the dwelling.		
		C4.6	Carports and garages forward of the dwelling or within the from setback area shall have a maximum wall height of 2.7 metres.		
		C4.7	Carports and garages located within front setback areas shall have a maximum width of 5.5 metres (internal) or one-third the frontage of the lot, whichever is the lesser.		
reet surveillance					
ments Clause 5.2.3 P3		Repla	aces Clause 5.2.3 C3.2		
surveillance of the front	to encourage active use and actual yard by including verandahs, porches nd by including habitable rooms at the	C5.1	There must be at least one habitable room incorporated into th front elevation of the dwelling.		
front of the dwelling.	,	C5.2	Each habitable room facing the primary street must have at least one major opening with clear glazing and a clear view of the street and approach to the dwelling.		

Augments Clause 5.2.4 P4		Replaces Clause 5.2.4 C4		
O6.1	Ensure front boundary fences enhance the streetscape by being designed in the predominant style of the street.	C6.1	The maximum height of new street walls, street fences and gates facing the street is to be 1.2 metres above the adjacent footpath level.	
O6.2	Front fences that are low and visually permeable in order to retain views to dwellings and front gardens.	C6.2	The maximum height of any solid portion of a new street wall, street fence and gate is to be 500mm above the adjacent footpath level. The remaining portion is to be a minimum of 40% visually permeable.	
		C6.3	The maximum height of fence piers with decorative capping is to be 1.8 metres above the adjacent footpath level.	
		C6.4	The maximum width of piers is to be 470mm.	
		C6.5	The material(s) proposed include one or more of the following selected to reflect the predominate materials of fences within the Guideline Area: i. Timber pickets; or ii. Brick; or iii. Rendered masonry.	

New Local Housing Objectives as per Clause 7.3.1(b) of the Residential Design Codes		Criteria deemed to satisfy Local Housing Objectives 07.1-07.5		
O7.1	New development is sympathetic to and complements the character of the existing dwellings within the streetscape.	C7.1	The built form of any new dwellings shall complement the style, scale and form of the dwellings within the existing streetscape.	
07.2	New development shall ensure that unsympathetic contrasts in scale, mass and materials are avoided.	C7.2	The materials of any new dwellings as viewed from the street shall be consistent with the prevailing materials of the streetscape.	
07.3	Additions visible from the street shall be compatible with and respectful of the existing dwelling and the predominant character of the existing streetscape.	C7.3	Additions to an existing dwelling when viewed from the street shat complement the architectural style, form, colour and materials of the existing dwelling. In the case that the existing dwelling is not an original dwelling, additions shall complement the architectural	
07.4	The roof of new dwellings is to be consistent with the predominant roof form in the existing streetscape in terms of scale and pitch.	C7.4	style, form, colour and materials of the prevailing streetscape. The floor levels of new dwellings shall match or mediate between	
07.5	Each street facing window should have a style that suits the	C7.4	the floor levels of dwellings on either side of the proposed dwellin	
	predominant character of the street and the architectural style of the proposed dwelling.	C7.5	The roof pitch of new dwellings or upper storey additions is to be between 30 degrees and 40 degrees.	
		C7.6	Street facing windows shall have a height of at least 1.6 times their width.	
		C7.7	Windows to the front façade of an upper storey addition shall reflect the shape and configuration of the original dwellings' windows when viewed from the primary street.	

CITY OF VINCENT INVESTMENT PORTFOLIO AS AT 30 JUNE 2021

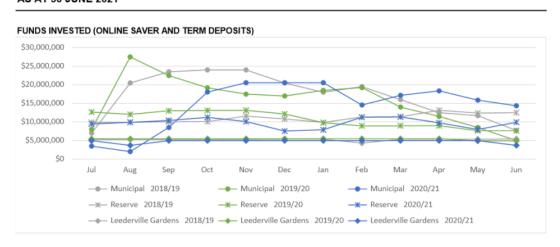
	Municipal	Reserve	Leederville Gardens Inc Surplus Trust	Total	Total
	\$	\$	surplus Trust \$	\$	%
BY INVESTMENT HOLDINGS					
Municipal Account	2,197,491	0	0	2,197,491	8.0%
Online Saver	3,073,811	0	0	3,073,811	11.0%
Term Deposits	9,100,000	9,922,321	3,692,276	22,714,597	81.0%
	14,371,302	9,922,321	3,692,276	27,985,899	100.0%
BY INSTITUTION					
Bank of Queensland	2,600,000	1,000,000	899,629	4,499,629	16.1%
Commonwealth Bank of Australia	5,271,302	0	0	5,271,302	18.8%
National Australia Bank	6,500,000	1,500,000	0	8,000,000	28.6%
Westpac Banking Corp	0	0	1,940,148	1,940,148	6.9%
AMP Bank	0	1,925,729	0	1,925,729	6.9%
Macquarie Bank	0	2,500,000	0	2,500,000	8.9%
Defense Bank	0	1,191,330	0	1,191,330	4.3%
	14,371,302	9,922,321	3,692,276	27,985,899	100.0%
BY CREDIT RATINGS (SHORT-TERM	•	. 500 000		45.044.450	
A-1+	11,771,302	1,500,000	1,940,148	15,211,450	54.4%
A-1	0	2,500,000	0	2,500,000	8.9%
A-2	2,600,000 14,371,302	5,922,321 9,922,321	1,752,128 3,692,276	10,274,449 27,985,899	36.7% 100.0%
BY TERMS					
0-30 days	5,271,302	0	0	5,271,302	18.8%
91-180 days	6,600,000	0	0	6,600,000	23.6%
181-270 days	2,500,000	6,996,592	852,499	10,349,091	37.0%
270-365 days	14,371,302	2,925,729 9,922,321	2,839,777 3,692,276	5,765,506 27,985,899	20.6% 100.0%
BY MATURITY					
0-30 days	6,771,302	1,925,729	0	8,697,031	31.1%
31-90 days	5,100,000	3,000,000	1,940,148	10,040,148	35.9%
91-180 days	2,500,000	2,191,330	899,629	5,590,959	19.9%
181-270 days	0	2,805,262	852,499	3,657,761	13.1%
	14,371,302	9,922,321	3,692,276	27,985,899	100.0%
BY FOSSIL FUEL EXPOSURE (as dete	ermined by www marke	etforces ora au)			
	14,371,302	6,925,729	2,839,777	24,136,808	86.2%
FOSSII FUELLENGING					OO.Z /0
Fossil Fuel Lending Non Fossil Fuel Lending	0	2,996,592	852,499	3,849,091	13.8%

1

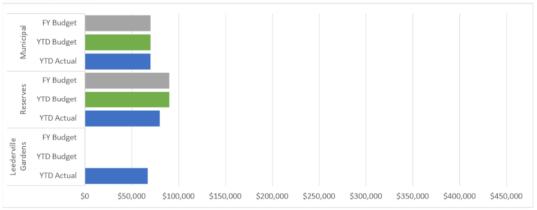
CITY OF VINCENT CURRENT INVESTMENT HOLDING AS AT 30 JUNE 2021

Funds	Institution	Investment Date	Maturity Date	Term	Interest Rate	Principal \$
OPERATING ACCOUNTS						
Municipal	Commonwealth Bank of Australia				0.00%	2,197,491
Total Operating Funds						2,197,491
Municipal	Commonwealth Bank of Australia		Ongoing		0.20%	3,073,811
Total						3,073,811
TERM DEPOSITS						
Leederville Gardens Inc Surplus Trust	Westpac Banking Corp	01/09/2020	16/08/2021	349	0.80%	1,940,148
Reserve	AMP Bank	27/10/2020	29/07/2021	275	0.55%	1,925,729
Municipal	National Australia Bank	29/01/2021	26/07/2021	178	0.30%	1,500,000
Reserve	National Australia Bank	29/01/2021	20/09/2021	234	0.30%	1,500,000
Reserve	Macquarie Bank	01/02/2021	16/08/2021	196	0.30%	1,500,000
Reserve	Macquarie Bank	01/02/2021	01/11/2021	273	0.55%	1,000,000
Leederville Gardens Inc Surplus Trust	Bank of Queensland	18/03/2021	20/12/2021	277	0.40%	899,629
Municipal	Bank of Queensland	18/03/2021	13/09/2021	179	0.40%	2,600,000
Reserve	Defense Bank	18/03/2021	13/12/2021	270	0.37%	1,191,330
Municipal	National Australia Bank	18/03/2021	16/08/2021	151	0.30%	2,500,000
Municipal	National Australia Bank	18/03/2021	18/10/2021	214	0.31%	2,500,000
Total Investment Including At Call						24,328,138

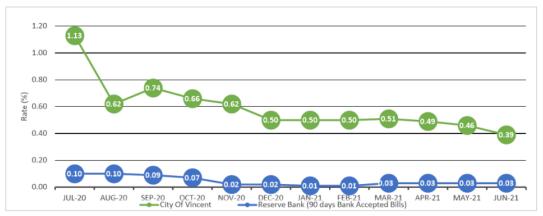
CITY OF VINCENT INVESTMENT PERFORMANCE AS AT 30 JUNE 2021



INTEREST EARNINGS



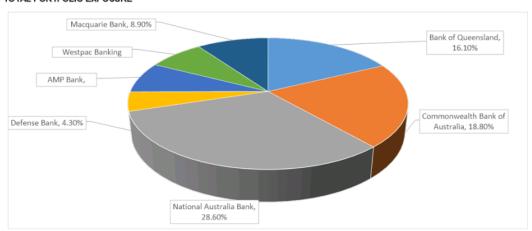
INTEREST RATE COMPARISON



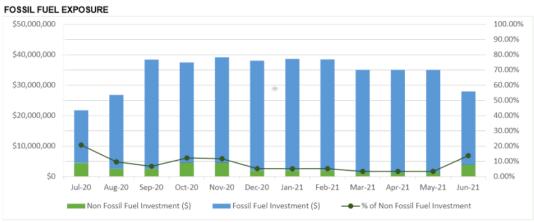
3

CITY OF VINCENT INVESTMENT POLICY COMPLIANCE AS AT 30 JUNE 2021

TOTAL PORTFOLIO EXPOSURE



A-1+ A-2 0.00% 10.00% 20.00% 30.00% 40.00% 50.00% 60.00% 70.00% 80.00% 90.00% 100.00%



 $^{* \}textit{Selection of non fossil fuel investments is based on information provided by www.market forces.org.au.} \\$

4

CITY OF VINCENT INVESTMENT INTEREST EARNINGS AS AT 30 JUNE 2021

	YTD	YTD 30/06/2020	FY 2020/21	FY 2019/20
	30/06/2021 \$	\$0/06/2020	2020/21 \$	2019/20 \$
MUNICIPAL FUNDS	•	•	•	Ψ
Budget	70,000	250,000	70,000	250,000
Interest Earnings	69,957	297,684	69,957	297,684
% Income to Budget	99.94%	119.07%	99.94%	119.07%
	00.01.0		0010110	
RESERVE FUNDS				
Budget	90,000	200,000	90,000	200,000
Interest Earnings	79,826	223,720	79,826	223,720
% Income to Budget	88.70%	111.86%	88.70%	111.86%
LEEDERVILLE GARDENS INC SURPLUS TRUST				
Budget	0	0	0	0
Interest Earnings	66,938	(494,190)	58,921	29,316
% Income to Budget	0.00%	0.00%	0.00%	0.00%
TOTAL				
TOTAL	400,000	450,000	100.000	450,000
Budget Interest Fernings	160,000	450,000	160,000	450,000
Interest Earnings	216,721	27,214	208,704	550,720
% Income to Budget	135.45%	6.05%	130.44%	122.38%
Variance	56,721	(422,786)	48,704	100,720
% Variance to Budget	35.45%	-93.95%	30.44%	22.38%
TOTAL (EXCL. LEEDERVILLE GARDENS INC SUF	DDI II C TDIICT			
Budget	160,000	450,000	160,000	450,000
Interest Earnings	149,783	521,404	149,783	521,404
% Income to Budget	93.61%	115.87%	93.61%	115.87%
A IIICOIIIC TO DUUGET	33.0170	115.0770	33.0170	113.07 /6
Variance	(10,217)	71,404	(10,217)	71,404
% Variance to Budget	-6.39%	15.87%	-6.39%	15.87%

5



Legislation / local law requirements	Section 135 of the Health Act 1911 Schedule 3.1 of the Local Government Act 1995.
Relevant delegations	Delegation 2.2.19 - Defer payment, grant discounts, waive fees or write off debts
Related policy procedures and documents	Council Policy No. 3.8.3 – Concerts and Event Council Policy No. 7.6.9 – Heritage Assistance Fund Sustainable Environment Strategy Community Funding Application and Assessment Overview Collaborative Grants Application Form Community Innovation Application Form Community Support Grants Application Form Cultural Kickstart Application Form Donations Application Form Female Sports Participation Grants Form Transport Assistance Application Form Youth Development Grants Application Form Reduction or Waiving of Fees Application Form Council Policy 7.6.4 - Heritage Management - Interpretive Signage Council Policy 7.6.3 - Trees of Significance

PURPOSE

The City of Vincent regularly receives requests from a range of community groups, organisations and individuals for the provision of financial support towards projects, programs, events and other initiatives. The total sum of these requests exceeds the level of financial support available, and as such, it is not possible to provide support in every instance.

This Policy outlines the various Community Funding opportunities available from the City of Vincent, with the specific funding category purpose and eligibility criteria then guiding the level of financial support that may or may not be provided.

The Community Funding opportunities outlined in this policy are solely for the purpose of delivering positive outcomes in the City of Vincent for the local community.

Applicants are not guaranteed funding and no applicant can be guaranteed full funding. Any initiatives previously supported through Community Funding cannot be guaranteed funding in future years and this should be closely considered when developing an application.

This Policy is supported by specific funding category guidelines, criteria and application forms that Administration may update from time-to-time to ensure Community Funding reflects Council and community priorities.

The availability of financial support remains subject to Community Funding allocations within Council's Annual Budget that may vary from year-to-year based upon Council and community priorities.

Council's Advisory Groups may be consulted in the assessment of Community Funding applications based upon their Terms of Reference and specific expertise.

Page | 1 TRIM Reference: D21/13714

OBJECTIVE



- To provide financial assistance through grants, sponsorship, donations, waivers and in-kind support which assist groups, organisations and individuals to deliver positive community outcomes.
- To utilise community funding as a strategic opportunity to strengthen quality of life within Vincent through improved community engagement, partnerships and participation
- To complement and support both Council and community priorities through a range of community funding initiatives

POLICY

The City of Vincent recognises that community funding provides a significant opportunity to work collaboratively with the local groups, organisations and individuals to deliver activities which increase social participation, promote social inclusion and strengthen connections within our community. A variety of funding initiatives are offered each year to meet the diverse range of interests, demands and priorities throughout the Vincent community.

Seeding Grants

Seeding Grants aim to support City of Vincent based groups, organisations and individuals seeking to implement a new, innovative project that will benefit the local community. 'Cultural Kickstart' grants are available for new projects related to cultural development, artistic development, community art projects or events. 'Community Innovation' grants are available for new projects related to community development, education or recreation.

Grant applications are assessed and approved by Administration based upon funding category guidelines and criteria. A one-off amount up to \$5,000 may be available for each individual project through this funding category.

2. Community Support Grants

Community Support Grants aim to support City of Vincent based groups, organisations and individuals to deliver programs and services that address key social issues impacting the local community. Grants are available for programs and services that demonstrate outcomes that will build a strong and resilient community as well as initiatives that ensure the ongoing sustainability of community organisations.

Grant applications are assessed and approved by Administration based upon funding category guidelines and criteria. An amount up to \$10,000 may be available for each individual program or service through this funding category.

Youth Development Grants

Youth Development Grants aim to support young people within the City of Vincent who are dedicated to addressing key social, economic and environmental issues within the local community. Focus areas include community and social entrepreneurship, environment and sustainability, arts and creative expression, and leadership and personal development.

Grant applications are assessed and approved by Administration based upon funding category guidelines and criteria. An amount up to \$1,000 may be available for each individual program or service through this funding category

Page | 2 TRIM Reference: D21/13714



4. Collaborative Grants

Collaborative Grants aim to establish partnerships between the City of Vincent and service delivery agencies that reside and/or operate within our local community in order to effectively respond to a recognised community focus area as determined by Council. This focus area will be reviewed on an annual basis to ensure alignment with Council priorities and community demands.

Funding applications are considered and approved by an Assessment Panel comprising Council representatives. An amount up to \$85,000 may be available for each individual project, program or service through this funding category.

5. Female Sports Participation Grants

Female Sports Participation Grants aim to support City of Vincent based sport and recreation clubs and State Sporting Associations to establish activities, programs or projects that promote and encourage equal participation of women and girls in sport. Grant applications are assessed and approved by Administration based upon funding category guidelines and criteria. An amount up to \$2,000 may be available for each individual activity, program or project through this funding category.

6. Festival and Event Sponsorship

Festival and Event Sponsorship aims to support City of Vincent based groups and organisations to deliver festivals, events and other similar activities which contribute to community vibrancy. Sponsorship will be provided through direct funding and/or in-kind services with the level of support determined by the value to the Vincent community in terms of economic, cultural and social outcomes. Through a formal Sponsorship Agreement applicants are required to acknowledge support from the City of Vincent.

Sponsorship applications are assessed annually by Council's Arts Advisory Group Administration based upon sponsorship criteria with who provide a recommendations to Council for formal consideration. There is no maximum amount of funding for each festival or event through this funding category with amounts awarded based on alignment with the Guidelines and Criteria as well as Council priorities.

Applicants should also refer to Council Policy No. 3.8.3 - Concerts and Events.

7. Town Team Grants

Town Team Grants aim to support the six recognised Town Teams within the City of Vincent (Beaufort Street Network, Leederville Connect, Mount Hawthorn Hub, North Perth Local, Northbridge Common and The Pickle District WestEnd Arts Precinct) to deliver initiatives that improve the performance of Town-Centres town centres and districts, events and/or assistance with their ongoing governance and sustainability.

Grant applications are assessed and approved by Administration based upon funding category guidelines, Town Centre Place Plans and Town Team Action Plans. An equal amount of funding will be made available to each Town Team annually, subject to Community Funding allocations within Gouncil the City's Annual Budget.

An amount up to \$10,000 may be available for each individual Town Team through this funding category. The City encourages Town Teams to apply for Community Funding however, the Town Teams Grant must be fully exhaust prior to applying for any other funding category, with the exception of Festival and Events Sponsorship.

Page | 3 TRIM Reference: D21/13714



8. Environmental Grants

Environmental Grants are designed to assist and encourage schools, community groups and organisations to implement local projects or initiatives that align with the objectives of the City of Vincent *Sustainable Environment Strategy*.

Grant applications are assessed and approved by Administration based upon funding category guidelines and criteria. An amount up to \$2,000 may be available for each individual project, program or service through this funding category.

9. Heritage Assistance Fund

The Heritage Assistance Fund provides financial assistance to persons who wish to undertake approved heritage conservation projects on places listed on the City of Vincent Municipal Heritage Inventory. Applicants should also refer to *Council Policy No.* 7.6.9 – *Heritage Assistance Fund.*

Grant applications are assessed and approved by Administration based upon funding category guidelines and criteria. An amount up to \$5,000 may be available as a matched grant of 50% for each individual project through this funding category.

10. Heritage Plaques Program

The Heritage Plaques Program provides financial assistance to persons who wish to install a plaque or alterative form of interpretation to recognise and celebrate places of heritage interest in the City of Vincent that are either in situ or have been demolished. Applicants should also refer to Council Policy 7.6.4 Heritage Management – Interpretive Signage.

Grant applications are assessed and approved by Administration based upon funding category guidelines and criteria. An amount up to \$1,000 may be available as a matched grant of 50% for each individual project through this funding category.

11. Active Transport Schools Grants

Active Transport Schools Grants provide financial assistance for schools located within the City of Vincent towards active transport events, bike education and as an additional source of funding for schools participating in /or Partnered Perth Bike Network (PBN) the Department of Transport's Your Move Connecting Schools program. The grants should encourage, support and celebrate children, parents and staff in the City to choose active transport options to get to and from school.

Grant applications are assessed and approved by Administration based upon funding category guidelines and criteria. An amount up to \$1,000 may be available for each individual program or service through this funding category.

12. Active Transport Community Initiatives Grants

Active Transport Community Initiatives Grants provide financial assistance to eligible community groups and not-for-profit organisations to help fund community programs that promote or assist the community to engage in active transport. The grant can be applied to the presentation of a one off event or the development of a program which encourages, supports or celebrates initiatives that promote Vincent residents choosing active transport options.

Grant applications are assessed and approved by Administration based upon funding category guidelines and criteria. An amount up to \$2,500 may be available for each individual program or service through this funding category.

Page | 4 TRIM Reference: D21/13714



13. Transport Assistance

Transport Assistance is provided to eligible residents who have difficulty accessing transport to and from medical appointments. Such assistance is provided through direct referral to community based organisations that provide transport services or through prepaid taxi vouchers.

Requests for assistance are assessed and approved by Administration based upon funding category guidelines and criteria. An amount up to \$100 may be available to individuals and \$150 may be available to each couple annually, in the form of pre- paid taxi vouchers, through this funding category.

14. Special Assistance Welfare

Special Assistance Welfare is provided by the City of Vincent to undertake repairs on a property and/or remove items to prevent the serving of a notice under Section 135 of the *Health Act 1911* "Unfit for Human Habitation" or Schedule 3.1 of the *Local Government Act 1995*. Such support is provided where an individual requires financial assistance to improve the condition of their premises with any funds paid directly to service providers/businesses engaged to undertake the works. No funds are paid to the individual(s) inhabiting the property.

Determinations regarding the provision of Special Welfare Assistance and the amounts required are made by Administration on a case-by-case basis.

15. Donations

General donations towards not-for-profit organisations and charities located in or servicing the local community will be considered where such assistance supports the delivery of projects, programs or services. The applicant must identify the specific community need or benefit based upon local research or consultation.

Donation requests are assessed and approved by Administration. An amount up to \$500 may be available.

16. Waiving of Fees (including In-kind Donations)

The waiving or reduction of fees for community groups, organisations and individuals will be considered where such assistance supports the delivery of projects, programs, services or fundraising initiatives. The applicant must identify the specific community benefits associated with their activity and demonstrate their limited financial capacity to pay relevant fees.

This may include (but is not limited to):

- The hire of community facilities and town halls (bonds excluded);
- Banner pole hire;
- Road closures/obstructions and special event parking;
- The hire of parks, reserves and playing fields;
- Street entertainment and busking permits;
- Stall Holder / Trader Permits (except food related stalls); and
- Beatty Park Leisure Centre and facility usage fees.

Waiver requests are assessed and approved by Administration. An amount up to \$2,000-may be available with any requests above this amount requiring decision making by Council

Page | 5 TRIM Reference: D21/13714



17. Emergency Relief Donations

Emergency Relief Donations may be available to residents who are considered vulnerable due to experiencing hardship, or being at risk of hardship during a declared State of Emergency. The donation shall be in the form of the purchase of essential goods and/or services for the affected resident. No cash donations are permitted under this funding stream.

Administration will determine the level of need on a case by case basis and following investigation of whether appropriate assistance is available through other existing emergency relief programs or services. A total amount of up to \$500 over a six month period may be available for each individual through this funding category.

18. Student Citizenship Awards

Student Citizenship Awards support annual school awards and acknowledge the contributions made by our youth to the City of Vincent. Student Citizenship Awards will be presented annually to up to three (3) students (where there are three classes) in the final years of Primary School, Junior High School (Year 10) and Senior High School (Year 12) attending schools located in the City of Vincent.

A total of up to \$550.00 is provided to each school participating in the Awards, with \$250 being allocated to the school and up to \$100 worth of gifts being provided to each student in the form of a book voucher and framed certificate.

19. Trees of Significance Assistance Fund

Owners of trees listed on the Trees of Significance Inventory may be eligible for financial assistance for work associated with the listed tree through the City's Trees of Significance Incentive Fund. Applicants should also refer to *Council Policy 7.6.3 Trees of Significance*.

Grant applications are assessed and approved by Administration based upon funding category guidelines and criteria. An amount up to \$2,000 in any 5 year period may be available as a matched grant of 50% for each individual through this funding category.

Page | 6 TRIM Reference: D21/13714



SCOPE

This Policy applies to City of Vincent based groups, community groups, not-for-profit organisations and charities located in or servicing the local community, schools located within the City of Vincent, organisations and individuals seeking financial support towards projects, programs, events and other initiatives.

DEFINITIONS

"Donation" is a cash contribution to an organisation or group for the purpose of assisting an activity, event or program with a charitable, welfare or community service orientated purpose.

"Emergency Relief Donation" is a charitable contribution of essential goods and/or services made to eligible residents during a declared state of emergency.

"Fees and Charges" are stipulated monetary amounts established through Council's Annual Fees and Charges Schedule and levied where an organisation, group or individual seeks the use of a City of Vincent managed facility or reserve.

"Grant" is a cash contribution made to an organisation or group for the sole purpose of delivering a specific project with mutually agreed outcomes and performance measures. Grants must be fully acquitted at the conclusion of the project.

"In-kind donation" is a contribution to an organisation or group through the provision of City of Vincent services, resources and facilities although no monies are physically exchanged.

"Sponsorship" is a cash and/or in-kind contribution to an organisation or group for a specific purpose or event where the City of Vincent receives public recognition for its contribution in a manner negotiated by both parties. Sponsorship must be fully acquitted at the conclusion of the project or event.

OFFICE USE ONLY	
RESPONSIBLE OFFICER	Manager Marketing and Partnerships
INITIAL COUNCIL ADOPTION	Date: 24/07/2018, Ref# D17/67260
REVIEWED / AMENDED	Date: 24/07/2018, Ref#: D19/36552 Date: 18/09/2018, Ref#: D19/133707
NEXT REVIEW DATE	Date: 12/05/2020

Page | 7 TRIM Reference: D21/13714



Attachment 1: Community Funding Application and Assessment Overview

Funding Category	Eligibility	Maximum Amount	Application Deadline	Assessment & Approval Process
Seeding Grants	Not-for-profit organisations, clubs, associations, social enterprises, and registered charities	\$5,000	Applications accepted throughout the year until funds are exhausted	Administration will assess applications based on category guidelines and criteria, including alignment with Council's strategic priorities
Community Support Grants	Not-for-profit organisations, clubs, associations, social enterprises, and registered charities	\$10,000	Applications accepted throughout the year until funds are exhausted	Administration will assess applications based on category guidelines and criteria, including alignment with Council's strategic priorities
Youth Development Grants	Not-for-profit organisations, clubs, associations, social enterprises, registered charities and individuals	\$1,000	Applications accepted throughout the year	Administration will assess applications based on category guidelines and criteria, including alignment with Council's strategic priorities
Collaborative Grants	Service delivery agencies, not-for-profit organisations, social enterprises and registered charities	\$85,000	Annually in September or as specific community needs are identified by Council.	Assessment Panel comprising Council and Administration representatives will assess applications based on category guidelines and criteria

Page | 8 TRIM Reference: D21/13714



Funding Category	Eligibility	Maximum Amount	Application Deadline	Assessment & Approval Process
Female Sports Participation Grants	Not-for-profit organisations, State sporting associations and sport and recreation clubs.	\$2,000	Applications accepted throughout the year.	Administration will assess applications based on category guidelines and criteria, including alignment with Council's strategic priorities
Festival and Event Sponsorship	Not-for-profit organisations, clubs, associations, social enterprises, and registered charities	N/A	Annually in March	Administration will assess applications based on category guidelines and criteria, and prepare a report for consideration at an Ordinary Meeting of Council
Town Team Grants	Beaufort Street Network, Leederville Connect, Mount Hawthorn Hub, North Perth Local, Northbridge Common and The Pickle District West End Arts Precinct	Subject to Annual Budget	Applications accepted throughout the year until specific Town Team funds are exhausted	Administration will assess applications based on Town Centre Place Plans, Town Team Action Plans, and category guidelines and criteria
Environmental Grants	Schools, not-for-profit organisations, clubs, associations, social enterprises, and registered charities	\$2,000	Annually in March	Administration will assess applications based on category guidelines and criteria, including alignment with Council's strategic priorities
Heritage Assistance Fund	Property owners with a place on the City of Vincent Municipal Heritage Inventory and/or State Register of Heritage Places or within a heritage area	Up to 50% of the total cost of works up to \$5,000 maximum	Applications accepted throughout the year until funds are exhausted or as specific needs are identified by Heritage Officers Policy and Place	Administration will assess applications based on category guidelines and criteria, including alignment with Council's strategic priorities

Page | 9 TRIM Reference: D21/13714

Item 11.2- Attachment 1



Funding Category	Eligibility	Maximum Amount	Application Deadline	Assessment & Approval Process
Heritage Plaques Program	Property owners and not- for-profit organisations	50% contribution up to \$1,000 maximum	Applications accepted throughout the year until funds are exhausted	Administration will assess applications based on category guidelines and criteria, including alignment with Council's strategic priorities
Active Transport Schools Grants	Schools	\$1,000	Applications accepted throughout the year until funds are exhausted	Administration will assess applications based on category guidelines and criteria, including alignment with Council's strategic priorities
Active Transport Community Initiatives Grants	Not-for-profit organisations, clubs, associations, social enterprises, and registered charities	\$2,500	Applications accepted throughout the year until funds are exhausted	Administration will assess applications based on category guidelines and criteria, including alignment with Council's strategic priorities
Transport Assistance	Residents with demonstrated difficulty accessing transport to attend medical appointments	\$100 for individuals or \$150 for couples	Applications accepted throughout the year until funds are exhausted	Administration will assess applications based on category guidelines and criteria, and the availability of alternative Home and Community Care (HaCC) services
Special Assistance Welfare	Residents requiring property repairs to prevent serving of a notice under Section 135 of the Health Act 1911 or Schedule 3.1 of the Local Government Act 1995	N/A	N/A	Administration will assess situations where such assistance is required on a case-by-case basis

Page | 10 TRIM Reference: D21/13714

Item 11.2- Attachment 1



Funding Category	Eligibility	Maximum Amount	Application Deadline	Assessment & Approval Process
Donations	Non-profit-organisations and registered charities	\$500	Applications accepted throughout the year until funds are exhausted	Administration will assess applications based on category guidelines and criteria, including alignment with Council's strategic priorities
Waiving of Fees	Not-for-profit organisations, clubs, associations, social enterprises, registered charities and individuals	\$2,000	Applications accepted throughout the year	Administration will assess applications based on category guidelines and criteria, including alignment with Council's strategic priorities
Emergency Relief Donations	Residents	\$500	Applications are accepted during a declared emergency or disaster	Administration will assess applications based on category guidelines and criteria, and the availability of alternative emergency relief services
School Citizenship Awards	Local City of Vincent School	Up to \$550	Applications are accepted annually and are distributed at graduation ceremonies	Administration will assess applicants provided by school Principals and teaching staff based on: • Qualities of citizenship, such as enthusiasm, interest, fairness and participation in school and community affairs; • Personal qualities; • Personal development, academic achievement; and • A good knowledge of Government, Local Government and City of Vincent.
Trees of Significance Assistance Fund	Property owners with a place on the City of Vincent Trees of Significance Inventory.	50% contribution up to a maximum of \$2,000	Applications accepted throughout the year until funds are exhausted or as specific needs are identified by Policy and Place	Administration will assess applications based on category guidelines and criteria, including alignment with Council's strategic priorities

Page | 11 TRIM Reference: D21/13714

Creditors Report - Payments by EFT and Payroll 01/06/21 to 30/06/21							
		01/00/21 (0 30/00/21					
Date	Payee	Description	Ame	ount			
28/06/2021	A Austin	Fitness instructor fees	\$	56.84			
22/06/2021	A Dixon	Refund of infrastructure bond	\$	3,000.00			
30/06/2021	A Dixon	Crossover subsidy	\$	395.00			
18/06/2021	A Duckworth-Smith	Design advisory meeting fee	\$	400.00			
30/06/2021	A G McClintock	Refund of infrastructure bond	\$	1,000.00			
30/06/2021	A Nyeholt	Crossover subsidy	\$	670.00			
22/06/2021	A Parry	Rates refund - due to overpayment	\$	363.05			
28/06/2021	A Team Printing	Printing services - various departments	\$	1,650.00			
28/06/2021	Access Icon Pty Ltd	Supply of concrete grate lids	\$	158.40			
18/06/2021	Action Logistics (WA) Pty Ltd t/a Action Couriers	Courier services	\$	42.94			
18/06/2021	Acurix Networks Pty Ltd	Public Wi Fi service - various locations	\$	1,419.00			
18/06/2021	Adelphi Apparel	Uniform supplies - Rangers	\$	187.00			
30/06/2021	Advanced Nursery	Supply of palm tree - BPLC	\$	3,620.00			
08/06/2021	Aha Consulting	Innovation training workshops	\$	6,402.00			
28/06/2021	AJ Teo	Young adults library event - Dungeons and Dragons	\$	500.00			
18/06/2021	Alinta Energy	Gas charges - various locations	\$	62.05			
30/06/2021	Alinta Energy	Gas charges - various locations	\$	84.80			
08/06/2021	Alison Bannister Career Coaching	Job searching tips and tricks workshop	\$	495.00			
18/06/2021	Alsco Pty Ltd	Air freshener and mat supplies	\$	670.33			
18/06/2021	Ampol Australia Petroleum Pty Ltd	Fuel and oils	\$	25,184.28			
28/06/2021	AMS Installation & Maintenance Solutions WA	Replace air filters to AHU and relief system - BPLC	\$	1,871.93			
18/06/2021	Anna Cappelletta	Fitness instructor fees	\$	2,030.00			
08/06/2021	APARC	Purchase of ticket rolls for ticket issuing machines	\$	13,370.50			
18/06/2021	APARC	Central management system, software licensing, Ticketor enforcement, meter maintenance, sensor maintenance and credit card transactions	\$	30,976.70			
30/06/2021	APARC	Meter maintenance and relocation of ticket machine	\$	26,163.50			
18/06/2021	Apollo Plumbing and Gas Pty Ltd	Plumbing services - various locations	\$	44,484.71			
22/06/2021	Apollo Plumbing and Gas Pty Ltd	Plumbing services - various locations	\$	22,771.90			
30/06/2021	Apollo Plumbing and Gas Pty Ltd	Plumbing services - various locations	\$	11,023.10			
18/06/2021	Aqua Lung Australia Pty Ltd	Merchandise - BPLC	\$	2,943.60			
30/06/2021	Aquawellbeing.com	Fitness instructor fees	\$	130.00			
08/06/2021	Asphaltech Pty Ltd	Asphalt supplies - various locations	\$	53.058.89			
28/06/2021	Asphaltech Pty Ltd	Asphalt supplies - various locations Asphalt supplies - various locations	\$	107,094.65			
30/06/2021	Asphaltech Pty Ltd	Asphalt supplies - various locations Asphalt supplies - various locations	\$				
28/06/2021	Assured Group WA Pty Ltd	Certification services - Joel Terrace	+ -	84,292.06			
20/00/2021	Assured Group WA Pty Ltd	Certification services - Joer Ferrace	\$	550.00			

Page 1 of 16

Date	Payee	Description	Am	ount
18/06/2021	ATCO Gas Australia Pty Ltd	Survey of existing gas main - Melrose Street	\$	2,433.41
30/06/2021	ATI-Mirage	Staff training - Time management and personal productivity	\$	544.50
28/06/2021	Atom Supply	Hardware supplies - shovels	\$	930.07
18/06/2021	Ausblue Pty Ltd	Ad blue supplies - additive to reduce truck carbon emissions	\$	1,071.14
18/06/2021	Australia Post	Postage charges	\$	9,751.46
18/06/2021	Australia Post (Agency Commission)	Commission charges	\$	34.34
18/06/2021	Australian HVAC Services Pty Ltd	Air conditioning maintenance and repairs - various locations	\$	4,026.00
28/06/2021	Australian HVAC Services Pty Ltd	Air conditioning maintenance and repairs - Library	\$	275.00
28/06/2021	Australian Institute of Management	Staff training - Introduction to emotional intelligence	\$	1,225.80
01/06/2021	Australian Services Union	Payroll deduction	\$	310.80
28/06/2021	Australian Services Union	Payroll deduction	\$	310.80
18/06/2021	Australian Swim Schools Association	Conference attendance	\$	207.00
30/06/2021	Australian Swim Schools Association	Annual membership	\$	1,060.50
01/06/2021	Australian Taxation Office	Payroll deduction	\$	178,812.00
28/06/2021	Australian Taxation Office	Payroll deduction	\$	174,077.00
18/06/2021	Autosweep WA	Hire of road sweepers - various locations	\$	9,266.13
28/06/2021	Autosweep WA	Hire of road sweepers - various locations	\$	5,597.63
08/06/2021	Award Contracting	Locating services - Forrest Park	\$	418.00
28/06/2021	Baileys Fertilisers	Fertiliser supplies	\$	5,902.15
30/06/2021	Baileys Fertilisers	Fertiliser supplies	\$	2,442.00
18/06/2021	Bang The Table	Consultation website licence and subscription	\$	29,095.00
28/06/2021	BDD Australia Pty Ltd	Milk supplies - BPLC	\$	21.97
28/06/2021	Beaufort Street Network Inc.	Town team grant - Email and web hosting and promotional materials	\$	1,901.05
08/06/2021	Belgravia Health & Leisure Group Pty Ltd	Room hire - Information and activity day for Seniors	\$	427.00
18/06/2021	Benara Nurseries	Supply of plants	\$	8,894.67
28/06/2021	Benara Nurseries	Supply of plants	\$	3,513.24
30/06/2021	Benara Nurseries	Supply of plants	\$	596.99
18/06/2021	Bent Logic	Supply of membership cards and key tags - BPLC	\$	1,402.50
18/06/2021	Bicycle Network Incorporated	Super Tuesday bike count 2021 - travel data collection	\$	5,445.00
18/06/2021	Blackwoods	Hardware supplies - Depot	\$	1.991.05
28/06/2021	Blackwoods	Hardware supplies - Depot	\$	316.15
30/06/2021	Blackwoods	Hardware supplies - Depot	\$	1,732.40
28/06/2021	Blue Heeler Trading	Uniform supplies - BPLC	\$	3,960.00
28/06/2021	BOC Limited	Medical oxygen supplies and CO2 for beverage	\$	759.01
30/06/2021	BOC Limited	Medical oxygen supplies	\$	37.86
28/06/2021	Booktalk	Payment for provision of books for COV book clubs	\$	65.00
22/06/2021	Boral Construction Materials Group Limited	Concrete supplies	\$	961.13
28/06/2021	Boral Construction Materials Group Limited	Concrete supplies	\$	9,804.85
30/06/2021	Boral Construction Materials Group Limited	Concrete supplies	\$	2,546.48
		Page 2 of 16	Ψ	2,070.70

Page 2 of 16

08/06/2021 E 18/06/2021 E 22/06/2021 E	Payee Boyan Electrical Services Boyan Electrical Services	Electrical services - various locations	•	
22/06/2021 E	Boyan Electrical Services		\$	22,343.64
		Electrical services - various locations	\$	22,836.47
28/06/2021 E	Boyan Electrical Services	Electrical services - Forrest Park sports lighting renewal	\$	131,836.10
	Boyan Electrical Services	Electrical services - various locations	\$	12,971.20
30/06/2021 E	Boyan Electrical Services	Electrical services - various locations	\$	1,437.30
28/06/2021 E	Brandstand Australia Pty Ltd t/as Displays 2 Go	Purchase of portable lectern and carry case	\$	744.15
30/06/2021 E	Bridgestone Australia Ltd	Tyre services	\$	1,185.98
28/06/2021 E	Briskleen Supplies	Toiletry and cleaning products; sanipod service - BPLC	\$	5,254.75
30/06/2021 E	Briskleen Supplies	Toiletry and cleaning products - BPLC	\$	1,555.86
18/06/2021 E	Bucher Municipal Pty Ltd	Plant repairs and maintenance	\$	445.34
	Bucher Municipal Pty Ltd	Plant repairs and maintenance, supply of gutter brooms	\$	6,190.33
30/06/2021 E	Bucher Municipal Pty Ltd	Plant repairs and maintenance	\$	540.09
28/06/2021 E	Bunnings Trade	Hardware supplies - various departments	\$	1,619.71
30/06/2021 E	Bunnings Trade	Hardware supplies - various departments	\$	1,396.47
30/06/2021	C Chang	Part refund of Beatty Park Leisure Centre fees	\$	64.80
28/06/2021	Cardno (WA) Pty Ltd	Professional services - COV integrated transport plan	\$	22,000.00
	Castleprime Construction Pty Ltd	Refund of infrastructure bond	\$	1,500.00
	Charmaine Amanda Magness	Fitness instructor fees	\$	568.40
	Child Support Agency	Payroll deduction	\$	941.42
	Child Support Agency	Payroll deduction	\$	941.42
08/06/2021	Chindarsi Architects	Design advisory consultancy fee	\$	440.00
18/06/2021	Chindarsi Architects	Design advisory consultancy fee	\$	330.00
28/06/2021	Chindarsi Architects	Design advisory consultancy fee	\$	220.00
30/06/2021	Chindarsi Architects	Design advisory meeting fee and consultancy fee	\$	770.00
18/06/2021	Christou Nominees Pty Ltd	Design advisory consultancy fee	\$	110.00
28/06/2021	Cinnamon Girl Tea & Spices	Refund for special events permit	\$	140.00
28/06/2021	City of Karratha	Long service leave liability	\$	14,873.99
	City Of Perth	BA archive retrievals	\$	214.50
	City of South Perth	Dog impound fees (two months)	\$	132.00
	City of Stirling	Mixed waste tipping fees - April 21	\$	38,200.30
	City of Stirling	Meals on Wheels (two months)	\$	1,268.40
28/06/2021	City of Stirling	Mixed waste tipping fees - May 21	\$	14,234.10
01/06/2021	City of Vincent	Payroll deduction - staff contributions to vehicles	\$	905.32
	City of Vincent	Payroll deduction - staff contributions to vehicles	\$	758.88
	City of Vincent Staff Social Club	Payroll deduction	\$	506.00
	City of Vincent Staff Social Club	Payroll deduction	\$	558.00
	Civica Pty Limited	Implementation of Authority user access & security restructure - milestone 2	\$	10,240.56
	Civica Pty Limited	General ledger restructure - milestone 3	\$	38,530.80
	Cleanaway	Recycling contract - April 21	\$	80,137.70

Page 3 of 16

Date	Payee	Description	Am	ount
28/06/2021	Cleanaway	Recycling contract - partial May 21	\$	40,975.16
30/06/2021	Clever Patch	Library supplies	\$	159.86
18/06/2021	Club 55 Travel	Bus hire - Seniors outing 27 May 2021	\$	2,432.00
28/06/2021	Club 55 Travel	Bus hire - Seniors outing 10 June 2021	\$	2,432.00
08/06/2021	Coates Hire Operations Pty Ltd	Plant hire - Depot	\$	167.96
28/06/2021	Coates Hire Operations Pty Ltd	Plant hire - Depot	\$	1,104.20
30/06/2021	Coates Hire Operations Pty Ltd	Plant hire - Depot	\$	2,184.62
08/06/2021	Cobblestone Concrete Pty Ltd	Concrete path repairs - Broome Street	\$	4,851.00
28/06/2021	Cobblestone Concrete Pty Ltd	Installation of footpath - Golding Street	\$	11,030.80
28/06/2021	Cobblestone Concrete Pty Ltd	Concrete infills - Cleaver Street	\$	2,468.40
28/06/2021	Cockburn Cement Limited	Cement and pallets	\$	793.32
28/06/2021	Cockburn Party Hire	Chair hire - Citizenship ceremony	\$	471.25
28/06/2021	Combat Arts Institute of Australia	Self defence workshop - COV Rangers	\$	440.00
18/06/2021	Compu-Stor	Records digitisation and off-site storage	\$	929.31
28/06/2021	Connect Call Centre Services	After hours calls service	\$	1,619.81
18/06/2021	Contraflow Pty Ltd	Traffic management services - Stirling Street	\$	1,870.00
28/06/2021	Contraflow Pty Ltd	Traffic management services - various locations	\$	33,138.20
30/06/2021	Contraflow Pty Ltd	Traffic management services - various locations	\$	8,256.88
18/06/2021	Corsign WA Pty Ltd	Sign supplies - various	\$	1,750.10
28/06/2021	Corsign WA Pty Ltd	Sign supplies - various	\$	1,129.70
30/06/2021	Corsign WA Pty Ltd	Sign supplies - various	\$	165.00
15/06/2021	Cr A Castle	Council meeting fee	\$	1,935.83
15/06/2021	Cr Ashley Wallace	Council meeting fee	\$	1,935.83
15/06/2021	Cr D Loden	Council meeting fee	\$	1,935.83
15/06/2021	Cr J Fotakis	Council meeting fee	\$	1,935.83
15/06/2021	Cr J Hallett	Council meeting fee	\$	1,935.83
15/06/2021	Cr J Topelberg	Council meeting fee	\$	1,935.83
15/06/2021	Cr S Gontaszewski	Council meeting fee	\$	3,255.70
15/06/2021	Cr Sally Smith	Council meeting fee	\$	1,935.83
28/06/2021	CS Legal	Debt recovery services - on charged	\$	121.00
28/06/2021	CSE Crosscom Pty Ltd	Installation of vehicle mounted two way radios	\$	9,878.00
28/06/2021	CSP Group Pty Ltd	Plant repairs and maintenance - Depot	\$	1,352.00
30/06/2021	Cundall	Design advisory meeting fee	\$	440.00
28/06/2021	Curate Arts Incorporated	Cultural kickstart grant - recycle instrument workshop series	\$	3,715.00
30/06/2021	CVP Electrical Co	Pool pump repairs - BPLC	\$	232.85
18/06/2021	D Dama	Fitness instructor fees	\$	56.84
28/06/2021	D Dama	Fitness instructor fees	\$	56.84
30/06/2021	D Dama	Fitness instructor fees	\$	170.52
22/06/2021	Dale Alcock Homes Pty Ltd	Refund of infrastructure bond	\$	1,000.00

Page 4 of 16

Date	Payee	Description	Amount
18/06/2021	Danica Zuks Photography	Photographic services - various events	\$ 1,100.00
30/06/2021	Danica Zuks Photography	Photographic services - The Pickle District	\$ 1,433.75
18/06/2021	Daniel Bullen	Fitness instructor fees (eight months)	\$ 3,695.72
30/06/2021	DDLS Australia Pty Ltd	Staff training - Microsoft administrator course	\$ 3,520.00
28/06/2021	De.Mem-Capic Pty Ltd	Water treatment services - BPLC	\$ 211.20
30/06/2021	Department of Finance	Landlord lease incentive contribution for 246 Vincent Street - second instalment	\$ 586,666.66
18/06/2021	Department of Fire and Emergency Services (DFES)	Emergency services levy - 4th quarter 2020/21	\$ 684,076.06
18/06/2021	Department of Mines, Industry Regulation and Safety	Building services levy collection	\$ 19,050.24
28/06/2021	Department of Transport	Vehicle ownership searches	\$ 3,359.20
30/06/2021	Department of Transport	Reimbursement of overpaid grant instalment	\$ 6,590.65
01/06/2021	Depot Social Club	Payroll deduction	\$ 56.00
28/06/2021	Depot Social Club	Payroll deduction	\$ 56.00
08/06/2021	Devco Builders	Maintenance and repairs - various locations	\$ 15,109.63
18/06/2021	Devco Builders	Maintenance and repairs - various locations	\$ 63,729.87
22/06/2021	Devco Builders	Maintenance and repairs - Parry Street	\$ 677.41
28/06/2021	Devco Builders	Maintenance and repairs - various locations	\$ 161,586.40
30/06/2021	Devco Builders	Maintenance and repairs - various locations	\$ 69,957.70
28/06/2021	Diversus	Mega Promapp process creation workshop	\$ 1,716.00
18/06/2021	Domus Nursery	Supply of plants	\$ 1,630.20
30/06/2021	Donegan Enterprises Pty Ltd	Playground repairs, maintenance and safety inspections - various locations	\$ 1,529.00
28/06/2021	Downer EDI Engineering Power Pty Ltd	CCTV repairs and maintenance - various locations	\$ 2,984.12
30/06/2021	Downer EDI Engineering Power Pty Ltd	Intercom and fibre installation - Depot	\$ 17,854.82
08/06/2021	E Campello	Expense reimbursement - catering for training event and parking	\$ 54.96
28/06/2021	Eastside Concrete Contracting	Kerbing services - various locations	\$ 14,069.22
30/06/2021	Eastside Concrete Contracting	Kerbing services - various locations	\$ 3,598.49
28/06/2021	EcoAdvance	Consultancy services - solar photovoltaic project	\$ 1,158.30
28/06/2021	Element Advisory Pty Ltd	Community engagement panel - partial phase two	\$ 4,142.22
28/06/2021	Ellenby Tree Farm Pty Ltd	Supply of plants and trees	\$ 643.50
30/06/2021	Ellenby Tree Farm Pty Ltd	Supply of plants and trees	\$ 1,402.50
18/06/2021	Elliotts Irrigation Pty Ltd	Reticulation repairs and maintenance - various locations	\$ 437.16
28/06/2021	Elliotts Irrigation Pty Ltd	Reticulation repairs and maintenance - various locations	\$ 145.60
30/06/2021	Elliotts Irrigation Pty Ltd	Reticulation repairs and maintenance - various locations	\$ 3,356.37
08/06/2021	Enviroblast Cannington	Pressure cleaning services	\$ 8,661.40
18/06/2021	Enviroblast Cannington	Pressure cleaning services	\$ 12,537.80
28/06/2021	Enviroblast Cannington	Pressure cleaning services	\$ 8,863.36
08/06/2021	Environmental Health Australia (WA) Inc	Purchase of satchels for health officers	\$ 105.00
28/06/2021	Environmental Health Australia (WA) Inc	Annual subscription - FoodSafe online	\$ 550.00
18/06/2021	EnvisionWare Pty Ltd	Annual software renewal	\$ 1,250.23
30/06/2021	Ergoworx	Supply of flip top table - Library	\$ 538.01

Page 5 of 16

Date	Payee	Description	Am	ount
30/06/2021	Expo Signage and Digital Pty Ltd	Printing services - witness complaint booklets	\$	293.70
30/06/2021	Exteria	Supply of bench and sports table setting - Depot	\$	2,746.70
18/06/2021	FE Technologies Pty Ltd	Annual maintenance - Circulation assist	\$	495.00
08/06/2021	Flex Fitness Equipment	Supply of fitness equipment - BPLC	\$	1,570.00
30/06/2021	Flex Fitness Equipment	Supply of fitness equipment - BPLC	\$	80.96
18/06/2021	Flexi Staff Pty Ltd	Temporary staff - various departments	\$	38,080.38
28/06/2021	Flexi Staff Pty Ltd	Temporary staff - various departments	\$	24,464.88
30/06/2021	Flexi Staff Pty Ltd	Temporary staff - various departments	\$	39,051.33
18/06/2021	Flick Anticimex Pty Ltd	Pest control services - various locations	\$	957.00
28/06/2021	Flick Anticimex Pty Ltd	Pest control services - various locations	\$	9,927.26
30/06/2021	Flick Anticimex Pty Ltd	Pest control services - various locations	\$	1,791.84
18/06/2021	Focus Networks	Manage corporate WiFi, firewall and onsite managed network support	\$	12,603.47
22/06/2021	Focus Networks	Manage corporate WiFi, firewall and onsite managed network support	\$	1,072.85
28/06/2021	Focus Networks	Manage corporate WiFi, firewall and onsite managed network support	\$	10,075.25
22/06/2021	Ford Building Company	Refund of infrastructure bond	\$	2,000.00
18/06/2021	G Edwards	Fitness instructor fees	\$	113.68
28/06/2021	G Edwards	Fitness instructor fees	\$	113.68
30/06/2021	G Edwards	Fitness instructor fees	\$	113.68
30/06/2021	G Godoy	Part refund of Beatty Park Leisure Centre fees	\$	55.45
30/06/2021	Galvins Plumbing Supplies	Plumbing supplies - Depot	\$	2,163.94
28/06/2021	Garrards Pty Ltd	Supply of rat bait	\$	215.64
18/06/2021	Giant Autos (1997) Pty Ltd	Vehicle service and repairs	\$	2,096.10
22/06/2021	Giant Autos (1997) Pty Ltd	Vehicle service and repairs	\$	1,366.00
30/06/2021	Giant Autos (1997) Pty Ltd	Vehicle service and repairs	\$	537.00
30/06/2021	Graffiti Force Pty Ltd	Graffiti removal services - The Ever and Ever Mural by Georgia Hill	\$	1,446.00
30/06/2021	Great Lakes Community Resources	Street goods collection services	\$	3,284.60
30/06/2021	Green Gurus	Environmental grant - Wylie Place community garden	\$	2,000.00
18/06/2021	Gymcare	Gym equipment repairs and maintenance - BPLC	\$	7,052.57
28/06/2021	Gymcare	Gym equipment repairs and maintenance - BPLC	\$	1,666.19
18/06/2021	H Hao	Refund of infrastructure bond	\$	275.00
28/06/2021	H Hao	Crossover subsidy	\$	395.00
30/06/2021	H Nicholls	Refund of infrastructure bond	\$	750.00
22/06/2021	H Skantzos	Part refund of Beatty Park Leisure Centre fees	\$	458.49
18/06/2021	Halytech Pty Ltd	Supply and installation of illuminator control systems - various locations	\$	11,376.20
18/06/2021	Hans Andresen	Banner removal - Scarborough Beach Road/Fitzgerald Street	\$	1,782.00
22/06/2021	Hays Specialist Recruitment (Australia) Pty Ltd	Recruitment fee	\$	5,841.31
01/06/2021	Health Insurance Fund of WA	Payroll deduction	\$	268.80
28/06/2021	Health Insurance Fund of WA	Payroll deduction	\$	268.80
28/06/2021	Holcim (Australia) Pty Ltd	Concrete supplies	\$	3,248.30

Page 6 of 16

Date	Payee	Description	Amo	ount
28/06/2021	Hotchkin Hanly	Deed of settlement and release - Leederville Gardens trust	\$	2,035.00
30/06/2021	HVT Constructions Pty Ltd	Refund of infrastructure bond	\$	1,800.00
30/06/2021	I D Lu	Refund for double charge of Seniors outing	\$	68.00
22/06/2021	Ian Collins Homes Pty Ltd	Refund of infrastructure bond	\$	4,500.00
28/06/2021	Image Extra	Supply of flexible bollard - Depot	\$	605.00
30/06/2021	Imagesource Digital Solutions	Printing services - BPLC	\$	1,694.00
30/06/2021	Infocouncil Pty Ltd	Annual licence and support fee	\$	19,893.50
08/06/2021	Initial Hygiene	Sharps disposal services - April 21	\$	812.54
18/06/2021	Initial Hygiene	Sharps disposal services - May 21	\$	812.54
08/06/2021	Innovations Catering	Catering for City event - Council	\$	595.00
18/06/2021	Innovations Catering	Catering for City events - Council and workshops	\$	1,531.00
28/06/2021	Innovations Catering	Catering for City event - Council	\$	595.00
30/06/2021	Insight Enterprises Australia Pty Ltd	Subscription - Trend Micro security and health check	\$	21,965.68
30/06/2021	Instant Windscreens	Supply and fit windscreen	\$	255.00
18/06/2021	Institute of Public Administration Australia WA	Corporate membership	\$	1,815.00
28/06/2021	IRIS Consulting Group Pty Ltd	Staff training - Records management	\$	605.00
28/06/2021	Isubscribe Pty Ltd	Library magazine subscriptions	\$	985.83
18/06/2021	Izra	Workshop - Youth forum	\$	485.00
08/06/2021	J & K Hopkins	Office furniture supplies - Community Centre	\$	1,755.00
18/06/2021	J & K Hopkins	Office furniture supplies - Depot	\$	538.00
28/06/2021	J & K Hopkins	Office furniture supplies - Depot	\$	1,735.00
30/06/2021	J A Moss	Crossover subsidy	\$	490.00
30/06/2021	J B Yun	Part refund of Beatty Park Leisure Centre fees	\$	61.20
22/06/2021	J Carey	Part refund of Beatty Park Leisure Centre fees	\$	212.50
30/06/2021	J R Morcombe	Part refund of Beatty Park Leisure Centre fees	\$	302.42
18/06/2021	J Radanovich	Rates refund - due to overpayment	\$	28.65
30/06/2021	J Ridgewell	Refund of parking permit	\$	180.00
18/06/2021	Janet Verburg	Fitness instructor fees	\$	407.36
18/06/2021	JBA Surveys	Surveying services - Melrose Street	\$	2,728.00
28/06/2021	Jessica Wyld Photography Pty Ltd	Photography services - Seniors events	\$	1,562.00
18/06/2021	K Grant	Fitness instructor fees	\$	560.00
30/06/2021	K Grant	Fitness instructor fees	\$	280.00
18/06/2021	K Harcus	Fitness instructor fees	\$	540.00
28/06/2021	K Harcus	Fitness instructor fees	\$	360.00
30/06/2021	K Harcus	Fitness instructor fees	\$	720.00
30/06/2021	K Korjus	Part refund of Beatty Park Leisure Centre fees	\$	55.45
28/06/2021	K L Haigh	Part refund of dog registration	\$	30.00
18/06/2021	K M Allen	Expense reimbursement - Youth engagement summit	\$	130.95
22/06/2021	K P Campbell	Part refund of dog registration	\$	30.00

Page 7 of 16

Date	Payee	Description	Ame	ount
30/06/2021	K Palliser	Part refund of Beatty Park Leisure Centre fees	\$	86.40
30/06/2021	K Roach	Fitness instructor fees	\$	56.84
30/06/2021	K Stone	Refund for incorrect parking charges	\$	63.20
28/06/2021	Kelyn Training Services	Traffic management training - Parks	\$	2,250.00
30/06/2021	Kennards Hire	Hire of temporary fencing - Lindsay Street	\$	328.00
28/06/2021	Kestral Computing Pty Ltd	Phoenix annual licence and support fee	\$	27,060.00
08/06/2021	Kleen West Distributors	Graffiti removal supplies	\$	2,882.00
30/06/2021	Kleen West Distributors	Cleaning supplies - degreaser	\$	860.64
28/06/2021	Kleenheat Gas	Forklift gas supplies - Depot	\$	290.88
28/06/2021	Knot Just Cords	Winter wellness macrame workshop	\$	240.00
18/06/2021	Komatsu Australia Pty Ltd	Plant repairs and maintenance	\$	1,436.26
28/06/2021	Kone Elevators Pty Ltd	Lift service fees - various locations	\$	1,995.87
28/06/2021	Konica Minolta Business Solutions Australia Pty Ltd	Copy costs - various departments	\$	2,739.78
22/06/2021	Koori Kids Pty Limited	Contribution - NAIDOC week school initiative 2021	\$	450.00
18/06/2021	Kott Gunning	Legal services - compliance matter	\$	207.68
18/06/2021	KS Black Pty Ltd	Supply and install electrical cabinet - Kyilla Park	\$	15,840.00
18/06/2021	KS Black Pty Ltd	Bore readings for annual report	\$	3,646.50
18/06/2021	KS Black Pty Ltd	Electrical works - Robertson Park bore	\$	429.00
30/06/2021	KS Black Pty Ltd	Bore/pump maintenance and electrical works - various locations	\$	22,727.10
28/06/2021	L J Sharp	Fitness instructor fees	\$	56.84
30/06/2021	L Liu	Part refund of Beatty Park Leisure Centre fees	\$	25.92
22/06/2021	L Mattes	Part refund of Beatty Park Leisure Centre fees	\$	276.80
30/06/2021	L McKelvey	Refund of infrastructure bond	\$	1,500.00
01/06/2021	L.G.R.C.E.U.	Payroll deduction	\$	20.50
28/06/2021	L.G.R.C.E.U.	Payroll deduction	\$	20.50
18/06/2021	Landgate	Gross rental valuations for interims	\$	527.18
28/06/2021	Landgate	Gross rental valuations for interims; land enquiries	\$	150.93
30/06/2021	Landgate	Gross rental valuations for interims	\$	224.86
18/06/2021	Leederville Foods Pty Ltd	Catering for City event - Workshop	\$	916.45
22/06/2021	Leederville Square Partnership	COV contribution to Leederville Laneway upgrade	\$	85,694.40
28/06/2021	Leederville Square Partnership	Supply and install retractable bollard - Vincent Street	\$	1,998.15
18/06/2021	Leederville Toy Library Inc	Environmental grant 2021-Community movie	\$	2,000.00
18/06/2021	Leo Heaney Pty Ltd	Street tree watering and pruning services - various locations	\$	12,936.00
28/06/2021	Leo Heaney Pty Ltd	Street tree watering and pruning services - various locations	\$	22,464.81
30/06/2021	Leo Heaney Pty Ltd	Street tree watering and pruning services - various locations	\$	8,184.00
18/06/2021	Les Mills Asia Pacific	Licence fees for fitness classes	\$	1,596.96
18/06/2021	LGISWA	Performance based adjustment 30.6.19 - 30.6.20	\$	73,643.90
28/06/2021	Light Application Pty Ltd	Programming - North Perth Common lights	\$	275.00
28/06/2021	Lighting Options Australia Pty Ltd	Programming - Update Beaufort Street sign content	\$	220.00

Page 8 of 16

Item 11.3- Attachment 1

Date	ecialists ecialists orated ent Planners Association ments	Line marking services - various locations Line marking services - various locations Line marking services - various locations Organisational membership Staff training - Incentivising quality outcomes Temporary staff - Building	\$ \$ \$ \$	6,925.49 7,187.29 16,326.68
30/06/2021 Line Marking Spe 18/06/2021 Linkwest Incorpo 30/06/2021 Local Governme 28/06/2021 LO-GO Appointm 30/06/2021 Luke Riley Creat 28/06/2021 M Aitken 30/06/2021 M G Jajko 28/06/2021 M G Jajko 28/06/2021 M G Jajko 30/06/2021 M G Jajko 30/06/2021 M Hawthorne 18/06/2021 M Hawthorne 18/06/2021 M Slater 28/06/2021 M Slater 28/06/2021 M Slater 30/06/2021 MA. Lalli & Asso 28/06/2021 Mackay Urban D 30/06/2021 Main Roads WA 28/06/2021 Major Motors Pty 30/06/2021 Major Motors Pty 30/06/2021 Marketforce Pty 18/06/2021 Marketforce Pty 128/06/2021 Marketforce Pty 18/06/2021 Massey's Herd	ecialists orated ent Planners Association ments	Line marking services - various locations Organisational membership Staff training - Incentivising quality outcomes	\$	16,326.68
18/06/2021 Linkwest Incorpo 30/06/2021 Local Governme 28/06/2021 LUke Riley Creat 28/06/2021 M Aitken 30/06/2021 M G Jajko 28/06/2021 M G Jajko 28/06/2021 M G Jajko 30/06/2021 M G Jajko 30/06/2021 M G Jajko 28/06/2021 M G Jajko 28/06/2021 M Hawthorne 18/06/2021 M L Humich 30/06/2021 M Slater 28/06/2021 M Slater 28/06/2021 M Slater 30/06/2021 M Slater 30/06/2021 M Slater 30/06/2021 M Slater 30/06/2021 MA. Lalli & Asso 28/06/2021 Mackay Urban D 30/06/2021 Major Motors Pty 30/06/2021 Major Motors Pty 30/06/2021 Major Motors Pty 30/06/2021 Marketforce Pty I 28/06/2021 Marketforce Pty I 28/06/2021 Marketforce Pty I 28/06/2021 Marketforce Pty I 30/06/2021 Massey's Herd	orated ent Planners Association ments	Organisational membership Staff training - Incentivising quality outcomes	\$	
30/06/2021 Local Governme 28/06/2021 LO-GO Appointn 30/06/2021 Luke Riley Creat 28/06/2021 M Aitken 30/06/2021 M De Mamiel 18/06/2021 M G Jajko 28/06/2021 M G Jajko 30/06/2021 M G Jajko 28/06/2021 M Hawthorne 18/06/2021 M Hawthorne 18/06/2021 M Slater 30/06/2021 M Slater 28/06/2021 M Slater 30/06/2021 M Slater 30/06/2021 M Slater 30/06/2021 M Slater 30/06/2021 MA. Lalli & Asso 28/06/2021 Mackay Urban D 30/06/2021 Mackay Urban D 30/06/2021 Main Roads WA 28/06/2021 Major Motors Pty 30/06/2021 Major Motors Pty 30/06/2021 Marketforce Pty I 28/06/2021 Marketforce Pty I 28/06/2021 Marketforce Pty I 28/06/2021 Marketforce Pty I 30/06/2021 Massey's Herd	ent Planners Association ments	Staff training - Incentivising quality outcomes		
28/06/2021 LO-GO Appointm 30/06/2021 Luke Riley Creat 28/06/2021 M Aitken 30/06/2021 M De Mamiel 18/06/2021 M G Jajko 28/06/2021 M G Jajko 30/06/2021 M G Jajko 28/06/2021 M Hawthorne 18/06/2021 M Hawthorne 18/06/2021 M L Humich 30/06/2021 M Slater 28/06/2021 M Slater 28/06/2021 M Slater 30/06/2021 M Slater 30/06/2021 M Slater 30/06/2021 MA. Lalli & Asso 28/06/2021 Mackay Urban D 30/06/2021 Main Roads WA 28/06/2021 Major Motors Pty 30/06/2021 Major Motors Pty 30/06/2021 Marketforce Pty I 28/06/2021 Marketforce Pty I 28/06/2021 Marketforce Pty I 28/06/2021 Marketforce Pty I 30/06/2021 Massey's Herd	ments		\$	485.00
30/06/2021 Luke Riley Creat 28/06/2021 M Aitken 30/06/2021 M De Mamiel 18/06/2021 M G Jajko 28/06/2021 M G Jajko 30/06/2021 M G Jajko 30/06/2021 M G Jajko 28/06/2021 M Hawthorne 18/06/2021 M L Humich 30/06/2021 M Slater 28/06/2021 M Slater 30/06/2021 MA. Lalli & Asso 28/06/2021 Mackay Urban D 30/06/2021 Main Roads WA 28/06/2021 Major Motors Pty 30/06/2021 Major Motors Pty 30/06/2021 Marketforce Pty I 28/06/2021 Marketforce Pty I 28/06/2021 Marketforce Pty I 30/06/2021 Massey's Herd		Temporary staff - Building		85.00
28/06/2021 M Aitken 30/06/2021 M De Mamiel 18/06/2021 M G Jajko 28/06/2021 M G Jajko 30/06/2021 M G Jajko 30/06/2021 M G Jajko 28/06/2021 M G Jajko 28/06/2021 M Hawthorne 18/06/2021 M L Humich 30/06/2021 M Slater 28/06/2021 M Slater 30/06/2021 M Slater 30/06/2021 M Slater 30/06/2021 M Slater 30/06/2021 MA. Lalli & Asso 28/06/2021 Mackay Urban D 30/06/2021 Main Roads WA 28/06/2021 Major Motors Pty 30/06/2021 Major Motors Pty 28/06/2021 Marketforce Pty I 28/06/2021 Marketforce Pty I 28/06/2021 Marketforce Pty I 30/06/2021 Massey's Herd	tive	Temperary stair Ballaling	\$	2,830.58
30/06/2021 M De Mamiel 18/06/2021 M G Jajko 28/06/2021 M G Jajko 30/06/2021 M G Jajko 28/06/2021 M G Jajko 28/06/2021 M G Jajko 28/06/2021 M Hawthorne 18/06/2021 M L Humich 30/06/2021 M Slater 28/06/2021 M Slater 30/06/2021 M Slater 30/06/2021 M Slater 30/06/2021 MA. Lalli & Asso 28/06/2021 Mackay Urban D 30/06/2021 Mackay Urban D 28/06/2021 Major Motors Pty 30/06/2021 Major Motors Pty 28/06/2021 Manheim Pty Ltd 18/06/2021 Marketforce Pty I 22/06/2021 Marketforce Pty I 28/06/2021 Marketforce Pty I 30/06/2021 Massey's Herd			\$	340.00
18/06/2021 M G Jajko 28/06/2021 M G Jajko 30/06/2021 M G Jajko 28/06/2021 M G Jajko 28/06/2021 M Hawthorne 18/06/2021 M L Humich 30/06/2021 M Slater 28/06/2021 M Slater 28/06/2021 M Slater 30/06/2021 M Slater 30/06/2021 MA. Lalli & Asso 28/06/2021 Mackay Urban D 30/06/2021 Mackay Urban D 30/06/2021 Major Motors Pty 30/06/2021 Major Motors Pty 28/06/2021 Manheim Pty Ltd 18/06/2021 Marketforce Pty I 22/06/2021 Marketforce Pty I 28/06/2021 Marketforce Pty I 30/06/2021 Massey's Herd		COVID-19 acquisitional arts grant - public art project	\$	5,000.00
28/06/2021 M G Jajko 30/06/2021 M G Jajko 28/06/2021 M Hawthorne 18/06/2021 M L Humich 30/06/2021 M Slater 28/06/2021 M Slater 28/06/2021 M Slater 30/06/2021 M Slater 30/06/2021 M Slater 30/06/2021 M Slater 30/06/2021 MA. Lalli & Asso 28/06/2021 Mackay Urban D 30/06/2021 Mackay Urban D 28/06/2021 Main Roads WA 28/06/2021 Major Motors Pty 30/06/2021 Major Motors Pty 28/06/2021 Manheim Pty Ltd 18/06/2021 Marketforce Pty I 22/06/2021 Marketforce Pty I 28/06/2021 Marketforce Pty I 30/06/2021 Massey's Herd		Refund of parking permit	\$	180.00
30/06/2021 M G Jajko 28/06/2021 M Hawthorne 18/06/2021 M L Humich 30/06/2021 M Slater 28/06/2021 M Slater 28/06/2021 M Slater 30/06/2021 M Slater 30/06/2021 M Slater 30/06/2021 M.A. Lalli & Asso 28/06/2021 Mackay Urban D 30/06/2021 Mackay Urban D 28/06/2021 Main Roads WA 28/06/2021 Major Motors Pty 30/06/2021 Major Motors Pty 28/06/2021 Manheim Pty Ltd 18/06/2021 Marketforce Pty 28/06/2021 Marketforce Pty 28/06/2021 Marketforce Pty 30/06/2021 Massey's Herd		Fitness instructor fees	\$	56.84
28/06/2021 M Hawthorne 18/06/2021 M L Humich 30/06/2021 M Slater 28/06/2021 M Slater 28/06/2021 M Slater 30/06/2021 M Slater 30/06/2021 M Slater 30/06/2021 M Slater 30/06/2021 M A. Lalli & Asso 28/06/2021 Mackay Urban D 30/06/2021 Mackay Urban D 28/06/2021 Main Roads WA 28/06/2021 Major Motors Pty 30/06/2021 Major Motors Pty 28/06/2021 Manheim Pty Ltd 18/06/2021 Marketforce Pty I 22/06/2021 Marketforce Pty I 28/06/2021 Marketforce Pty I 30/06/2021 Massey's Herd		Fitness instructor fees	\$	56.84
18/06/2021 M L Humich 30/06/2021 M Markovic 18/06/2021 M Slater 28/06/2021 M Slater 30/06/2021 M Slater 30/06/2021 M Slater 30/06/2021 M.A. Lalli & Asso 28/06/2021 Mackay Urban D 30/06/2021 Mackay Urban D 28/06/2021 Main Roads WA 28/06/2021 Major Motors Pty 30/06/2021 Major Motors Pty 28/06/2021 Manheim Pty Ltd 18/06/2021 Marketforce Pty I 22/06/2021 Marketforce Pty I 28/06/2021 Marketforce Pty I 30/06/2021 Massey's Herd		Fitness instructor fees	\$	56.84
30/06/2021 M Markovic 18/06/2021 M Slater 28/06/2021 M Slater 30/06/2021 M Slater 30/06/2021 M Slater 30/06/2021 M Slater 30/06/2021 M.A. Lalli & Asso 28/06/2021 Mackay Urban D 30/06/2021 Mackay Urban D 28/06/2021 Main Roads WA 28/06/2021 Major Motors Pty 30/06/2021 Major Motors Pty 28/06/2021 Manheim Pty Ltd 18/06/2021 Marketforce Pty I 22/06/2021 Marketforce Pty I 28/06/2021 Marketforce Pty I 30/06/2021 Massey's Herd		Refund for Seniors bus tour	\$	34.00
18/06/2021 M Slater 28/06/2021 M Slater 30/06/2021 M Slater 30/06/2021 M.A. Lalli & Asso 28/06/2021 Mackay Urban D 30/06/2021 Mackay Urban D 28/06/2021 Main Roads WA 28/06/2021 Major Motors Pty 30/06/2021 Major Motors Pty 28/06/2021 Manheim Pty Ltd 18/06/2021 Marketforce Pty I 22/06/2021 Marketforce Pty I 28/06/2021 Marketforce Pty I 30/06/2021 Massey's Herd	Fitness instructor fees		\$	568.40
28/06/2021 M Slater 30/06/2021 M Slater 30/06/2021 M.A. Lalli & Asso 28/06/2021 Mackay Urban D 30/06/2021 Mackay Urban D 28/06/2021 Main Roads WA 28/06/2021 Major Motors Pty 30/06/2021 Major Motors Pty 28/06/2021 Manheim Pty Ltd 18/06/2021 Marketforce Pty I 22/06/2021 Marketforce Pty I 28/06/2021 Marketforce Pty I 30/06/2021 Marketforce Pty I 30/06/2021 Marketforce Pty I 30/06/2021 Marketforce Pty I 30/06/2021 Massey's Herd	ovic Refund of parking permits		\$	360.00
30/06/2021 M Slater 30/06/2021 M.A. Lalli & Asso 28/06/2021 Mackay Urban D 30/06/2021 Mackay Urban D 28/06/2021 Main Roads WA 28/06/2021 Major Motors Pty 30/06/2021 Major Motors Pty 28/06/2021 Manheim Pty Ltd 18/06/2021 Marketforce Pty I 22/06/2021 Marketforce Pty I 28/06/2021 Marketforce Pty I 30/06/2021 Marketforce Pty I 30/06/2021 Marketforce Pty I 30/06/2021 Marketforce Pty I 8/06/2021 Massey's Herd	Slater Fitness instructor fees		\$	120.58
30/06/2021 M.A. Lalli & Asso 28/06/2021 Mackay Urban D 30/06/2021 Mackay Urban D 28/06/2021 Main Roads WA 28/06/2021 Major Motors Pty 30/06/2021 Major Motors Pty 28/06/2021 Manheim Pty Ltd 18/06/2021 Marketforce Pty I 22/06/2021 Marketforce Pty I 28/06/2021 Marketforce Pty I 30/06/2021 Marketforce Pty I 30/06/2021 Marketforce Pty I 18/06/2021 Massey's Herd		Fitness instructor fees		120.58
28/06/2021 Mackay Urban D 30/06/2021 Mackay Urban D 28/06/2021 Main Roads WA 28/06/2021 Major Motors Pty 30/06/2021 Major Motors Pty 28/06/2021 Manheim Pty Ltd 18/06/2021 Marketforce Pty I 22/06/2021 Marketforce Pty I 28/06/2021 Marketforce Pty I 30/06/2021 Marketforce Pty I 30/06/2021 Marketforce Pty I 18/06/2021 Marketforce Pty I 18/06/2021 Massey's Herd		Fitness instructor fees		60.29
30/06/2021 Mackay Urban D 28/06/2021 Main Roads WA 28/06/2021 Major Motors Pty 30/06/2021 Major Motors Pty 28/06/2021 Manheim Pty Ltd 18/06/2021 Marketforce Pty I 22/06/2021 Marketforce Pty I 28/06/2021 Marketforce Pty I 30/06/2021 Marketforce Pty I 18/06/2021 Massey's Herd	ociates	Structural inspection - Loftus Community Centre	\$	825.00
28/06/2021 Main Roads WA 28/06/2021 Major Motors Pty 30/06/2021 Major Motors Pty 28/06/2021 Manheim Pty Ltd 18/06/2021 Marketforce Pty I 22/06/2021 Marketforce Pty I 28/06/2021 Marketforce Pty I 30/06/2021 Marketforce Pty I 18/06/2021 Massey's Herd	esign	Design advisory meeting fee	\$	440.00
28/06/2021 Major Motors Pty 30/06/2021 Major Motors Pty 28/06/2021 Manheim Pty Ltd 18/06/2021 Marketforce Pty I 22/06/2021 Marketforce Pty I 28/06/2021 Marketforce Pty I 30/06/2021 Marketforce Pty I 18/06/2021 Massey's Herd	esign	Design advisory meeting fee	\$	440.00
30/06/2021 Major Motors Pty 28/06/2021 Manheim Pty Ltd 18/06/2021 Marketforce Pty 22/06/2021 Marketforce Pty 28/06/2021 Marketforce Pty 30/06/2021 Marketforce Pty 18/06/2021 Massey's Herd		Line marking and sign installation - Fitzgerald/Chelmsford Street	\$	4,336.34
28/06/2021 Manheim Pty Ltd 18/06/2021 Marketforce Pty 22/06/2021 Marketforce Pty 28/06/2021 Marketforce Pty 30/06/2021 Marketforce Pty 18/06/2021 Massey's Herd	y Ltd	Truck repairs and maintenance	\$	1,219.70
28/06/2021 Manheim Pty Ltd 18/06/2021 Marketforce Pty 22/06/2021 Marketforce Pty 28/06/2021 Marketforce Pty 30/06/2021 Marketforce Pty 18/06/2021 Massey's Herd	y Ltd	Truck repairs and maintenance	\$	4,878.49
22/06/2021 Marketforce Pty 28/06/2021 Marketforce Pty 30/06/2021 Marketforce Pty 18/06/2021 Massey's Herd	t	Towing services	\$	341.00
22/06/2021 Marketforce Pty I 28/06/2021 Marketforce Pty I 30/06/2021 Marketforce Pty I 18/06/2021 Massey's Herd		Advertising services - various departments	\$	780.17
28/06/2021 Marketforce Pty 30/06/2021 Marketforce Pty 18/06/2021 Massey's Herd		Advertising services - various departments	\$	539.55
30/06/2021 Marketforce Pty I 18/06/2021 Massey's Herd	Ltd	Advertising services - various departments	\$	9,306.48
		Vidoegraphy services - FOGO videos	\$	12,359.60
28/06/2021 Massey's Herd		Milk supplies - Depot	\$	420.75
		Milk supplies - Depot	\$	461.55
30/06/2021 Mastec Australia			\$	1,634.60
08/06/2021 Max Wax Auto D		Vehicle detailing services		65.00
	x Wax Auto Detailing Vehicle detailing services		\$ \$	65.00
	axima Group Training School based trainees - Apprenticeship Cert II in business		\$	579.82
22/06/2021 Maxima Group T	-	School based trainees - Apprenticeship Cert II in business		552.20
28/06/2021 Maxima Group T				566.02
30/06/2021 Maxima Group T		School based trainees - Apprenticeship Cert II in business	\$ \$	179.47
15/06/2021 Mayor E Cole				7,875.25

Page 9 of 16

Date	Payee	Description	Amo	mount	
30/06/2021	McLeods Barristers & Solicitors	Legal services - BPLC cafe lease & change of name for Margaret Kindergarten	\$	2,897.14	
01/06/2021	Mercer Spectrum	Superannuation	\$	2,384.38	
28/06/2021	MessageMedia	SMS integrating for Phoenix	\$	110.44	
18/06/2021	Metal Artwork Creations	Supply of staff name badges - various departments	\$	152.96	
28/06/2021	Metal Artwork Creations	Supply of staff name badges - various departments	\$	64.68	
18/06/2021	Metro Count	Supply of traffic data collection equipment	\$	1,280.40	
08/06/2021	Minchin & Sims Pty Ltd	Refund of infrastructure bond	\$	1,000.00	
18/06/2021	Mindarie Regional Council	Processable and non processable waste	\$	53,673.54	
22/06/2021	Mindarie Regional Council	Processable and non processable waste	\$	41,618.31	
28/06/2021	Mindarie Regional Council	Processable and non processable waste	\$	96,344.97	
30/06/2021	Mindarie Regional Council	Non processable waste	\$	1,265.06	
30/06/2021	Mindful Homes Pty Ltd	Refund of infrastructure bond		5,000.00	
18/06/2021	Modus Australia	Supply of custom toilet - Banks Reserve	\$	495.00	
18/06/2021	Moore Australia (WA) Pty Ltd	Staff training - 2021 Financial reporting workshop	\$	1,925.00	
18/06/2021	Mount Hawthorn Primary School	Environmental grant 2021 - recycling and worm farm initiatives	\$	1,820.00	
30/06/2021	My Best Friend Veterinary Centre	Vet services	\$	1,434.00	
18/06/2021	My Ride Perth Central	Supply of helmet - Ranger	\$	69.95	
08/06/2021	N Kumar	Distribution services - 17000 group consultation flyers	\$	1,513.00	
28/06/2021	N Kumar	Distribution services - 1000 Hyde Park parking restriction flyers and 17000		,	
		waste collection flyers	\$	1,612.00	
30/06/2021	N Mondia	Refund of infrastructure bond	\$	750.00	
08/06/2021	N O'Shea	Part refund of dog registration	\$	15.00	
22/06/2021	N Wilson-Smith	Part refund of Beatty Park Leisure Centre fees	\$	440.01	
30/06/2021	Natural Area Holdings Pty Ltd	Weed control - Banks Reserve/Tony Di Scerno	\$	3,879.81	
18/06/2021	Naturalis Spring Water	Bottled spring water supplies - Customer service	\$	64.80	
30/06/2021	NESKAA Technologies Pty Ltd	Microsoft project online automation proof of concept	\$	3,300.00	
08/06/2021	Nightlife Music Pty Ltd	Crowd DJ and hire of audio/video equipment - BPLC	\$	518.77	
30/06/2021	Nightlife Music Pty Ltd	Crowd DJ and hire of audio/video equipment - BPLC	\$	518.77	
28/06/2021	Node1 Internet	Fixed wireless internet charges	\$	189.00	
18/06/2021	Noma Pty Ltd	Design advisory meeting and consultancy fees	\$	1,100.00	
28/06/2021	Noma Pty Ltd	Design advisory meeting fee	\$	550.00	
28/06/2021	Northsands Resources	Sand supplies	\$	220.28	
30/06/2021	Northsands Resources	Resources Construction waste disposal services \$		6,217.20	
30/06/2021	NovoFit WA Pty Ltd Gym equipment repairs - BPLC		\$	756.45	
18/06/2021	NVMS Pty Ltd	Staff training - Local Government environmental noise course		2,255.00	
18/06/2021	Objective Corporation Limited	Software licences and maintenance - Trapeze		13,750.00	
30/06/2021	O'Brien Harrop Access	Disability access consultancy - Litis Stadium	\$	6,534.00	
18/06/2021	Officeworks Ltd	Office supplies and consumables	\$	766.30	
28/06/2021			\$	232.13	

Page 10 of 16

Date	Payee	Description	Amount	
30/06/2021	Officeworks Ltd	Office supplies and consumables	\$	1,103.05
28/06/2021	Opal Australian Paper	Supply of envelopes	\$	675.84
30/06/2021	Opal Australian Paper	Supply of envelopes	\$	383.24
18/06/2021	Optus Billing Services Pty Ltd	Purchase of City handsets for Rangers	\$	29,220.02
28/06/2021	Optus Billing Services Pty Ltd	Telephone and internet charges - various locations	\$	2,714.31
28/06/2021	Otis Elevator Company Pty Ltd	Lift maintenance - Admin	\$	2,357.74
30/06/2021	OverDrive Inc	Digital eBooks, audio books, music and videos - Library	\$	9,000.00
22/06/2021	P Crugnale	Refund of infrastructure bond	\$	750.00
22/06/2021	P Hood	Refund of infrastructure bond	\$	500.00
22/06/2021	P Reid	Part refund of Beatty Park Leisure Centre fees	\$	885.75
28/06/2021	Parker Black & Forrest Pty Ltd	Hardware supplies - BPLC	\$	209.33
30/06/2021	Parks and Leisure Australia	WA Leisure and social planning conference	\$	924.00
28/06/2021	Paula Hart	COVID-19 acquisitional arts grant - public art project		3,850.00
18/06/2021	PeopleSense by Altius	eopleSense by Altius Counselling services		825.00
28/06/2021	PeopleSense by Altius			2,626.80
28/06/2021	Perth Coffee Express	Catering for City event - staff event	\$	352.50
30/06/2021	Perth Dishwashers	Dishwasher repairs - various COV locations	\$	603.90
18/06/2021	Perth Sail Shades & Umbrellas	Remove and store sail shades for the winter - BPLC	\$	275.00
17/06/2021	Perth Stem Association Incorporated	Youth development grant	\$	750.00
08/06/2021	Pitney Bowes Australia Pty Ltd	Seal bottles for letter folding machine	\$	148.50
28/06/2021	Pizzetta Bar	Catering for City event - staff event	\$	180.00
18/06/2021	Plastic Free Foundation	Annual membership	\$	2,200.00
28/06/2021	PLE Computers	Extension cable for camera	\$	7.00
28/06/2021	Poolshop Online Pty Ltd	Pool chemicals - BPLC	\$	2,541.00
28/06/2021	PPG Industries Australia Pty Ltd	Graffiti removal supplies	\$	1,673.47
08/06/2021	Print and Sign Co	Printing services - BPLC swim school signs	\$	319.00
18/06/2021	Print and Sign Co	Printing services - various departments	\$	9,856.22
22/06/2021	Print and Sign Co	Printing services - various departments	\$	1,175.67
28/06/2021	Print and Sign Co	Printing services - various departments	\$	8,313.86
30/06/2021	Print and Sign Co	Printing services - various departments	\$	4,687.06
28/06/2021	Pro Turf Services	Plant repairs and maintenance	\$	1,593.79
18/06/2021	Professional Tree Surgeons	Tree pruning and removal services - various locations	\$	14,599.75
28/06/2021	Professional Tree Surgeons Tree pruning and removal services - various locations		\$	11,230.50
30/06/2021	Professional Tree Surgeons Tree pruning and removal services - various locations		\$	10,054.00
30/06/2021	Proficiency Group Pty Ltd	Information management and ICT support service	\$	220.00
08/06/2021	Programmed Integrated Workforce Ltd	Temporary staff - various departments	\$	5,405.28
18/06/2021	Programmed Integrated Workforce Ltd	Temporary staff - various departments	\$	7,802.92
22/06/2021	Programmed Integrated Workforce Ltd	Temporary staff - Engineering	\$	4,067.64
28/06/2021	Programmed Integrated Workforce Ltd	Temporary staff - Parks	\$	4,357.82
		Page 11 of 16		1,007.02

Page 11 of 16

Date	Payee	Description	Amo	ount	
30/06/2021	Programmed Integrated Workforce Ltd	Temporary staff - various departments		2,597.61	
22/06/2021	Programmed Skilled Workforce Limited	Temporary staff - Engineering	\$	5,327.04	
28/06/2021	Programmed Skilled Workforce Limited	Temporary staff - Engineering	\$	2,583.23	
18/06/2021	Protector Fire Services Pty Ltd	Fire equipment maintenance - BPLC	\$	286.00	
28/06/2021	Protector Fire Services Pty Ltd	Fire equipment maintenance - various locations	\$	220.00	
30/06/2021	Protector Fire Services Pty Ltd	Fire equipment maintenance - various locations	\$	10,598.07	
18/06/2021	Quality Press	Printing services - window decals	\$	94.89	
22/06/2021	QuickMail	Printing and mail out service - 40 Frame Court	\$	6,349.78	
18/06/2021	R E Andrews	Rates refund - due to overpayment	\$	21.52	
08/06/2021	R Johnson	Local History event - speaker on Spanish influenza	\$	350.00	
30/06/2021	R King	Part refund of Beatty Park Leisure Centre fees	\$	86.55	
28/06/2021	R McCreary	Part refund of Beatty Park Leisure Centre fees	\$	44.10	
18/06/2021	R Sanders	Vehicle repairs	\$	220.00	
18/06/2021	Rada & Neso Services Cleaning services - BPLC		\$	9,600.00	
18/06/2021	Raymond Lesley Espinos Fitness instructor fees		\$	738.92	
08/06/2021	Rayner Real Estate Rates refund - due to overpayment		\$	1,470.81	
30/06/2021	REALMstudios Pty Ltd	ALMstudios Pty Ltd Design advisory meeting fees		880.00	
08/06/2021	Redimed Pty Ltd Employee medical services		\$	786.50	
22/06/2021	Redimed Pty Ltd Employee medical services		\$	335.50	
28/06/2021	Redimed Pty Ltd Employee medical services		\$	192.50	
30/06/2021	Redimed Pty Ltd	Employee medical services	\$	312.60	
28/06/2021	Regents Commercial	Variable outgoings - Barlee Street car park	\$	340.81	
28/06/2021	Renew Property Maintenance	Clearing rights of way and tipping fees - various locations	\$	6,017.00	
18/06/2021	Repair Cafe Perth Incorporated	Environmental grant 2021 - Repair Café sessions	\$	1,500.00	
28/06/2021	Repco	Auto part supplies	\$	29.70	
18/06/2021	Respoke	Design of 'Containers for change' project - Beaufort Street and William Street			
		place plans	\$	3,091.00	
18/06/2021	Revelation Perth International Film Festival Inc.	CoV short film competition 2021 - 2nd instalment	\$	17,600.00	
18/06/2021	Richard Harrison	Bee removal services - Clieveden Street	\$	150.00	
18/06/2021	Riskwest	Fraud and corruption training courses	\$	14,803.80	
28/06/2021	Riskwest	Professional fees - Business continuity review	\$	9,407.20	
18/06/2021	Roadline Removal (WA)	Line marking removal services - various locations	\$	1,155.00	
28/06/2021	Roadline Removal (WA) Line marking removal services - Newcastle/Strathcona Street		\$	495.00	
08/06/2021	RPG Auto Electrics Plant repairs and maintenance		\$	978.23	
18/06/2021	RPG Auto Electrics Plant repairs and maintenance		\$	977.19	
28/06/2021	RPG Auto Electrics Plant repairs and maintenance		\$	2,085.38	
30/06/2021	RPG Auto Electrics	Plant repairs and maintenance	\$	4,571.72	
30/06/2021	Russell Brooks Building	Refund of infrastructure bond	\$	1,000.00	
30/06/2021	S J Allison	Part refund of dog registration	\$	150.00	

Page 12 of 16

Date	Payee	Description	Amount	
28/06/2021	S McEachen	Part refund of Beatty Park Leisure Centre fees	\$	645.37
30/06/2021	S Parker	Wellness workshop - Loftus Community Centre	\$	160.00
18/06/2021	S Patchett	Fitness instructor fees	\$	630.00
28/06/2021	S Walsh	Artist fee - additional artwork for BPLC pool tile design	\$	2,800.00
18/06/2021	Sage Consulting Engineers	Electrical consultancy - Britannia Reserve floodlighting	\$	7,150.00
28/06/2021	Sage Consulting Engineers	Electrical consultancy - Britannia Reserve floodlighting	\$	13,200.00
18/06/2021	Sam's Repairs & Maintenance	Sign installation and maintenance - various locations	\$	3,344.00
28/06/2021	Sam's Repairs & Maintenance	Sign installation and maintenance - various locations	\$	3,344.00
18/06/2021	Sanderson's Outdoor Power Equipment	Plant repairs and maintenance	\$	829.00
28/06/2021	Sanderson's Outdoor Power Equipment	Plant repairs and maintenance	\$	1,198.00
28/06/2021	SAS Locksmiths	Key cutting and lock maintenance service - various locations	\$	0.63
30/06/2021	SAS Locksmiths	Key cutting and lock maintenance service - various locations	\$	144.00
18/06/2021	Scarboro Toyota	Vehicle service and repairs	\$	518.72
30/06/2021	Scarboro Toyota	Vehicle service and repairs	\$	890.85
18/06/2021	Securus	Security services - various locations	\$	3,604.05
28/06/2021	Securus	Security services - various locations		503.91
08/06/2021	ServiceFM Pty Ltd	-		49,469.42
28/06/2021	ServiceFM Pty Ltd	Cleaning services and cleaning materials - various locations (April 21) Cleaning services and cleaning materials - various locations (part of May 21)		20,880.35
30/06/2021	Shaaron Taylor	Fitness instructor fees 9		260.00
28/06/2021	Sharon Gregory	Noongar language sessions and supply of dictionaries		1,500.00
08/06/2021	Sigma Chemicals	Pool chemicals - BPLC	\$	1,003.20
28/06/2021	Sigma Chemicals	Pool chemicals - BPLC	\$	152.24
08/06/2021	Simba Textile Mills Pty Ltd	Merchandise - BPLC	\$	3,886.30
18/06/2021	SJR Civil Consulting Pty Ltd	Consultancy services - black spot reports	\$	1,584.00
08/06/2021	Smartsalary Pty Limited	Superannuation	\$	1,609.53
30/06/2021	Smoke and Mirrors AV	Supply of PA system - Citizenship ceremony	\$	888.75
28/06/2021	Solo Resource Recovery	Pressure cleaning services - various locations	\$	4,845.50
18/06/2021	Soundtown	Repairs to PA system - BPLC	\$	132.00
08/06/2021	SpacetoCo Pty Ltd	Facilities weekly reporting and financial handling	\$	660.00
18/06/2021	SpacetoCo Pty Ltd	Facilities weekly reporting and financial handling	\$	660.00
28/06/2021	Speedo Australia Pty Ltd	Merchandise - BPLC	\$	3,019.50
18/06/2021	Sports Turf Technology Pty Ltd	Turf inspection and report - Les Lilleyman Reserve		1,017.50
18/06/2021	Sportsworld Of WA	Merchandise - BPLC		726.00
18/06/2021	St John Ambulance Western Australia Ltd	nbulance Western Australia Ltd First aid kit servicing		312.94
08/06/2021	Steann Pty Ltd	Bulk green waste collection	\$	45,959.93
18/06/2021	Stephen Carrick Architects Pty Ltd	Design advisory meeting fees		440.00
28/06/2021	Stott Hoare	Supply of computer and accessories	\$	3,670.70
28/06/2021	StrataGreen	Garden equipment supplies - various	\$	588.77
18/06/2021	Strategic Leadership Consulting	Analysis of Local Government performance excellence benchmarking data	\$	3,520.00
	2021 Strategic Leadership Consulting Analysis of Local Government performance excellence benchmarking data \$			

Page 13 of 16

Date	Payee	Description	Am	ount
22/06/2021	Subiaco Football Club Inc.	Community support grant - NAIDOC 2021 football event	\$	5,620.00
28/06/2021	Suez Recycling & Recovery Pty Ltd	Waste collection - BPLC	\$	1,304.60
18/06/2021	Swimming WA	Hire of training room - COV digital archive project	\$	884.44
08/06/2021	Synergy	Electricity and gas charges - various locations	\$	22,760.14
18/06/2021	Synergy	Electricity and gas charges - various locations	\$	73,812.08
28/06/2021	Synergy	Electricity and gas charges - various locations	\$	25,067.91
30/06/2021	Synergy	Electricity and gas charges - various locations	\$	18,685.01
18/06/2021	Tamala Park Regional Council	GST for sale of land - two months	\$	936.57
28/06/2021	Taman Diamond Tool Solutions	Supply of road saw blades	\$	1,567.50
28/06/2021	Technology One Ltd	GIS consulting services	\$	2,156.00
30/06/2021	Technology One Ltd	GIS consulting services	\$	4,312.00
18/06/2021	Teena Smith	Fitness instructor fees	\$	640.00
30/06/2021	Teena Smith	Fitness instructor fees	\$	450.00
08/06/2021	Telstra Corporation Ltd	Telephone and internet charges - various locations	\$	399.96
18/06/2021	Telstra Corporation Ltd	Telephone and internet charges - various locations	\$	700.19
28/06/2021	Telstra Corporation Ltd	Telephone and internet charges - various locations	\$	493.35
30/06/2021	Telstra Corporation Ltd	Telephone and internet charges - various locations	\$	414.96
18/06/2021	Temptations Catering	Catering for City events - workshops	\$	2,277.20
28/06/2021	Temptations Catering	Catering for City event - workshop	\$	161.25
30/06/2021	Temptations Catering	Catering for City event - workshop	\$	99.55
18/06/2021	Testo Pty Ltd	Purchase of digital food thermometer	\$	200.20
28/06/2021	The BBQ Man	BBQ and pressure cleaning services - various locations	\$	6,117.64
18/06/2021	The Children's Book Council Of Australia (WA Branch)	Library supplies - promotional materials	\$	111.10
18/06/2021	The Dyslexia-Speld Foundation WA Inc	Community grant - Help your child to read	\$	4,250.00
28/06/2021	The Organising School	Digital photo storing presentation - Library	\$	350.00
28/06/2021	The Poster Girls	Distribution services - 146 liveability posters	\$	224.84
18/06/2021	The Royal Life Saving Society Western Australia Inc	Supply and install new filtration pump - Hyde Park	\$	4,617.25
18/06/2021	The Royal Life Saving Society Western Australia Inc	Servicing of AIDS memorial fountain	\$	792.00
28/06/2021	TJ Depiazzi & Sons	Supply of mulch	\$	3,491.40
30/06/2021	TJ Depiazzi & Sons	Supply of mulch	\$	3,491.40
18/06/2021	Tom Lawton - Bobcat Hire	Bobcat hire	\$	7,301.80
28/06/2021	Tom Lawton - Bobcat Hire	Bobcat hire	\$	7,729.70
30/06/2021	Tom Lawton - Bobcat Hire	Bobcat hire	\$	6,273.30
08/06/2021	Total Packaging WA Pty Ltd	Supply of bin liners	\$	2,129.60
28/06/2021	Totally Workwear	Uniform supplies - various departments	\$	6,979.85
30/06/2021	Totally Workwear	Uniform supplies - various departments	\$	1,646.94
08/06/2021	Tow-Safe Pty Ltd	Plant repairs and maintenance	\$	197.00
28/06/2021	T-Quip	Plant repairs and maintenance	\$	912.55
18/06/2021	Transition Town Vincent	Environmental grant 2021 - Community movie nights	\$	2,000.00
	1 1111 1111 1111	Page 1/1 of 16		2,000.00

Page 14 of 16

Date	Payee	Description	Amo	Amount	
18/06/2021	Travis Hayto Photography	Videography services - various events	\$	940.25	
18/06/2021	Tree Amigos	Street trees and parks pruning/removal - various locations	\$	3,105.56	
18/06/2021	Trisley's Hydraulic Services Pty Ltd	Pool equipment maintenance - BPLC	\$	390.28	
28/06/2021	Trisley's Hydraulic Services Pty Ltd	Pool filtration renewal and associated works - BPLC	\$	121,603.90	
28/06/2021	Trisley's Hydraulic Services Pty Ltd	Water treatment - BPLC	\$	594.00	
30/06/2021	Trisley's Hydraulic Services Pty Ltd	Pool equipment maintenance - BPLC	\$	3,209.88	
18/06/2021	Truck Centre (WA) Pty Ltd	Truck repairs and maintenance	\$	1,721.44	
28/06/2021	Truck Centre (WA) Pty Ltd	Truck repairs and maintenance	\$	2,412.47	
30/06/2021	Truck Centre (WA) Pty Ltd	Truck repairs and maintenance	\$	119.24	
28/06/2021	Turf Developments (WA) Pty Ltd	Turf maintenance - various locations	\$	4,359.30	
28/06/2021	Turfmaster Facility Management	Turf maintenance - various locations	\$	8,783.04	
30/06/2021	Turfmaster Facility Management	Turf maintenance - various locations	\$	8,783.04	
18/06/2021	Tyres4U Pty Ltd	Tyres4U Pty Ltd Tyre replacements and maintenance \$		6,119.68	
28/06/2021	Tyres4U Pty Ltd Tyre replacements and maintenance		\$	1,718.20	
30/06/2021	Tyres4U Pty Ltd Tyre replacements and maintenance		\$	174.24	
08/06/2021	Universal Diggers	Plant hire - Depot	\$	15,545.75	
28/06/2021	Universal Diggers Plant hire - Depot		\$	35,018.50	
30/06/2021	Universal Diggers Plant hire - Depot		\$	2,766.50	
22/06/2021	V Singal Refund of parking permit		\$	180.00	
28/06/2021	Valspar Paint (Australia) Pty Ltd	Graffiti removal supplies	\$	197.78	
28/06/2021	Voice Project	Leadership surveys and reports	\$	9,152.00	
18/06/2021	W.A. Hino Sales & Service	Plant repairs and maintenance	\$	639.00	
28/06/2021	W.A. Limestone Co	Supply of limestone	\$	1,710.24	
30/06/2021	WA Library Supplies	Library supplies - book covering	\$	567.00	
28/06/2021	WALGA	Staff training - Procurement forum	\$	330.00	
28/06/2021	WALGA	Council Connect - website tabs, FOGO page, website accordion customisation			
		and additional support hours	\$	15,869.00	
08/06/2021	Water Corporation	Water charges - various locations	\$	1,795.46	
18/06/2021	Water Corporation	Water charges - various locations	\$	8,692.05	
28/06/2021	Water Corporation	Water charges - various locations	\$	902.18	
30/06/2021	Water Corporation	Water charges - various locations	\$	821.26	
18/06/2021	WC Convenience Management Pty Ltd	Maintenance of exeloos - various locations (May 21)	\$	3,992.44	
28/06/2021	WC Convenience Management Pty Ltd Maintenance of exeloos - various locations (June 21)		\$	3,992.44	
18/06/2021	Welshpool Fiat Professional Vehicle service and repairs		\$	2,370.40	
08/06/2021	West Coast Profilers Pty Ltd Profiling services - Berryman Street		\$	2,772.00	
18/06/2021	West Coast Profilers Pty Ltd Profiling services - various locations		\$	6,039.00	
30/06/2021	West Coast Profilers Pty Ltd	Profiling services - various locations	\$	2,992.00	
18/06/2021	Western Resource Recovery Pty Ltd	Grease trap maintenance - Loftus Recreation Centre	\$	192.50	
30/06/2021	Western Resource Recovery Pty Ltd	Grease trap maintenance - BPLC	\$	484.00	

Page 15 of 16

Date	Payee	Description	Amount
18/06/2021	West-Sure Group Pty Ltd	Cash collection services - various locations	\$ 1,595.55
28/06/2021	West-Sure Group Pty Ltd	Cash collection services - BPLC	\$ 94.05
18/06/2021	Wheelers Books	Supply of library books	\$ 106.87
18/06/2021	Wilson Security	Security services - various locations	\$ 214.50
28/06/2021	Winc Australia Pty Ltd	Office supplies and consumables	\$ 3,386.48
30/06/2021	Winc Australia Pty Ltd	Office supplies and consumables	\$ 976.74
18/06/2021	Woodlands Distributors Pty Ltd	Supply of compostable dog waste bags	\$ 7,319.40
18/06/2021	Work Metrics Pty Ltd	Online inductions - BPLC	\$ 110.00
30/06/2021	Workwear Group Pty Ltd	Uniform supplies - Library	\$ 310.55
18/06/2021	Worldwide East Perth	Printing services - various events	\$ 1,815.00
30/06/2021	Worldwide East Perth	Printing services - various events	\$ 484.00
28/06/2021	YMCA of Perth Youth & Community Services Inc	Venue hire - Leederville Skate Park upgrade community workshop	\$ 137.50
18/06/2021	YogaNut	Fitness instructor fees	\$ 240.00
30/06/2021	YogaNut	Fitness instructor fees	\$ 180.00
18/06/2021	Yolande Gomez	Fitness instructor fees	\$ 203.68
30/06/2021	Z Judge	Part refund of dog registration	\$ 150.00
18/06/2021	Zumba Fitness Patricia Rojo	Fitness instructor fees	\$ 310.00
			\$ 5,087,984.33
Payroll			
08/06/21	Pay 25		\$ 591,678.78
22/6/21	Pay 26		\$ 641,399.37
25/6/21	Ad hoc		\$ 11,032.53
Total Payrol	 		\$ 1,244,110.68
Total Payme	 ents		\$ 6,332,095.01

Page 16 of 16

Creditors Report - Payments by Cheque							
01/06/21 to 30/06/21							
Creditor	Date	Payee	Description	Amount			
00082664	01/06/2021	Petty Cash - Library	Petty cash recoup	\$209.75			
00082665	23/06/2021	Petty Cash - Beatty Park Leisure Centre	Petty cash recoup	\$337.30			
Total Nett Che	que Payments			\$ 547.05			

Page 1 of 1

		Creditors Report - Paymer			
		01/06/21 to 30	/06/21		
Credit Card Transactions for the Period 1	│ 1 Mav 21 - 7 。	 June 21			
Card Holder	Date	Payee	Description	Amo	unt
CEO	13/05/2021	CPP Convention Centre	Parking - Public sector network safer communities event	\$	12.12
	29/05/2021	WA News	Newspaper subscription	\$	83.60
			,	\$	95.72
	1	I	Parking - Public sector network safer communities event -		
Director Community & Business Services	13/05/2021	CPP Convention Centre	Virginia Miltrup	\$	18.17
	13/05/2021	CPP Convention Centre	Parking - Public sector network safer communities event - Cara Finch	s	18.17
		Officeworks		\$	137.21
	20/03/2021	Officeworks	Stationery - Directorate planning day	\$	173.55
Director Strategy & Development	14/05/2021	ASIC	Company search	\$	9.00
Director Infrastructure & Environment	11/05/2021	City of Subiaco	Parking - WMRC meeting	\$	1.00
Branch Librarian	13/05/2021	University of Western Australia	Books for Library	\$	95.00
Manager Marketing & Partnerships	25/05/2021	Humanitix Limited	Seminar ticket - Elder abuse is everyone's business	\$	84.19
	27/05/2021		Advertising	\$	30.00
	31/05/2021		Advertising	\$	299.64
			0	\$	413.83
Manager ICT	11/05/2021	Intruder Systems Ltd	Subscription - cyber security testing	\$	6.21
		International transaction fee	Subscription - cyber security testing	\$	0.16
		Intruder Systems Ltd	Subscription - cyber security testing	\$	29.40
		International transaction fee	Subscription - cyber security testing	\$	0.74
	19/05/2021		Video conferencing	\$	307.89
	19/05/2021	Harvey Norman	Mobile phone protective case - Rangers	\$	517.95
	29/05/2021		Parking - Supplier meeting	\$	2.42
		Safetyculture	Mobile inspection application	\$	52.80
		Assetsonar.com	IT asset management software	\$	258.76
	02/06/2021	International transaction fee	IT asset management software	\$	6.47
	03/06/2021	Sendgrid	Application programming interface software	\$	116.60
	03/06/2021	International transaction fee	Application programming interface software	\$	2.92

Page 1 of 2

Card Holder	Date	Payee	Description	Am	ount
	03/06/2021	Intruder Systems Ltd	Subscription - cyber security testing	\$	328.51
	03/06/2021	International transaction fee	Subscription - cyber security testing	\$	8.21
				\$	1,639.04
Procurement and Contracts Officer	11/05/2021	Mailchimp	Email campaign	\$	415.54
	11/05/2021	Tenderlink.com	Tender advertising	\$	184.80
	11/05/2021	Tenderlink.com	Tender advertising	\$	184.80
	15/05/2021	Shutterstock	Image download subscription	\$	99.00
	22/05/2021	Asana.com	Subscription - work flow graphic design tool	\$	789.13
	22/05/2021	International transaction fee	Subscription - work flow graphic design tool	\$	19.73
			·	\$	1,693.00
Total Corporate Credit Cards				\$	4,120.14
Direct Debits					
Lease Fees	22/06/2021	Pitney Bowes Leasing	Postal scales	\$	395.84
Loan Repayments		Treasury Corporation	Department Sport and Recreation Building, Loftus Centre, Loftus Underground Car Park and Beatty Park Leisure Centre	\$	154,648.45
Bank Fees and Charges		Commonwealth Bank	Bank fees	\$	121,497.59
					-
Total Direct Debits including Credit C	Cards			\$	280,662.02

Page 2 of 2

CITY OF VINCENT NOTE 1 - STATEMENT OF FINANCIAL ACTIVITY BY PROGRAM FOR THE PERIOD ENDED 30 JUNE 2021

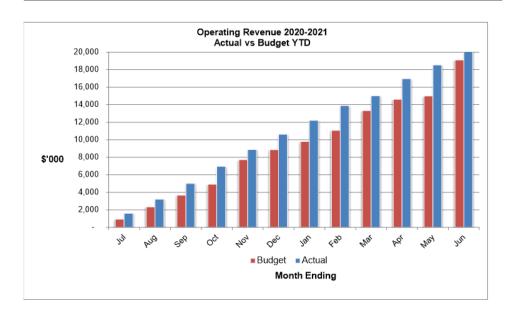


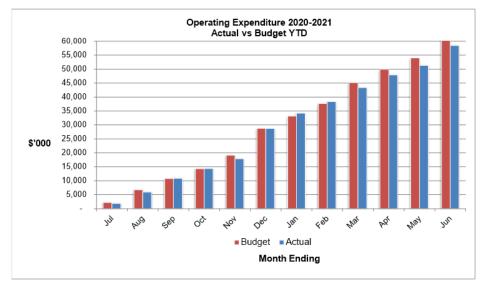
	Revised Budget 2020/21	YTD Budget 30/06/2021	YTD Actual 30/06/2021	YTD Variance	YTD Variance
	\$	\$	\$	\$	%
Opening Funding Surplus/(Deficit)	2,122,499	2,122,499	2,122,499	0	0.0%
Revenue from operating activities					
Governance	58,186	58,186	52,989	(5,197)	-8.9%
General Purpose Funding	1,310,752	1,310,752	1,899,752	589,000	44.9%
Law, Order and Public Safety	232,600	232,600	306,138	73,538	31.6%
Health	356,505	356,505	356,379	(126)	0.0%
Education and Welfare	128,553	128,553	125,884	(2,669)	-2.1%
Community Amenities	843,113	843,113	991,183	148,070	17.6%
Recreation and Culture	7,683,311	7,683,311	7,891,335	208,024	2.7%
Transport	7,566,572	7,566,572	8,564,786	998,214	13.2%
Economic Services	269,960	269,960	321,523	51,563	19.1%
Other Property and Services	653,388	653,388	486,850	(166,538)	-25.5%
	19,102,940	19,102,940	20,996,819	1,893,879	9.9%
Expenditure from operating activities	(0.507.050)	10.507.050	(0.440.455)	007.500	40 50/
Governance	(3,507,958)	(3,507,958)	(3,140,455)	367,503	-10.5%
General Purpose Funding	(741,613)	(741,613)	(581,092)	160,521	-21.6%
Law, Order and Public Safety	(1,678,015)	(1,678,015)	(1,523,409)	154,606	-9.2%
Health	(1,695,829)	(1,695,829)	(1,539,011)	156,818	-9.2%
Education and Welfare	(355,858)	(355,858)	(407,715)	(51,857)	14.6%
Community Amenities	(12,219,759)	(12,219,759)	(11,438,906)	780,853	-6.4%
Recreation and Culture	(23,685,318)	(23,685,318)	(23,199,362)	485,956	-2.1%
Transport	(13,916,118)	(13,916,118)	(13,685,316)	230,802	-1.7%
Economic Services	(583,221)	(583,221)	(562,971)	20,250	-3.5%
Other Property and Services	(2,953,634)	(2,953,634)	(2,317,609)	636,025	-21.5%
Add Barbara Additional	(61,337,323) 0	(61,337,323)	(58,395,846)	2,941,477	-4.8% 0.0%
Add Deferred Rates Adjustment	14,068,923	14,068,923	9,728 12,730,125	9,728 (1,338,798)	-9.5%
Add Back Depreciation Adjust (Profit)/Loss on Asset Disposal		(212,053)	(13,582)	198,471	-9.5% -93.6%
Restricted Unspent Grant	(212,053) 600,000	600,000	(13,362)	190,471	-93.0%
Restricted disperit Grant	14,456,870	14,456,870	12,726,271	(1,130,599)	-7.8%
Amount attributable to operating activities	(27,777,513)	(27,777,513)	(24,672,756)	3,104,757	-11.2%
Investing Activities					
Non-operating Grants, Subsidies and Contributions	2,851,239	2,851,239	1,597,199	(1,254,040)	-44.0%
Purchase Land and Buildings	(5,776,604)	(5,776,604)	(3,218,065)	2,558,539	-44.3%
Purchase Infrastructure Assets	(6,112,230)	(6,112,230)	(4,084,150)	2,028,080	-33.2%
Purchase Plant and Equipment	(432,002)	(432,002)	(357,906)	74,096	-17.2%
Purchase Furniture and Equipment	(1,272,100)	(1,272,100)	(453,740)	818,360	-64.3%
Proceeds from Joint Venture Operations	250,000	250,000	763,009	513,009	205.2%
Proceeds from Disposal of Assets	950,733	950,733	1,019,408	68,675	7.2%
Amount attributable to investing activities	(9,540,964)	(9,540,964)	(4,734,245)	4,806,719	-50.4%
Financing Activities					
Principal elements of finance lease payments	(91,377)	(91,377)	(91,377)	0	0.0%
Repayment of Debentures	(887,431)	(887,431)	(887,431)	0	0.0%
Transfer to Reserves	(3,627,539)	(3,627,539)	(3,418,407)	209,132	-5.8%
Transfer from Reserves	4,103,458	4,103,458	3,592,884	(510,574)	-12.4%
Amount attributable to financing activities	(502,889)	(502,889)	(804,331)	(301,442)	59.9%
Surplus // Definit) before general rates	(25 000 007)	/2E 600 067\	/20 000 0201	7 640 024	24.20/
Surplus/(Deficit) before general rates	(35,698,867)	(35,698,867)	(28,088,829)	7,610,034	-21.3%
Total amount raised from general rates	35,834,308 135,441	35,834,308 135,441	35,819,567 7,730,738	(14,741)	0.0%

1

CITY OF VINCENT NOTE 1 - STATEMENT OF FINANCIAL ACTIVITY BY PROGRAM - GRAPH AS AT 30 JUNE 2021



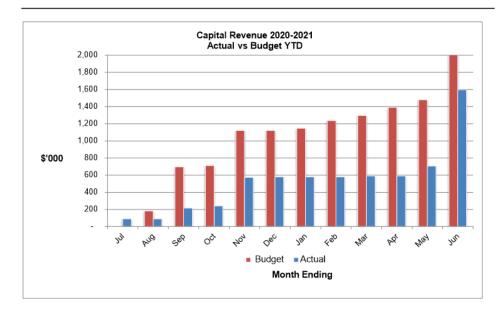


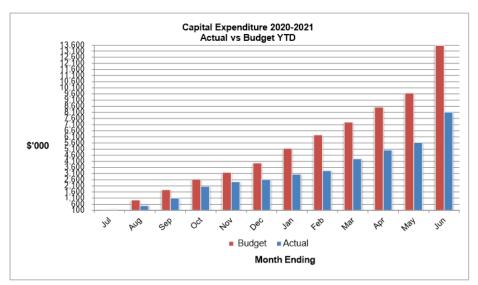


2

CITY OF VINCENT NOTE 1 - CAPITAL REVENUE / EXPENDITURE PROGRAM AS AT 30 JUNE 2021







3

CITY OF VINCENT NOTE 2 - STATEMENT OF COMPREHENSIVE INCOME BY NATURE OR TYPE FOR THE PERIOD ENDED 30 JUNE 2021



	Revised Budget 2020/21	YTD Budget 30/06/2021	YTD Actual 30/06/2021	YTD Variance	YTD Variance
	\$	\$	\$	\$	%
Revenue	•		•		
Rates	35.834.308	35.834.308	35.819.567	(14,741)	0%
Operating Grants, Subsidies and Contributions	729,390	729.390	1.398.904	669,514	91.8%
Fees and Charges	16,238,349	16,238,349	16,703,516	465,167	2.9%
Interest Earnings	460,000	460.000	457,222	(2,778)	-0.6%
Other Revenue	1,339,696	1,339,696	1,700,603	360,907	26.9%
	54,601,743	54,601,743	56,079,812	1,478,069	2.7%
Expenses					
Employee Costs	(24,388,119)	(24,388,119)	(23,721,911)	666,208	-2.7%
Materials and Contracts	(17,657,884)	(17,657,884)	(16,414,313)	1,243,571	-7.0%
Utility Charges	(1,661,940)	(1,661,940)	(1,659,458)	2,482	-0.1%
Depreciation on Non-Current Assets	(14,068,923)	(14,068,923)	(12,730,125)	1,338,798	-9.5%
Interest Expenses	(491,960)	(491,960)	(488,444)	3,516	-0.7%
Insurance Expenses	(512,653)	(512,653)	(512,653)	0	0.0%
Other Expenditure	(2,432,392)	(2,432,392)	(2,745,944)	(313,552)	12.9%
	(61,213,871)	(61,213,871)	(58,272,848)	2,941,023	-4.8%
	(6,612,128)	(6,612,128)	(2,193,036)	4,419,092	-66.8%
Non-operating Grants, Subsidies and Contributions	2,851,239	2,851,239	1,597,199	(1,254,040)	-44.0%
Profit on Disposal of Assets	85,505	85,505	136,576	51,071	59.7%
Loss on Disposal of Assets	(123,452)	(123,452)	(122,994)	458	-0.4%
Profit on Assets Held for Sale (TPRC Joint Venture)	250,000	250,000	0	0	0.0%
	3,063,292	3,063,292	1,610,781	(1,202,511)	-39.3%
Net result	(3,548,836)	(3,548,836)	(582,255)	2,966,581	-83.6%
Other comprehensive income					
Items that will not be reclassified subsequently to profit or loss					
Total comprehensive income	(3,548,836)	(3,548,836)	(582,255)	2,966,581	-83.6%

CITY OF VINCENT NOTES TO THE STATEMENT OF FINANCIAL ACTIVITY NOTE 3 - NET CURRENT FUNDING POSITION FOR THE PERIOD ENDED 30 JUNE 2021



	Note	YTD Actual	FY Actua
		30/06/2021	30/06/2020
		\$	\$
Current Assets			
Cash Unrestricted		12,886,414	9,206,624
Cash Restricted		11,552,048	10,976,522
nvestments		11,000	11,000
Receivables - Rates	7	1,512,805	1,066,726
Receivables - Other	8	2,199,338	2,626,729
nventories		195,581	185,473
	_	28,357,186	24,073,074
Less: Current Liabilities			
Payables		(6,370,467)	(7,934,281)
Provisions - employee		(4,687,687)	(4,378,760)
	_	(11,058,154)	(12,313,041)
Unadjusted Net Current Assets		17,299,032	11,760,033
Adjustments and exclusions permitted by FM Reg 32			
Less: Reserves - restricted cash	6	(11,552,048)	(10,976,525)
Less: Restricted- Sundry Debtors(Non-Operating Grant)		0	(600,000)
ess: Shares transferred from non current asset		(11,000)	(11,000)
Add: Current portion of long term borrowings		930,732	887,431
Add: Infringement Debtors transferred to non current asset		971,183	971,183
Add: Current portion of long term finance lease liabilities		92,839	91,377
	_	(9,568,294)	(9,637,534)
Adjusted Net Current Assets	_	7,730,738	2,122,499

CITY OF VINCENT NOTE 4 - SUMMARY OF INCOME AND EXPENDITURE BY SERVICE AREAS AS AT 30 JUNE 2021



	Comment Bookers	VID Budget	VTD A-4I	VID Variance	Variance Variance Community
	Current Budget 2020/21	YTD Budget 30/06/2021	YTD Actual 30/06/2021	YTD Variance	Variance Variance Commentary
	\$	\$	\$	\$	%
Chief Executive Officer					
Chief Executive Officer Expenditure					
Employee Costs	390,409	390,409	400,304	9,895	3%
Other Employee Costs	25,566	25,566	31,693	6,127	24%
Other Expenses	120,700	120,700	83,391	(37,309)	-31% Possible savings on management programmes.
Operating Projects	40,000	40,000	25,980	(14,020)	-35%
Chief Executive Officer Expenditure Total	576,675	576,675	541,368	(35,307)	-6%
Chief Executive Officer Indirect Costs					
Allocations	(576,677)	(576,677)	(514,232)	62,445	-11%
Chief Executive Officer Indirect Costs Total	(576,677)	(576,677)	(514,232)	62,445	-11%
Chief Executive Officer Total	(2)	(2)	27,136	27,138	-1356918%
Members of Council					
Members Of Council Expenditure					
Employee Costs	124,953	124,953	83,658	(41,295)	-33% Pending payroll accruals to be processed
Other Employee Costs	20,000	20,000	100	(19,900)	-100%
Other Expenses	352,600	352,600	347,927	(4,673)	-1%
Members Of Council Expenditure Total	497,553	497,553	431,685	(65,868)	-13%
Members Of Council Indirect Costs					
Allocations	43,986	43,986	39,852	(4,134)	-9%
Members Of Council Indirect Costs Total	43,986	43,986	39,852	(4,134)	-9%
Members of Council Total	541,539	541,539	471,537	(70,002)	-13%

6

CITY OF VINCENT NOTE 4 - SUMMARY OF INCOME AND EXPENDITURE BY SERVICE AREAS AS AT 30 JUNE 2021



	Current Budget 2020/21	YTD Budget 30/06/2021	YTD Actual 30/06/2021	YTD Variance	Variance \	Variance Commentary
	\$	\$	\$	\$	%	
Corporate Strategy and Governance Expenditure						
Corporate Strategy and Governance Expenditure						
Employee Costs	719,263	719,263	679,906	(39,357)	-5%	
Other Employee Costs	12,000	12,000	2,298	(9,702)	-81%	
Other Expenses	148,950	148,950	108,670	(40,280)		\$20k legal cost savings - did not engage lawyer for legal advice \$14k variance on internal audit fees which will be processed in the 21/22 year Other variances are individually immaterial.
Operating Projects	66,000	66,000	50,456	(15,544)	-24%	,
Corporate Strategy and Governance Expenditure Total	946,213	946,213	841,330	(104,883)	-11%	
Corporate Strategy and Governance Expenditure Total	946,213	946,213	841,330	(104,883)	-11%	
Corporate Strategy and Governance Indirect Costs						
Corporate Strategy and Governance Indirect Costs						
Allocations	380,604	380,604	348,506	(32,098)	-8%	
Corporate Strategy and Governance Indirect Costs Total	380,604	380,604	348,506	(32,098)	-8%	
Corporate Strategy and Governance Indirect Costs Total	380,604	380,604	348,506	(32,098)	-8%	

CITY OF VINCENT NOTE 4 - SUMMARY OF INCOME AND EXPENDITURE BY SERVICE AREAS AS AT 30 JUNE 2021



	Current Budget 2020/21	YTD Budget 30/06/2021	YTD Actual 30/06/2021	YTD Variance	Variance Variance Commentary
	\$	\$	\$	\$	%
Human Resources					
Human Resources Revenue					
Revenue	(50,000)	(50,000)	(52,773)	(2,773)	6%
Human Resources Revenue Total	(50,000)	(50,000)	(52,773)	(2,773)	6%
Human Resources Expenditure					
Employee Costs	857,742	857,742	877,188	19,446	2%
Other Employee Costs	139,835	139,835	54,426	(85,409)	-61% Favourable variance - savings of \$14k external recruitment, \$14k awards and recognition, \$6k
Other Evenese	00.000	00.000	64 704	(27.045)	training courses and \$22k agency labour cost. -37% Favourable variance - \$20k on subscriptions expense and \$10k legal cost not required.
Other Expenses	98,829	98,829	61,784	(37,045)	
Human Resources Expenditure Total	1,096,406	1,096,406	993,398	(103,008)	-9%
Human Resources Indirect Costs					
Allocations	(1,046,406)	(1,046,406)	(935,215)	111,191	-11%
Human Resources Indirect Costs Total	(1,046,406)	(1,046,406)	(935,215)	111,191	-11%
Human Resources Total	0	0	5,410	5,410	100%
Information Technology					
Information Technology Expenditure					
Employee Costs	477.030	477.030	441,433	(35,597)	-7%
Other Employee Costs	6,000	6,000	3,727	(2,273)	-38%
Other Expenses	1,554,900	1,554,900	1,593,973	39,073	3%
Operating Projects	80,000	80,000	99,622	19,622	25%
Information Technology Expenditure Total	2,117,930	2,117,930	2,138,755	20,825	1%
Information Technology Indicate Contr					
Information Technology Indirect Costs Allocations	(2,117,930)	(2.117.930)	(2.099.608)	18.322	-1%
Information Technology Indirect Costs Total	(2,117,930)	(2,117,930)	(2,099,608)	18,322	-1%
Information Technology Total	0	0	39,147	39,147	100%

.

CITY OF VINCENT NOTE 4 - SUMMARY OF INCOME AND EXPENDITURE BY SERVICE AREAS AS AT 30 JUNE 2021



	Current Budget	YTD Budget	YTD Actual	YTD Variance	Variance Va	riance Commentary
	2020/21	30/06/2021	30/06/2021	\$	%	,
Records Management	•	*	•	•	70	
Records Management Revenue						
Revenue	(186)	(186)	(216)	(30)	16%	
Records Management Revenue Total	(186)	(186)	(216)	(30)	16%	
Records Management Expenditure						
Employee Costs	286,768	286,768	276,397	(10,371)	-4%	
Other Employee Costs	4,000	4,000	409	(3,591)	-90%	
Other Expenses	38,650	38,650	15,303	(23,347)	-60% Fav	vourable variance - \$14k on consultants and other variances individually immaterial.
Operating Projects	11,405	11,405	11,405	0	0%	
Records Management Expenditure Total	340,823	340,823	303,515	(37,308)	-11%	
Records Management Indirect Costs						
Allocations	(340,637)	(340,637)	(303,299)	37,338	-11%	
Records Management Indirect Costs Total	(340,637)	(340,637)	(303,299)	37,338	-11%	
Records Management Total	0	0	0	0	100%	
Director Community and Business Services						
Director Community and Business Services						
Employee Costs	297,778	297,778	318,274	20,496	7%	
Other Employee Costs	3,671	3,671	2,037	(1,634)	-45%	
Other Expenses	4,250	4,250	2,024	(2,226)	-52%	
Director Community and Business Services Total	305,699	305,699	322,336	16,637	5%	
Director Community and Business Services Total	305,699	305,699	322,336	16,637	5%	
Director Community and Business Ser Indirect Costs						
Director Community and Business Ser Indirect Costs						
Allocations	(305,699)	(305,699)	(322,300)	(16,601)	5%	
Director Community and Business Ser Indirect Costs Total	(305,699)	(305,699)	(322,300)	(16,601)	5%	
Director Community and Business Ser Indirect Costs Total	(305,699)	(305,699)	(322,300)	(16,601)	5%	

CITY OF VINCENT NOTE 4 - SUMMARY OF INCOME AND EXPENDITURE BY SERVICE AREAS AS AT 30 JUNE 2021



	Current Budget 2020/21	YTD Budget 30/06/2021	YTD Actual 30/06/2021	YTD Variance	Variance Variance Commentary
	\$	\$	\$	\$	%
Finance Services					
Finance Services Revenue					
Revenue	(3,500)	(3,500)	(3,539)	(39)	1%
Finance Services Revenue Total	(3,500)	(3,500)	(3,539)	(39)	1%
Finance Services Expenditure					
Employee Costs	928,001	928,001	905,348	(22,653)	-2%
Other Employee Costs	9,100	9,100	10,197	1,097	12%
Other Expenses	209,900	209,900	40,897	(169,003)	-81% Pending completion for audit accruals and bad debts workings
Finance Services Expenditure Total	1,147,001	1,147,001	956,443	(190,558)	-17%
Finance Services Indirect Costs					
Allocations	(1,143,501)	(1,143,501)	(952,808)	190,693	-17%
Finance Services Indirect Costs Total	(1,143,501)	(1,143,501)	(952,808)	190,693	-17%
Finance Services Total	0	0	95	95	100%
Insurance Premium					
Insurance Premium Expenditure					
Other Expenses	512,653	512,653	512,653	0	0%
Insurance Premium Expenditure Total	512,653	512,653	512,653	0	0%
Insurance Premium Recovery					
Allocations	(512,653)	(512,653)	(514,099)	(1,446)	0%
Insurance Premium Recovery Total	(512,653)	(512,653)	(514,099)	(1,446)	0%
Insurance Premium Total	0	0	(1,446)	(1,446)	100%

CITY OF VINCENT NOTE 4 - SUMMARY OF INCOME AND EXPENDITURE BY SERVICE AREAS AS AT 30 JUNE 2021



	Current Budget 2020/21	YTD Budget 30/06/2021	YTD Actual 30/06/2021	YTD Variance	Variance Variance Commentary
	\$	\$	\$	\$	%
Insurance Claim					
Insurance Claim Recoup					
Revenue	(70,000)	(70,000)	(77,382)	(7,382)	11%
Insurance Claim Recoup Total	(70,000)	(70,000)	(77,382)	(7,382)	11%
Insurance Claim Expenditure					
Other Expenses	5,000	5,000	5,590	590	12%
Insurance Claim Expenditure Total	5,000	5,000	5,590	590	12%
Insurance Claim Total	(65,000)	(65,000)	(71,793)	(6,793)	10%
Mindarie Regional Council					
Mindarie Regional Council Revenue					
Revenue	(224,159)	(224,159)	(269,227)	(45,068)	20% Land sales withholding tax higher than anticipated.
Mindarie Regional Council Revenue Total	(224,159)	(224,159)	(269,227)	(45,068)	20%
Mindarie Regional Council Expenditure					
Other Expenses	29,000	29,000	28.617	(383)	-1%
Mindarie Regional Council Expenditure Total	29,000	29,000	28,617	(383)	-1%
Mindarie Regional Council Total	(195,159)	(195,159)	(240,611)	(45,452)	23%
General Purpose Revenue					
General Purpose Revenue	(700 550)	(700.550)	44.007.454	(550 500)	700/ 0070/ 6 4 4 4 4 4 4 4 4 4 4 4 4 4 4 4 4 4 4
Revenue	(738,552)	(738,552)	(1,297,151)	(558,599)	76% \$378k federal grant and \$210k local road grant received in advance.
General Purpose Revenue Total	(738,552)	(738,552)	(1,297,151)	(558,599)	76%
General Purpose Revenue Total	(738,552)	(738,552)	(1,297,151)	(558,599)	76%

Item 11.4- Attachment 1

11

CITY OF VINCENT NOTE 4 - SUMMARY OF INCOME AND EXPENDITURE BY SERVICE AREAS AS AT 30 JUNE 2021



	Current Budget	YTD Budget	YTD Actual	YTD Variance	Variance Variance Commentary
	2020/21 \$	30/06/2021 \$	30/06/2021 \$	s	%
Rates Services				•	
Rates Services Revenue					
Revenue	(36,406,508)	(36,406,508)	(36,422,168)	(15,660)	0%
Rates Services Revenue Total	(36,406,508)	(36,406,508)	(36,422,168)	(15,660)	0%
Rates Services Expenditure					
Employee Costs	259,111	259,111	262,412	3,301	1%
Other Expenses	185,950	185,950	164,645	(21,305)	-11% Favourable variance of \$13k on bank charges.
Operating Projects	150,000	150,000	21,205	(128,795)	 -86% Hardship application reviewed and rebates applied to eligible ratepayer. Overestimated financial hardship applications
Rates Services Expenditure Total	595,061	595,061	448,262	(146,799)	-25%
Rates Services Indirect Costs					
Allocations	146,552	146,552	132,831	(13,721)	-9%
Rates Services Indirect Costs Total	146,552	146,552	132,831	(13,721)	-9%
Rates Services Total	(35,664,895)	(35,664,895)	(35,841,075)	(176,180)	0%

CITY OF VINCENT NOTE 4 - SUMMARY OF INCOME AND EXPENDITURE BY SERVICE AREAS AS AT 30 JUNE 2021



	Current Budget	YTD Budget	YTD Actual	YTD Variance	Variance Va	ariance Commentary
	2020/21 \$	30/06/2021	30/06/2021 \$	s	%	
Marketing and Communications	•	•	•	•	76	
Marketing and Communications Revenue						
Revenue	(8,000)	(8,000)	0	8.000	-100%	
	(8,000)	(8,000)	0	8,000	-100%	
Marketing and Communications Revenue Total	(8,000)	(8,000)	U	8,000	-100%	
Marketing and Communications Expenditure						
Employee Costs	709,451	709,451	719,004	9,553	1%	
Other Employee Costs	1,000	1,000	1,918	918	92%	
Other Expenses	467,643	467,643	326,352	(141,291)	-30% Fa	avourable variance of works relating to advertising, community arts programmes, artwork
					m	aintenance and public relations with possible savings. Additionally events have not gone head (partly due to COVID-19) which lead to reduced advertising and events contribution.
Operating Projects	50,000	50,000	15,223	(34,777)	-70% S	ome events were cancelled because of COVID-19
Marketing and Communications Expenditure Total	1,228,094	1,228,094	1,062,497	(165,597)	-13%	
Marketing and Communications Indirect Costs						
Allocations	361,510	361,510	330,045	(31,465)	-9%	
Marketing and Communications Indirect Costs Total	361,510	361,510	330,045	(31,465)	-9%	
Marketing and Communications Total	1,581,604	1,581,604	1,392,543	(189,061)	-12%	
•						
Art and Culture						
Art and Culture						
Other Expenses	46,000	46,000	47,390	1,390	3%	
Art and Culture Total	46,000	46,000	47,390	1,390	3%	
Art and Culture Total	46,000	46,000	47,390	1,390	3%	

CITY OF VINCENT NOTE 4 - SUMMARY OF INCOME AND EXPENDITURE BY SERVICE AREAS AS AT 30 JUNE 2021



	Current Budget 2020/21	YTD Budget 30/06/2021	YTD Actual 30/06/2021	YTD Variance		ariance Commentary
	\$	\$	\$	\$	%	
Community Partnerships Revenue						
Community Partnerships Revenue Revenue	(32,559)	(32,559)	(31,149)	1,410	-4%	
	(32,559)	(32,559)	(31,149)	1,410	-4%	
Community Partnerships Revenue Total	(32,333)	(32,333)	(31,143)	1,410	-470	
Community Partnerships Revenue Total	(32,559)	(32,559)	(31,149)	1,410	-4%	
Community Partnership Expenditure						
Community Partnership Expenditure						
Employee Costs	419,967	419,967	397,115	(22,852)	-5%	
Other Employee Costs	9,430	9,430	4,507	(4,923)	-52%	
Other Expenses	225,300	225,300	144,188	(81,112)		avourable variance relating to the delivery of events, recreational programmes and
Operating Projects	0	0	0	0	d	onations with possible savings.
Community Partnership Expenditure Total	654,697	654,697	545,810	(108,887)	-17%	
Community Farthership Expenditure Total	004,007	004,007	040,010	(100,001)	-1170	
Community Partnership Expenditure Total	654,697	654,697	545,810	(108,887)	-17%	
Community Partnerships Indirect Costs						
Community Partnerships Indirect Costs Community Partnerships Indirect Costs						
Allocations	227,575	227,575	215,423	(12,152)	-5%	
Community Partnerships Indirect Costs Total	227,575	227,575	215,423	(12,152)	-5%	
Community Fartherships munect Costs Total	227,070		210,120	(12,102)		
Community Partnerships Indirect Costs Total	227,575	227,575	215,423	(12,152)	-5%	
Beatty Park Leisure Centre Administration						
Beatty Park Leisure Centre Admin Revenue						
Revenue	(2,368,900)	(2,368,900)	(2,404,287)	(35,387)	1%	
Beatty Park Leisure Centre Admin Revenue Total	(2,368,900)	(2,368,900)	(2,404,287)	(35,387)	1%	
2011,						
Beatty Park Leisure Centre Admin Indirect Revenue						
Allocations	2,368,900	2,368,900	2,404,287	35,387	1%	
Beatty Park Leisure Centre Admin Indirect Revenue Total	2,368,900	2,368,900	2,404,287	35,387	1%	
Beatty Park Leisure Centre Admin Expenditure						
Employee Costs	809,832	809,832	748,603	(61,229)	-8%	
Other Employee Costs	21,628	21,628	15,602	(6,026)	-28%	
Other Expenses	154,000	154,000	152,322	(1,678)	-1%	
Beatty Park Leisure Centre Admin Expenditure Total	985,460	985,460	916,528	(68,932)	-7%	
Beatty Park Leisure Centre Admin Indirect Costs						
Allocations	(985,460)	(985,460)	(909,112)	76.348	-8%	
Beatty Park Leisure Centre Admin Indirect Costs Total	(985,460)	(985,460)	(909,112)	76,348	-8%	
Beatty Park Leisure Centre Administration Total	0	0	7,416	7,416	100%	
Deatty Fair Leisure Certite Authinistration Total			,,	,,-,-	10070	

14

CITY OF VINCENT NOTE 4 - SUMMARY OF INCOME AND EXPENDITURE BY SERVICE AREAS AS AT 30 JUNE 2021



Beatty Park Leisure Centre Building Beatty Park Leisure Centre Building Revenue Revenue Beatty Park Leisure Centre Building Revenue Total Beatty Park Leisure Centre Occupancy Costs Building Maintenance Ground Maintenance	2020/21 \$ (181,676) (181,676)	30/06/2021 \$ (181,676)	30/06/2021 \$	\$	%	
Beatty Park Leisure Centre Building Revenue Revenue Beatty Park Leisure Centre Building Revenue Total Beatty Park Leisure Centre Occupancy Costs Building Maintenance	(181,676)		·	•	70	
Beatty Park Leisure Centre Building Revenue Revenue Beatty Park Leisure Centre Building Revenue Total Beatty Park Leisure Centre Occupancy Costs Building Maintenance		(181,676)				
Beatty Park Leisure Centre Building Revenue Total Beatty Park Leisure Centre Occupancy Costs Building Maintenance		(181,676)				
Beatty Park Leisure Centre Occupancy Costs Building Maintenance	(181,676)		(158,746)	22,930	-13%	Unfavourable variance of \$23k
Building Maintenance		(181,676)	(158,746)	22,930	-13%	
Ground Maintenance	525,350	525,350	477,965	(47,385)	-9%	
	41,800	41,800	57,602	15,802	38%	
Other Expenses	1,976,286	1,976,286	1,897,948	(78,338)	-4%	
Beatty Park Leisure Centre Occupancy Costs Total	2,543,436	2,543,436	2,433,514	(109,922)	-4%	
Beatty Park Leisure Centre Indirect Costs						
Allocations	(2,361,760)	(2,361,760)	(2,244,855)	116,905	-5%	
Beatty Park Leisure Centre Indirect Costs Total	(2,361,760)	(2,361,760)	(2,244,855)	116,905	-5%	
Beatty Park Leisure Centre Building Total	0	0	29,914	29,914	100%	
Swimming Pool Areas						
Swimming Pool Areas Revenue						
Revenue	(1,182,250)	(1,182,250)	(1,132,598)	49.652	-4%	
Swimming Pool Areas Revenue Total	(1,182,250)	(1,182,250)	(1,132,598)	49,652	-4%	
Swimming Pool Areas Indirect Revenue						
Allocations	(382,109)	(382,109)	(388,052)	(5,943)	2%	
Swimming Pool Areas Indirect Revenue Total	(382,109)	(382,109)	(388,052)	(5,943)	2%	
Swimming Pool Areas Expenditure						
Employee Costs	882,549	882,549	933,029	50,480	6%	
Other Employee Costs	14,500	14,500	11,919	(2,581)	-18%	
Other Expenses	209,770	209,770	203,795	(5,975)	-3%	
Swimming Pool Areas Expenditure Total	1,106,819	1,106,819	1,148,744	41,925	4%	
Swimming Pool Areas Indirect Costs						
Allocations	2,601,176	2,601,176	2,456,508	(144,668)	-6%	
Swimming Pool Areas Indirect Costs Total	2,601,176	2,601,176	2,456,508	(144,668)	-6%	
Swimming Pool Areas Total	2,143,636	2,143,636	2,084,601	(59,035)	-3%	

15

CITY OF VINCENT NOTE 4 - SUMMARY OF INCOME AND EXPENDITURE BY SERVICE AREAS AS AT 30 JUNE 2021



	Current Budget 2020/21	YTD Budget 30/06/2021	YTD Actual 30/06/2021	YTD Variance	Variance Variance Commentary
	\$	\$	\$	\$	%
Swim School					
Swim School Revenue					
Revenue	(1,074,000)	(1,074,000)	(1,074,486)	(486)	0%
Swim School Revenue Total	(1,074,000)	(1,074,000)	(1,074,486)	(486)	0%
Swim School Indirect Revenue					
Allocations	(4,500)	(4,500)	(4,328)	172	-4%
Swim School Indirect Revenue Total	(4,500)	(4,500)	(4,328)	172	-4%
Swim School Expenditure					
Employee Costs	713,508	713,508	701,154	(12,354)	-2%
Other Employee Costs	6,000	6,000	3,696	(2,304)	-38%
Other Expenses	29,300	29,300	20,231	(9,069)	-31%
Swim School Expenditure Total	748,808	748,808	725,081	(23,727)	-3%
Swim School Indirect Costs					
Allocations	185,310	185,310	172,801	(12,509)	-7%
Swim School Indirect Costs Total	185,310	185,310	172,801	(12,509)	-7%
Swim School Total	(144,382)	(144,382)	(180,931)	(36,549)	25%
Cafe Expenditure					
Employee Costs	34,280	34,280	34,280	0	0%
Cafe Expenditure Total	34,280	34,280	35,019	739	2%
Café Total	34,280	34,280	35,019	739	2%

CITY OF VINCENT NOTE 4 - SUMMARY OF INCOME AND EXPENDITURE BY SERVICE AREAS AS AT 30 JUNE 2021



	Current Budget 2020/21	YTD Budget 30/06/2021	YTD Actual 30/06/2021	YTD Variance	Variance Variance Commentary	
	\$	\$	\$	\$	%	
Retail						
Retail Revenue						
Revenue	(590,000)	(590,000)	(529,322)	60,678	-10% Revenue reduced due to COVID-19 lockdowns	
Retail Revenue Total	(590,000)	(590,000)	(529,322)	60,678	-10%	
Retail Indirect Revenue						
Allocations	(947)	(947)	(962)	(15)	2%	
Retail Indirect Revenue Total	(947)	(947)	(962)	(15)	2%	
Retail Expenditure						
Employee Costs	53,255	53,255	60,031	6,776	13%	
Other Employee Costs	250	250	0	(250)	-100%	
Other Expenses	227,400	227,400	271,766	44,366	20% Favourable variance due to stock purchases.	
Retail Expenditure Total	280,905	280,905	331,798	50,893	18%	
Retail Indirect Costs						
Allocations	77,426	77,426	72,815	(4,611)	-6%	
Retail Indirect Costs Total	77,426	77,426	72,815	(4,611)	-6%	
Retail Total	(232,616)	(232,616)	(125,671)	106,945	-46%	
Health and Fitness						
Health and Fitness Revenue						
Revenue	(138,600)	(138,600)	(134,934)	3,666	-3%	
Health and Fitness Revenue Total	(138,600)	(138,600)	(134,934)	3,666	-3%	
Health and Fitness Indirect Revenue						
Allocations	(1,310,950)	(1,310,950)	(1,615,409)	(304,459)	23%	
Health and Fitness Indirect Revenue Total	(1,310,950)	(1,310,950)	(1,615,409)	(304,459)	23%	
Health and Fitness Expenditure						
Employee Costs	762,459	762,459	614,851	(147,608)	-19% Pending finalisation of payroll accruals	
Other Employee Costs	10,700	10,700	3,339	(7,361)	-69%	
Other Expenses	108,000	108,000	93,859	(14,141)	-13% Underspent on advertising and \$5k music license captured ur	nder Group Fitness
Health and Fitness Expenditure Total	881,159	881,159	712,049	(169,110)	-19%	
Health and Fitness Indirect Costs						
Allocations	541,368	541,368	511,581	(29,787)	-6%	
Health and Fitness Indirect Costs Total	541,368	541,368	511,581	(29,787)	-6%	
Health and Fitness Total	(27,023)	(27,023)	(526,713)	(499,690)	1849%	

17

CITY OF VINCENT NOTE 4 - SUMMARY OF INCOME AND EXPENDITURE BY SERVICE AREAS AS AT 30 JUNE 2021



	Current Budget	YTD Budget	YTD Actual	YTD Variance	Variance Va	ariance Commentary
	2020/21 \$	30/06/2021 \$	30/06/2021 \$		8/	
Group Fitness	•	•	•	\$	%	
Group Fitness Revenue						
Revenue	(70,000)	(70,000)	(78,861)	(8,861)	13%	
Group Fitness Revenue Total	(70,000)	(70,000)	(78,861)	(8,861)	13%	
Group Fitness Indirect Revenue						
Allocations	(445,115)	(445,115)	(451,765)	(6,650)	1%	
Group Fitness Indirect Revenue Total	(445,115)	(445,115)	(451,765)	(6,650)	1%	
Group Fitness Expenditure						
Employee Costs	202,401	202,401	222,068	19,667	10%	
Other Employee Costs	1,000	1,000	447	(553)	-55%	
Other Expenses	145,245	145,245	140,255	(4,990)	-3%	
Group Fitness Expenditure Total	348,646	348,646	362,770	14,124	4%	
Group Fitness Indirect Costs						
Allocations	185,631	185,631	173,789	(11,842)	-6%	
Group Fitness Indirect Costs Total	185,631	185,631	173,789	(11,842)	-6%	
Group Fitness Total	19,162	19,162	5,933	(13,229)	-69%	
Aqua Fitness						
Aqua Fitness Revenue						
Revenue	(13,000)	(13,000)	(15,659)	(2,659)	20%	
Aqua Fitness Revenue Total	(13,000)	(13,000)	(15,659)	(2,659)	20%	
Aqua Fitness Indirect Revenue						
Allocations	(188,562)	(188,562)	(191,381)	(2,819)	1%	
Aqua Fitness Indirect Revenue Total	(188,562)	(188,562)	(191,381)	(2,819)	1%	
Aqua Fitness Expenditure						
Employee Costs	18,284	18,284	26,652	8,368	46%	
Other Employee Costs	0	0	0	0		
Other Expenses	14,600	14,600	8,617	(5,983)	-41%	
Aqua Fitness Expenditure Total	32,884	32,884	35,269	2,385	7%	
Aqua Fitness Indirect Costs						
Allocations	104,660	104,660	97,047	(7,613)	-7%	
Aqua Fitness Indirect Costs Total	104,660	104,660	97,047	(7,613)	-7%	
Aqua Fitness Total	(64,018)	(64,018)	(74,724)	(10,706)	17%	

18

CITY OF VINCENT NOTE 4 - SUMMARY OF INCOME AND EXPENDITURE BY SERVICE AREAS AS AT 30 JUNE 2021



Page 174

	Current Budget	YTD Budget	YTD Actual	YTD Variance	Variance Variance Commentary
	2020/21 \$	30/06/2021 \$	30/06/2021 \$	\$	%
Crèche				•	
Crèche Revenue					
Revenue	(17,000)	(17,000)	(16,424)	576	-3%
Crèche Revenue Total	(17,000)	(17,000)	(16,424)	576	-3%
Crèche Indirect Revenue					
Allocations	(36,717)	(36,717)	(37,266)	(549)	1%
Crèche Indirect Revenue Total	(36,717)	(36,717)	(37,266)	(549)	1%
Crèche Expenditure					
Employee Costs	145,427	145,427	154,150	8,723	6%
Other Employee Costs	750	750	652	(99)	-13%
Other Expenses	2,110	2,110	289	(1,821)	-86%
Crèche Expenditure Total	148,287	148,287	155,091	6,804	5%
Crèche Indirect Costs					
Allocations	93,363	93,363	87,486	(5,877)	-6%
Crèche Indirect Costs Total	93,363	93,363	87,486	(5,877)	-6%
Crèche Total	187,933	187,933	188,887	954	1%

CITY OF VINCENT NOTE 4 - SUMMARY OF INCOME AND EXPENDITURE BY SERVICE AREAS AS AT 30 JUNE 2021



	Current Budget	YTD Budget	YTD Actual	YTD Variance	Variance Variance Commentary
	2020/21 \$	30/06/2021 \$	30/06/2021 \$	\$	%
Customer Service Centre	•	•	•	*	70
Customer Services Centre Expenditure					
Employee Costs	550,070	550,070	462,459	(87,611)	-16% Customer Service staff are supporting the Community Centre.
Other Employee Costs	6,050	6,050	2,692	(3,358)	-56%
Other Expenses	24,550	24,550	21,902	(2,648)	-11%
Customer Services Centre Expenditure Total	580,670	580,670	487,053	(93,617)	-16%
Customer Services Centre Indirect Costs					
Allocations	(580,670)	(580,670)	(485,833)	94,837	-16%
Customer Services Centre Indirect Costs Total	(580,670)	(580,670)	(485,833)	94,837	-16%
Customer Service Centre Total	0	0	1,220	1,220	100%
Library Services					
Library Services Revenue					
Revenue	(10,900)	(10,900)	(14,309)	(3,409)	31%
Library Services Revenue Total	(10,900)	(10,900)	(14,309)	(3,409)	31%
Library Services Expenditure					
Employee Costs	913,928	913,928	925,699	11,771	1%
Other Employee Costs	7,100	7,100	5,926	(1,174)	-17%
Other Expenses	95,000	95,000	66,661	(28,339)	-30% Positive variances are individually immaterial.
Library Services Expenditure Total	1,016,028	1,016,028	998,287	(17,741)	-2%
Library Services Indirect Costs					
Allocations	428,067	428,067	401,017	(27,050)	-6%
Library Occupancy Costs Allocations	13,239	13,239	64,718	51,479	389%
Library Services Indirect Costs Total	441,306	441,306	465,735	24,429	6%
Library Services Total	1,446,434	1,446,434	1,449,713	3,279	0%
Library Building					
Library Occupancy Costs	0.4.700	0.4.700	440.000	45.500	400
Building Maintenance	94,700	94,700	110,289	15,589	16%
Ground Maintenance	5,000	5,000	0	(5,000)	-100%
Other Expenses	163,245	163,245	153,793	(9,452)	-6%
Library Occupancy Costs Total	262,945	262,945	264,082	1,137	0%
Library Indirect Costs					
Allocations	6,185	6,185	6,185	0	0%
Library Occupancy Costs Recovery	(53,826)	(53,826)	(263,188)	(209,362)	389%
Library Indirect Costs Total	(47,641)	(47,641)	(257,003)	(209,362)	439%
Library Building Total	215,304	215,304	7,080	(208,224)	-97%
		-	-		

CITY OF VINCENT NOTE 4 - SUMMARY OF INCOME AND EXPENDITURE BY SERVICE AREAS AS AT 30 JUNE 2021



	Current Budget	YTD Budget	YTD Actual	YTD Variance	Variance	Variance Commentary
	2020/21 \$	30/06/2021 \$	30/06/2021 \$	s	%	
Loftus Community Centre Revenue	•	φ	•	•	76	
Loftus Community Centre Revenue						
Revenue	(56,000)	(56,000)	(67,010)	(11,010)	20%	
	(56,000)	(56,000)	(67,010)	(11,010)	20%	
Loftus Community Centre Revenue Total	(50,000)	(30,000)	(67,010)	(11,010)	2070	
Loftus Community Centre Revenue Total	(56,000)	(56,000)	(67,010)	(11,010)	20%	
Loftus Community Centre Expenditure						
Loftus Community Centre Expenditure						
Employee Costs	89,581	89,581	108,498	18,917	21%	
Other Employee Costs	1,500	1,500	604	(896)	-60%	
Building Maintenance	16,272	16,272	0	(16,272)	-100%	
Other Expenses	41,160	41,160	21,205	(19,955)		Favourable variance of \$11k on electricity and other favourable variances that are individually
						immaterial.
Loftus Community Centre Expenditure Total	148,513	148,513	130,307	(18,206)	-12%	
Loftus Community Centre Expenditure Total	148,513	148,513	130,307	(18,206)	-12%	
Lather Committee Comba bullions (Comba						
Loftus Community Centre Indirect Costs						
Loftus Community Centre Indirect Costs	44,000	44.000	44.770	(0.044)	70/	
Allocations	44,822	44,822	41,778	(3,044)	-7%	
Loftus Community Centre Indirect Costs Total	44,822	44,822	41,778	(3,044)	-7%	
Loftus Community Centre Indirect Costs Total	44,822	44,822	41,778	(3,044)	-7%	

21

CITY OF VINCENT NOTE 4 - SUMMARY OF INCOME AND EXPENDITURE BY SERVICE AREAS AS AT 30 JUNE 2021



	Current Budget	YTD Budget	YTD Actual	YTD Variance	Variance Variance Commentary	
	2020/21	30/06/2021	30/06/2021			
	\$	\$	\$	\$	%	
Senior and Disability Services Revenue						
Senior and Disability Services Revenue						
Revenue	(13,500)	(13,500)	(4,607)	8,893	-66%	
Senior and Disability Services Revenue Total	(13,500)	(13,500)	(4,607)	8,893	-66%	
Senior and Disability Services Revenue Total	(13,500)	(13,500)	(4,607)	8,893	-66%	
Senior and Disability Services Expenditure						
Senior and Disability Services Expenditure Total	20,000	20,000	23,734	3,734	19%	
Senior and Disability Services Expenditure Total	20,000	20,000	23,734	3,734	19%	
Director Strategy and Development Services						
Director Strategy and Development Services						
Employee Costs	316,562	316,562	340,358	23,796	8%	
Other Employee Costs	1,100	1,100	45	(1,055)	-96%	
Other Expenses	1,800	1,800	592	(1,208)	-67%	
Director Strategy and Development Services Total	319,462	319,462	340,995	21,533	7%	
Director Strategy and Development Services Total	319,462	319,462	340,995	21,533	7%	
Director Strategy and Development Ser Indirect Co						
Director Strategy and Development Ser Indirect Co						
Allocations	(319,462)	(319,462)	(340,995)	(21,533)	7%	
Director Strategy and Development Ser Indirect Co Total	(319,462)	(319,462)	(340,995)	(21,533)	7%	
Director Strategy and Development Ser Indirect Co Total	(319,462)	(319,462)	(340,995)	(21,533)	7%	

Item 11.4- Attachment 1

22

CITY OF VINCENT NOTE 4 - SUMMARY OF INCOME AND EXPENDITURE BY SERVICE AREAS AS AT 30 JUNE 2021



	Current Budget 2020/21	YTD Budget 30/06/2021	YTD Actual 30/06/2021	YTD Variance	Variance Variance	e Commentary
Health Administration and Inspection	\$	\$	\$	\$	%	
Health Administration and Inspection						
Health Administration and Inspection Revenue Revenue	(227 009)	(327,008)	(327,063)	(55)	0%	
	(327,008)				0%	
Health Administration and Inspection Revenue Total	(327,008)	(327,008)	(327,063)	(55)	0%	
Health Administration and Inspection Expenditure						
Employee Costs	964,754	964,754	904,759	(59,995)	-6%	
Other Employee Costs	24,815	24,815	16,025	(8,790)	-35%	
Other Expenses	73,540	73,540	25,398	(48,142)		ourable variance on Health programmes, \$9k , bad debts pending review and other favourat rial.
Health Administration and Inspection Expenditure Total	1,063,109	1,063,109	946,182	(116,927)	-11%	
Licetth Administration and leans for to direct Oct						
Health Administration and Inspection Indirect Cost Allocations	538,143	538,143	492,625	(45,518)	-8%	
					-8%	
Health Administration and Inspection Indirect Cost Total	538,143	538,143	492,625	(45,518)	-8%	
Health Administration and Inspection Total	1,274,244	1,274,244	1,111,745	(162,499)	-13%	
Food Control						
Food Control						
Food Control Revenue	(500)	(F00)	0	500	4000/	
Revenue	(500)	(500)	0	500	-100%	
Food Control Revenue Total	(500)	(500)	0	500	-100%	
Food Control Expenditure						
Other Expenses	12,500	12,500	5,269	(7,231)	-58%	
Food Control Expenditure Total	12,500	12,500	5,269	(7,231)	-58%	
Food Control Total	12,000	12,000	5,269	(6,731)	-56%	
Total Control Total	12,000	12,000	5,255	(0).0.7		
Health Clinics						
Health Clinics Revenue	100.00	(00.007)	(00.010)	10.101	404	
Revenue	(28,997)	(28,997)	(29,316)	(319)	1%	
Health Clinics Revenue Total	(28,997)	(28,997)	(29,316)	(319)	1%	
Health Clinics Expenditure						
Building Maintenance	18,600	18,600	28,700	10,100	54%	
Ground Maintenance	0	0	2,091	2,091	100%	
Other Expenses	61,509	61,509	62,175	666	1%	
Health Clinics Expenditure Total	80,109	80,109	92,966	12,857	16%	
III. III. OF THE STATE OF THE S			4.000	0	0%	
Health Clinics Indirect Costs	4.000					
Allocations	1,968	1,968	1,968			
	1,968 1,968	1,968 1,968	1,968 1,968	0	0%	

Item 11.4- Attachment 1

23

CITY OF VINCENT NOTE 4 - SUMMARY OF INCOME AND EXPENDITURE BY SERVICE AREAS AS AT 30 JUNE 2021



	Current Budget 2020/21	YTD Budget 30/06/2021	YTD Actual 30/06/2021	YTD Variance	Variance Variance Commentary
	\$	\$	\$	\$	%
Statutory Planning Services					
Statutory Planning Services Revenue Revenue	(383,530)	(383,530)	(536,449)	(152,919)	40% Favourable variance due to higher than anticipated development application fees.
	(383,530)	(383,530)	(536,449)	(152,919)	40% Pavourable valiance due to riigher tran anticipated development application rees.
Statutory Planning Services Revenue Total	(303,330)	(303,330)	(550,445)	(132,313)	NO /U
Statutory Planning Services Expenditure					
Employee Costs	1,098,225	1,098,225	1,015,395	(82,830)	-8%
Other Employee Costs	13,089	13.089	10,483	(2,606)	-20%
Other Expenses	182,575	182,575	91,931	(90,644)	-50% Favourable variance of \$13k on development application panel fee, \$44k on legal costs, \$29k
					on consultants and other favourable variances that are individually immaterial.
Statutory Planning Services Expenditure Total	1,293,889	1,293,889	1,117,808	(176,081)	-14%
Statutory Flamming Services Expericular Total	1,200,000	1,200,000	1,111,000	(,00.,	-1476
Statutory Planning Services Indirect Costs					
Allocations	541,869	541,869	496,086	(45,783)	-8%
Statutory Planning Services Indirect Costs Total	541,869	541,869	496,086	(45,783)	-8%
Statutory Planning Services Total	1,452,228	1,452,228	1,077,445	(374,783)	-26%
Compliance Services					
Compliance Services Revenue	(40.040)	(40.040)	440.000	(500)	
Revenue	(43,313)	(43,313)	(43,903)	(590)	1%
Compliance Services Revenue Total	(43,313)	(43,313)	(43,903)	(590)	1%
Compliance Services Expenditure					
Compliance Services Expenditure Employee Costs	444,376	444,376	423,917	(20,459)	-5%
Other Employee Costs	12,721	12,721	8,189	(4,532)	-36%
Other Expenses	67,100	67,100	43,469	(23,631)	-35% \$20k legal cost not required.
Compliance Services Expenditure Total	524,197	524,197	475,575	(48,622)	-9%
Compilation Services Experiation Form	,	,	,		
Compliance Services Indirect Costs					
Allocations	251,293	251,293	234,320	(16,973)	-7%
Compliance Services Indirect Costs Total	251,293	251,293	234,320	(16,973)	-7%
Compliance Services Total	732,177	732,177	665,992	(66,185)	-9%

CITY OF VINCENT NOTE 4 - SUMMARY OF INCOME AND EXPENDITURE BY SERVICE AREAS AS AT 30 JUNE 2021



	Current Budget 2020/21 \$	YTD Budget 30/06/2021 \$	YTD Actual 30/06/2021 \$	YTD Variance	Variance Variance Commentary %
Policy and Place Services	•	•	•	\$	%
Policy and Place Services Policy and Place Services Revenue					
Revenue	(5,300)	(5,300)	(4,761)	539	-10%
Policy and Place Services Revenue Total	(5,300)	(5,300)	(4,761)	539	-10%
Folicy and Flace Services Revenue Total	(0,000)	(0,000)	(4,101)		-10/0
Policy and Place Serv Expenditure					
Employee Costs	1,230,977	1,230,977	1,312,334	81,357	7%
Other Employee Costs	13,600	13,600	11,867	(1,733)	-13%
Other Expenses	626,346	626,346	327,775	(298,571)	-48% Variance of works due to projects to be carried forward relating to leisure and strategic
					planning programmes.
Policy and Place Serv Expenditure Total	1,870,923	1,870,923	1,651,976	(218,947)	-12%
Delian and Blace Consists Indicate Cont					
Policy and Place Services Indirect Cost Allocations	660,544	660,544	607,913	(52,631)	-8%
	660,544	660,544	607,913	(52,631) (52,631)	-676 - 8 %
Policy and Place Services Indirect Cost Total	660,544	660,544	607,913	(52,631)	-97/6
Policy and Place Services Total	2,526,167	2,526,167	2,255,128	(271,039)	-11%
Puilding Control					
Building Control					
Building Control Revenue Revenue	(266,050)	(266,050)	(310,987)	(44,937)	17% Building licenses revenue higher than anticipated.
	(266,050)	(266,050)	(310,987)	(44,937)	17% building incerses revenue riigher trian anticipated.
Building Control Revenue Total	(200,000)	(266,050)	(310,987)	(44,937)	1770
Building Control Expenditure					
Employee Costs	317,479	317.479	290,805	(26.674)	-8%
Other Employee Costs	42,064	42.064	66,266	24,202	58% Additional labour cost to cover position.
Other Expenses	10,850	10.850	6,459	(4,391)	-40%
Building Control Expenditure Total	370,393	370,393	363,530	(6,863)	-2%
Building Control Indirect Costs					
Allocations	181,113	181,113	179,983	(1,130)	-1%
Building Control Indirect Costs Total	181,113	181,113	179,983	(1,130)	-1%
Building Control Total	285,456	285,456	232,525	(52,931)	-19%

CITY OF VINCENT NOTE 4 - SUMMARY OF INCOME AND EXPENDITURE BY SERVICE AREAS AS AT 30 JUNE 2021



	Current Budget	YTD Budget	YTD Actual	YTD Variance	Variance	Variance Commentary
	2020/21	30/06/2021	30/06/2021			
	\$	\$	\$	\$	%	
Director Infrastructure and Environment Expe						
Director Infrastructure and Environment Expe						
Employee Costs	394,438	394,438	382,199	(12,239)	-3%	
Other Employee Costs	7,518	7,518	8,665	1,147	15%	
Other Expenses	48,450	48,450	42,363	(6,087)	-13%	
Director Infrastructure and Environment Expe Total	450,406	450,406	433,227	(17,179)	-4%	
Director Infrastructure and Environment Expe Total	450,406	450,406	433,227	(17,179)	-4%	
Director Infrastructure and Environment Indirect						
Director Infrastructure and Environment Indirect Allocations	(450,406)	(450,406)	(427,056)	23,350	-5%	
	(450,406)			,		
Director Infrastructure and Environment Indirect Total	(450,406)	(450,406)	(427,056)	23,350	-5%	
Director Infrastructure and Environment Indirect Total	(450,406)	(450,406)	(427,056)	23,350	-5%	
Ranger Services Administration						
Ranger Services Administration						
Revenue	(3,000)	(3,000)	(17,058)	(14,058)	469%	
Ranger Services Administration Revenue Total	(3,000)	(3,000)	(17,058)	(14,058)	469%	
Ranger Services Administration Expenditure						
Employee Costs	2,324,136	2,324,136	2,276,935	(47,201)	-2%	
Other Employee Costs	51,034	51,034	40,888	(10,146)	-20%	
Other Expenses	385,000	385,000	181,736	(203,264)		Favourable variance - \$150k variance on software licences to be carried forward, \$10k
	,	,	721,722	(===,===,		postage costs not required, \$22k on cctv maintenance and other variances are individually immaterial.
Lease Expenses	3,263	3,263	3,263	(0)	0%	
Ranger Services Administration Expenditure Total	2,763,433	2,763,433	2,502,823	(260,611)	-9%	
Ranger Services Administration Indirect Costs						
Allocations	(2,749,433)	(2,749,433)	(2,484,745)	264,688	-10%	
Ranger Services Administration Indirect Costs Total	(2,749,433)	(2,749,433)	(2,484,745)	264,688	-10%	
Ranger Services Administration Total	11,000	11,000	1,019	(9,981)	-91%	•

CITY OF VINCENT NOTE 4 - SUMMARY OF INCOME AND EXPENDITURE BY SERVICE AREAS AS AT 30 JUNE 2021



	Current Budget	YTD Budget	YTD Actual	YTD Variance	Variance Variance 0	commentar
	2020/21 \$	30/06/2021 \$	30/06/2021 \$	\$	%	
Fire Prevention				•		
Fire Prevention Revenue						
Revenue	(2,500)	(2,500)	(2,350)	150	-6%	
Fire Prevention Revenue Total	(2,500)	(2,500)	(2,350)	150	-6%	
Other Expenses	100	100	0	(100)	-100%	
Fire Prevention Expenditure Total	100	100	0	(100)	-100%	
Fire Prevention Indirect Costs						
Allocations	37,200	37,200	36,574	(626)	-2%	
Fire Prevention Indirect Costs Total	37,200	37,200	36,574	(626)	-2%	
Fire Prevention Total	34,800	34,800	34,224	(576)	-2%	
Animal Control						
Animal Control Revenue						
Revenue	(92,450)	(92,450)	(103,598)	(11,148)	12%	
Animal Control Revenue Total	(92,450)	(92,450)	(103,598)	(11,148)	12%	
Other Expenses	19,800	19,800	23,804	4,004	20%	
Animal Control Expenditure Total	19,800	19,800	23,804	4,004	20%	
Animal Control Indirect Costs						
Allocations	297,714	297,714	281,391	(16,323)	-5%	
Animal Control Indirect Costs Total	297,714	297,714	281,391	(16,323)	-5%	
Animal Control Total	225,064	225,064	201,598	(23,466)	-10%	

Item 11.4- Attachment 1

27

CITY OF VINCENT NOTE 4 - SUMMARY OF INCOME AND EXPENDITURE BY SERVICE AREAS AS AT 30 JUNE 2021



	Current Budget	YTD Budget	YTD Actual	YTD Variance	Variance Variance Com	ment
	2020/21	30/06/2021	30/06/2021			
	\$	\$	\$	\$	%	
Local Laws (Law and Order)						
Local Laws (Law and Order) Revenue	(40.4.050)	(40.4.050)	(400.040)	(00.000)	240/ 5	
Revenue	(134,650)	(134,650)	(163,346)	(28,696)	21% Favourable val permits.	nance d
Local Laws (Law and Order) Revenue Total	(134,650)	(134,650)	(163,346)	(28,696)	21 %	
. ,						
Local Laws (Law and Order) Indirect Costs						
Allocations	476,345	476,345	450,226	(26,119)	-5%	
Local Laws (Law and Order) Indirect Costs Total	476,345	476,345	450,226	(26,119)	-5%	
ocal Laws (Law and Order) Total	341,695	341,695	286,880	(54,815)	-16%	
Abandoned Vehicles						
Abandoned Vehicles Revenue						
Revenue	(9,500)	(9,500)	(13,576)	(4,076)	43%	
Abandoned Vehicles Revenue Total	(9,500)	(9,500)	(13,576)	(4,076)	43%	
Other Expenses	6.000	6.000	2.785	(3.215)	-54%	
•	'	,	,			
Abandoned Vehicles Expenditure Total	6,000	6,000	2,785	(3,215)	-54%	
Abandoned Vehicles Indirect Costs						
Allocations	416.800	416.800	393.948	(22,852)	-5%	
Abandoned Vehicles Indirect Costs Total	416,800	416,800	393,948	(22,852)	-5%	
radinativa venicios mandet dosta lotal	,	,	300,000	,,,		
Abandoned Vehicles Total	413,300	413,300	383,158	(30,143)	-7%	

CITY OF VINCENT NOTE 4 - SUMMARY OF INCOME AND EXPENDITURE BY SERVICE AREAS AS AT 30 JUNE 2021



	Current Budget 2020/21 \$	YTD Budget 30/06/2021 \$	YTD Actual 30/06/2021 \$	YTD Variance	Variance Variance Commentary %
Inspectorial Control	•	•	•	•	70
Inspectorial Control Revenue					
Revenue	(2,072,237)	(2,072,237)	(2,165,097)	(92,860)	4%
Inspectorial Control Revenue Total	(2,072,237)	(2,072,237)	(2,165,097)	(92,860)	4%
Other Expenses	1,144,386	1,144,386	1,202,445	58,059	5%
Inspectorial Control Expenditure Total	1,144,386	1,144,386	1,202,445	58,059	5%
Inspectorial Control Indirect Costs					
Allocations	2,679,443	2,679,443	2,532,523	(146,920)	-5%
Inspectorial Control Indirect Costs Total	2,679,443	2,679,443	2,532,523	(146,920)	-5%
	1,751,592	1,751,592	1,569,872	(181,720)	-10%
Inspectorial Control Total	1,751,592	1,751,592	1,509,672	(181,720)	-1076
Car Park Control					
Car Park Control Revenue					
Revenue	(2,550,038)	(2,550,038)	(2,684,827)	(134,789)	5% Revenue higher than anticipated as a result of increased visitor activity within the City.
Car Park Control Revenue Total	(2,550,038)	(2,550,038)	(2,684,827)	(134,789)	5%
Car Pade Central Expanditure					
Car Park Control Expenditure Ground Maintenance	149,000	149,000	167,042	18,042	12%
Other Expenses	649,022	649,022	760,511	111,489	17% Parking revenue reimbursement higher due to increased revenue.
Car Park Control Expenditure Total	798,022	798,022	927,553	129,531	16%
Car Park Control Experiordire Total	700,022	700,022	321,000	120,001	1070
Car Park Control Total	(1,752,016)	(1,752,016)	(1,757,273)	(5,257)	0%
Kerbside Parking Control					
Kerbside Parking Control Revenue					
Revenue	(2,570,023)	(2,570,023)	(2,747,114)	(177,091)	7%
Kerbside Parking Control Revenue Total	(2,570,023)	(2,570,023)	(2,747,114)	(177,091)	7%
Kerbside Parking Control Expenditure					
Other Expenses	492,763	492,763	547,721	54,958	11% Unfavourable variance due to equipment maintenance costs
Kerbside Parking Control Expenditure Total	492,763	492,763	547,721	54,958	11%
Karbaida Barking Control Tatal	(2,077,260)	(2,077,260)	(2,199,393)	(122,133)	6%
Kerbside Parking Control Total	(2,077,200)	(2,011,200)	(2,133,333)	(122,100)	V/0

CITY OF VINCENT NOTE 4 - SUMMARY OF INCOME AND EXPENDITURE BY SERVICE AREAS AS AT 30 JUNE 2021



Current Budget 2020/21	YTD Budget 30/06/2021	YTD Actual 30/06/2021	YTD Variance	Variance \	Variance Commentary
\$	\$	\$	\$	%	
1,500	1,500	1,868	368	25%	
1,500	1,500	2,521	1,021	68%	
1,500	1,500	2,521	1,021	68%	
0	0	0	0		
0	0	0	0		
0	0	0	0		
50,533	50,533	51,657	1,124	2%	
98,880	98,880	79,027	(19,853)	-20% \$	\$17k Safer Vincent initiative to be spent in FY 21-22, funds to be carried forward.
50,000	50,000	21,345	(28,655)	-57%	
199,413	199,413	152,029	(47,384)	-24%	
24,095	24,095	28,614	4,519	19%	
746	746	3,632	2,886	387%	
24,841	24,841	32,246	7,405	30%	
224,254	224,254	184,275	(00.070)	-18%	
	2020/21 \$ 1,500 1,500 0 0 0 50,533 98,880 50,000 199,413 24,095 746 24,841	2020/21 30/06/2021 \$ \$ \$ \$ \$ \$ \$ \$ \$ \$ \$ \$ \$ \$ \$ \$ \$ \$ \$	2020/21 30/06/2021 30/06/2021 \$ \$ \$ 1,500 1,500 1,868 1,500 1,500 2,521 0 0 0 0 0 0 0 0 0 0 0 0 0 0 0 0 0 0 0 0 0 0 0 0 0 0 0 0 0 0 0 0 0 0 0 0 0 0 0 0 0 0 0 0 0 0 0 0 0 0 0 0 0 0 0 0 20,521 0 0 0 0 0 0 0 0 0 0 0 20,533 51,657 98,880 79,027 50,000 21,345 199,413 152,029 <t< td=""><td>2020/21 30/06/2021 30/06/2021 \$ \$ \$ 1,500 1,500 1,868 368 1,500 1,500 2,521 1,021 1,500 1,500 2,521 1,021 0 0 0 0 0 0 0 0 0 0 0 0 0 0 0 0 0 0 0 0 0 0 0 0 0 0 0 0 0 0 0 0 0 0 0 0 0 0 0 0 0 0 0 0 0 0 0 0 0 0 0 0 0 0 0 0 0 0 0 0 0 0 0 0 0 1,124 0 1,124 0 1,124 0 1,124 0 1,</td><td>2020/21 30/06/2021 30/06/2021 \$ \$ \$ % 1,500 1,500 1,868 368 25% 1,500 1,500 2,521 1,021 68% 1,500 1,500 2,521 1,021 68% 0 0 0 0 0 0 0 0 0 0 0 0 0 0 0 0 0 0 0 0 0 0 0 0 0 0 0 0 0 0 0 0 0 0 0 0 0 0 0 0 0 0 0 0 0 0 0 0 0 0 0 0 0 0 98,880 98,880 79,027 (19,853) -20% 50,000 50,000 21,345 (28,655) -57% 199,413 199,413 152,029 (47,384) -24% 24,095 24,095<</td></t<>	2020/21 30/06/2021 30/06/2021 \$ \$ \$ 1,500 1,500 1,868 368 1,500 1,500 2,521 1,021 1,500 1,500 2,521 1,021 0 0 0 0 0 0 0 0 0 0 0 0 0 0 0 0 0 0 0 0 0 0 0 0 0 0 0 0 0 0 0 0 0 0 0 0 0 0 0 0 0 0 0 0 0 0 0 0 0 0 0 0 0 0 0 0 0 0 0 0 0 0 0 0 0 1,124 0 1,124 0 1,124 0 1,124 0 1,	2020/21 30/06/2021 30/06/2021 \$ \$ \$ % 1,500 1,500 1,868 368 25% 1,500 1,500 2,521 1,021 68% 1,500 1,500 2,521 1,021 68% 0 0 0 0 0 0 0 0 0 0 0 0 0 0 0 0 0 0 0 0 0 0 0 0 0 0 0 0 0 0 0 0 0 0 0 0 0 0 0 0 0 0 0 0 0 0 0 0 0 0 0 0 0 0 98,880 98,880 79,027 (19,853) -20% 50,000 50,000 21,345 (28,655) -57% 199,413 199,413 152,029 (47,384) -24% 24,095 24,095<

CITY OF VINCENT NOTE 4 - SUMMARY OF INCOME AND EXPENDITURE BY SERVICE AREAS AS AT 30 JUNE 2021



	Current Budget	YTD Budget	YTD Actual	YTD Variance	Variance Variance Commentary
	2020/21 \$	30/06/2021 \$	30/06/2021 \$	s	%
Engineering Design Services				·	,,
Engineering Design Services Revenue					
Revenue	(6,000)	(6,000)	(2,872)	3,128	-52%
Engineering Design Services Revenue Total	(6,000)	(6,000)	(2,872)	3,128	-52%
Engineering Design Services Expenditure					
Employee Costs	564,141	564,141	596,966	32,825	6%
Other Employee Costs	39,213	39,213	88,396	49,183	125% Unfavourable variance as some of the capital projects are incorrectly costed and will be journalled in final report.
Other Expenses	123,450	123,450	100,362	(23,088)	-19% Favourable variance of \$14k on Asset Management and other variances are individually immaterial.
Operating Projects	180,124	180,124	180,124	0	0%
Engineering Design Services Expenditure Total	906,928	906,928	965,848	58,920	6%
Engineering Design Services Indirect Costs					
Engineering Design Services Indirect Costs Allocations	292,753	292,753	291,502	(1,251)	0%
Engineering Design Services Indirect Costs Total	292,753	292,753	291,502	(1,251)	0%
Engineering Design Services Indirect Costs Total	202,700	202,700	231,002	(1,201)	V/V
Engineering Design Services Total	1,193,681	1,193,681	1,254,478	60,797	5%
Bike Station Expenditure					
Bike Station Expenditure					
Other Expenses	6,000	6,000	1,489	(4,511)	-75%
Bike Station Expenditure Total	6,000	6,000	1,489	(4,511)	-75%
Bike Station Expenditure Total	6,000	6,000	1,489	(4,511)	-75%
Street Lighting					
Street Lighting Revenue					
Revenue	(24,500)	(24,500)	(24,641)	(141)	1%
Street Lighting Revenue Total	(24,500)	(24,500)	(24,641)	(141)	1%
Street Lighting Expenditure					
Other Expenses	756,000	756,000	665,443	(90,557)	-12% Favourable variance of utility invoices.
Street Lighting Expenditure Total	756,000	756,000	665,443	(90,557)	-12%
Street Lighting Total	731,500	731,500	640,802	(90,698)	-12%

31

CITY OF VINCENT NOTE 4 - SUMMARY OF INCOME AND EXPENDITURE BY SERVICE AREAS AS AT 30 JUNE 2021



	Current Budget	YTD Budget	YTD Actual	YTD Variance	Variance	
	2020/21	30/06/2021	30/06/2021			
	\$	\$	\$	\$	%	
Bus Shelter						
Bus Shelter Revenue						
Revenue	(64,000)	(64,000)	(56,447)	7,553	-12%	
Bus Shelter Revenue Total	(64,000)	(64,000)	(56,447)	7,553	-12%	
Other Expenses	134,241	134,241	136,574	2,333	2%	
Bus Shelter Expenditure Total	134,241	134,241	136,574	2,333	2%	
us Shelter Total	70,241	70,241	80,127	9,886	14%	
Parking and Street Name Signs Expenditure						
Parking and Street Name Signs Expenditure						
Other Expenses	90,000	90,000	85,658	(4,342)	-5%	
Parking and Street Name Signs Expenditure Total	90,000	90,000	85,658	(4,342)	-5%	
arking and Street Name Signs Expenditure Total	90,000	90,000	85,658	(4,342)	-5%	
<u> rossovers</u>						
Crossovers Revenue						
Revenue	(500)	(500)	0	500	-100%	
Crossovers Revenue Total	(500)	(500)	0	500	-100%	
Crossovers Expenditure						
Other Expenses	15,000	15,000	17,809	2,809	19%	
Crossovers Expenditure Total	15,000	15,000	17,809	2,809	19%	
crossovers Total	14,500	14,500	17,809	3,309	23%	

Item 11.4- Attachment 1

32

CITY OF VINCENT NOTE 4 - SUMMARY OF INCOME AND EXPENDITURE BY SERVICE AREAS AS AT 30 JUNE 2021



	Current Budget	YTD Budget	YTD Actual	YTD Variance	Variance Variance Commer
	2020/21 \$	30/06/2021 \$	30/06/2021 \$	\$	%
Roads Linemarking Expenditure	•	•	•	*	70
Roads Linemarking Expenditure					
Other Expenses	68,000	68.000	74,810	6,810	10%
Roads Linemarking Expenditure Total	68,000	68,000	74,810	6,810	10%
Roads Linemarking Expenditure Total	68,000	68,000	74,810	6,810	10%
Roads Linemarking Expenditure Total	00,000	00,000	74,010	0,010	1070
Tree Lighting Leederville Expenditure					
Tree Lighting Leederville Expenditure					
Other Expenses	70,000	70,000	67,364	(2,636)	-4%
Tree Lighting Leederville Expenditure Total	70,000	70,000	67,364	(2,636)	-4%
Tree Lighting Leederville Expenditure Total	70,000	70,000	67,364	(2,636)	-4%
5.11.5					
Parklets Expenditure					
Parklets Expenditure	3,500	3.500	695	(2,805)	-80%
Other Expenses		,			
Parklets Expenditure Total	3,500	3,500	695	(2,805)	-80%
Parklets Expenditure Total	3,500	3,500	695	(2,805)	-80%
Environmental Services					
Environmental Services Revenue					
Revenue	(14,000)	(14,000)	(10,466)	3,534	-25%
Environmental Services Revenue Total	(14,000)	(14,000)	(10,466)	3,534	-25%
Environmental Services Expenditure					
Employee Costs	90,279	90.279	92.396	2.117	2%
Other Expenses	203,290	203,290	187,111	(16,179)	-8%
Environmental Services Expenditure Total	293,569	293,569	279,507	(14,062)	-5%
Environmental Services Indirect Costs					
Allocations	45,359	45,359	43.032	(2,327)	-5%
Environmental Services Indirect Costs Total	45,359	45,359	43,032	(2,327)	-5%
Environmental services indirect Costs Total	43,003	40,000	40,002	(2,021)	-0/0
Environmental Services Total	324,928	324,928	312,073	(12,855)	-4%

Item 11.4- Attachment 1

33

CITY OF VINCENT NOTE 4 - SUMMARY OF INCOME AND EXPENDITURE BY SERVICE AREAS AS AT 30 JUNE 2021



	Current Budget	YTD Budget	YTD Actual	YTD Variance	Variance Variance Commentary	
	2020/21 \$	30/06/2021 \$	30/06/2021 \$	\$	%	
Property Management Administration	•	•	•	•	70	
Property Management Administration Revenue						
Revenue	(2,000)	(2,000)	(2,421)	(421)	21%	
Property Management Administration Revenue Total	(2,000)	(2,000)	(2,421)	(421)	21%	
Property Management Administration Expenditure						
Employee Costs	322,887	322,887	302,455	(20,432)	-6%	
Other Employee Costs	5,100	5,100	5,100	0	0%	
Other Expenses	17,000	17,000	27,088	10,088	59%	
Property Management Administration Expenditure Total	344,987	344,987	334,643	(10,344)	-3%	
Property Management Administration Indirect Costs						
Allocations	150,968	150,968	140,025	(10,943)	-7%	
Property Management Administration Indirect Costs Total	150,968	150,968	140,025	(10,943)	-7%	
Property Management Administration Total	493,955	493,955	472,247	(21,708)	-4%	
Civic Centre Building						
Civic Centre Building Expenditure						
Building Maintenance	182,000	182,000	222,493	40,493	22% Unfavourable variance, maintenance higher than budget estimates.	
Ground Maintenance	52,050	52,050	34,021	(18,029)	-35% Favourable variance, no major maintenance required.	
Other Expenses	654,302	654,302	449,530	(204,772)	-31%	
Civic Centre Building Expenditure Total	888,352	888,352	706,044	(182,308)	-21%	
Civic Centre Building Indirect Costs						
Allocations	(888,352)	(888,352)	(699,040)	189,312	-21%	
Civic Centre Building Indirect Costs Total	(888,352)	(888,352)	(699,040)	189,312	-21%	
Civic Centre Building Total	0	0	7,004	7,004	100%	

CITY OF VINCENT NOTE 4 - SUMMARY OF INCOME AND EXPENDITURE BY SERVICE AREAS AS AT 30 JUNE 2021



	Current Budget 2020/21	YTD Budget 30/06/2021	YTD Actual 30/06/2021	YTD Variance	Variance \
	\$	\$	\$	\$	%
hild Care Centres and Play Groups					
Child Care Centres and Play Groups Revenue					
Revenue	(9,474)	(9,474)	(8,865)	609	-6%
Child Care Centres and Play Groups Revenue Total	(9,474)	(9,474)	(8,865)	609	-6%
Child Care Centres and Play Groups Expenditure					
Building Maintenance	7,150	7,150	57,136	49,986	699% Sto Mo
Ground Maintenance	500	500	488	(12)	-2%
Other Expenses	47,359	47,359	44,145	(3,214)	-7%
Child Care Centres and Play Groups Expenditure Total	55,009	55,009	101,768	46,759	85%
Child Care Centres and Play Groups Indirect Costs					
Allocations	2,441	2,441	2.441	0	0%
Child Care Centres and Play Groups Indirect Costs Total	2,441	2,441	2,441	0	0%
Child Care Centres and Play Groups Total	47,976	47,976	95,344	47,368	99%
· · ·					
Pre Schools and Kindergartens					
Pre Schools and Kindergartens Revenue	(04.040)	(04.040)	400.044	(4.405)	00/
Revenue	(61,849)	(61,849)	(63,014)	(1,165)	2%
Pre Schools and Kindergartens Revenue Total	(61,849)	(61,849)	(63,014)	(1,165)	2%
Pre Schools and Kindergartens Expenditure					
Building Maintenance	2,725	2,725	4,536	1,811	66%
Other Expenses	50,576	50,576	51,380	804	2%
Pre Schools and Kindergartens Expenditure Total	53,301	53,301	55,916	2,615	5%
Pre Schools and Kindergartens Indirect Costs					
Allocations	1,749	1,749	1,749	0	0%
Pre Schools and Kindergartens Indirect Costs Total	1,749	1,749	1,749	0	0%

CITY OF VINCENT NOTE 4 - SUMMARY OF INCOME AND EXPENDITURE BY SERVICE AREAS AS AT 30 JUNE 2021



	Current Budget 2020/21 \$	YTD Budget 30/06/2021 \$	YTD Actual 30/06/2021 \$	YTD Variance	Variance	Variance Commentary
Community and Welfare Centres	•	•	•	•	76	
Community and Welfare Centres Community and Welfare Centres Revenue						
Revenue	(43,730)	(43,730)	(49,398)	(5,668)	13%	
Community and Welfare Centres Revenue Total	(43,730)	(43,730)	(49,398)	(5,668)	13%	
Community and Wellare Centres Revenue Total	(40,700)	(40,700)	(45,550)	(0,000)	1070	
Community and Welfare Centres Expenditure						
Building Maintenance	31,050	31.050	51.836	20,786	67%	Unfavourable variance, maintenance higher than budget estimates.
Ground Maintenance	8,350	8,350	1,567	(6,783)	-81%	onarca abo rananco, mantenarco ingrior alan baagot cominato.
Other Expenses	176,281	176,281	161,027	(15,254)	-9%	
Community and Welfare Centres Expenditure Total	215,681	215,681	214,430	(1,251)	-1%	
Community and Wellare Centres Experiordre Total	210,001	210,001	211,100	(1,201)		
Community and Welfare Centres Indirect Costs						
Allocations	7,677	7,677	7,677	0	0%	
Community and Welfare Centres Indirect Costs Total	7,677	7,677	7,677	0	0%	
Community and Wenare Centres maneet Costs Total	.,	.,	.,	-		
Community and Welfare Centres Total	179,628	179,628	172,709	(6,919)	-4%	
Department of Sports and Recreation Building						
Dept of Sports and Recreation Building Revenue						
Revenue	(823,580)	(823,580)	(839,327)	(15,747)	2%	
Dept of Sports and Recreation Building Revenue Total	(823,580)	(823,580)	(839,327)	(15,747)	2%	
Dept of Sports and Recreation Building Expenditure						
Building Maintenance	97,000	97,000	77,044	(19,956)	-21%	
Ground Maintenance	8,250	8,250	146	(8,104)	-98%	
Other Expenses	887,536	887,536	1,390,494	502,958		Payments received in advance for the lease incentive. Adjustment to be processed for year-
Other Expenses	667,550	007,000	1,550,454	302,830		end
Dept of Sports and Recreation Building Expenditure Total	992,786	992,786	1,467,684	474,898	48%	
Dept of Sports and Recreation Building Indirect Costs						
Allocations	12,811	12,811	12,811	0	0%	
Dept of Sports and Recreation Building Indirect Costs Total	12,811	12,811	12,811	0	0%	
	400.017	400.047	044.462	150.45	05001	
Department of Sports and Recreation Building Total	182,017	182,017	641,168	459,151	252%	

CITY OF VINCENT NOTE 4 - SUMMARY OF INCOME AND EXPENDITURE BY SERVICE AREAS AS AT 30 JUNE 2021



	Current Budget	YTD Budget	YTD Actual	YTD Variance	Variance
	2020/21	30/06/2021	30/06/2021		
	\$	\$	\$	\$	%
ib Stadium					
nib Stadium Revenue					
Revenue	(27,847)	(27,847)	(27,847)	(0)	0%
nib Stadium Revenue Total	(27,847)	(27,847)	(27,847)	(0)	0%
nib Stadium Expenditure					
Other Expenses	2,028,810	2,028,810	1,859,743	(169,067)	-8%
nib Stadium Expenditure Total	2,028,810	2,028,810	1,859,743	(169,067)	-8%
ib Stadium Total	2,000,963	2,000,963	1,831,895	(169,068)	-8%
eederville Oval					
Leederville Oval Revenue					
Revenue	(156,639)	(156,639)	(159,169)	(2,530)	2%
Leederville Oval Revenue Total	(156,639)	(156,639)	(159,169)	(2,530)	2%
Leederville Oval Expenditure					
Building Maintenance	19,700	19,700	22,226	2,526	13%
Ground Maintenance	100,000	100,000	85,486	(14,514)	-15%
Other Expenses	456,577	456,577	437,099	(19,478)	-4%
Leederville Oval Expenditure Total	576,277	576,277	544,812	(31,465)	-5%
Leederville Oval Indirect Costs					
Allocations	13,365	13,365	13,365	0	0%
Leederville Oval Indirect Costs Total	13,365	13,365	13,365	0	0%
Leederville Ovar maneet Costs Total					

CITY OF VINCENT NOTE 4 - SUMMARY OF INCOME AND EXPENDITURE BY SERVICE AREAS AS AT 30 JUNE 2021



	Current Budget	YTD Budget	YTD Actual	YTD Variance	Variance	Variance Commentary
	2020/21 \$	30/06/2021 \$	30/06/2021 \$	\$	%	
Loftus Centre				·		
Loftus Centre Revenue						
Revenue	(614,302)	(614,302)	(563,329)	50,973	-8%	
Loftus Centre Revenue Total	(614,302)	(614,302)	(563,329)	50,973	-8%	
Loftus Centre Expenditure						
Building Maintenance	227,500	227,500	169,312	(58,188)	-26%	Favourable variance as no major works were required, possible savings.
Ground Maintenance	41,450	41,450	32,497	(8,953)	-22%	
Other Expenses	746,658	746,658	688,132	(58,526)	-8%	
Loftus Centre Expenditure Total	1,015,608	1,015,608	889,941	(125,667)	-12%	
Loftus Centre Indirect Costs						
Allocations	24,424	24,424	24,424	0	0%	
Loftus Centre Indirect Costs Total	24,424	24,424	24,424	0	0%	
Loftus Centre Total	425,730	425,730	351,036	(74,694)	-18%	
Public Halls						
Public Halls Revenue						
Revenue	(215,659)	(215,659)	(170,380)	45,279	-21%	Unfavourable variance, \$42k main hall hire lower than budget estimates.
Public Halls Revenue Total	(215,659)	(215,659)	(170,380)	45,279	-21%	
Public Halls Expenditure						
Building Maintenance	192,000	192,000	223,371	31,371	16%	
Ground Maintenance	22,500	22,500	17,604	(4,896)	-22%	
Other Expenses	275,060	275,060	271,235	(3,825)	-1%	
Public Halls Expenditure Total	489,560	489,560	512,211	22,651	5%	
Public Halls Indirect Costs						
Allocations	6,438	6,438	6,438	0	0%	
Public Halls Indirect Costs Total	6,438	6,438	6,438	0	0%	
Public Halls Total	280,339	280,339	348,269	67,930	24%	

CITY OF VINCENT NOTE 4 - SUMMARY OF INCOME AND EXPENDITURE BY SERVICE AREAS AS AT 30 JUNE 2021



	Current Budget	YTD Budget	YTD Actual	YTD Variance	Variance Variance Com
	2020/21 \$	30/06/2021 \$	30/06/2021 \$	\$	%
Reserves Pavilions and Facilities			*	•	70
Reserves Pavilions and Facilities Revenue					
Revenue	(25,672)	(25,672)	(21,094)	4,578	-18%
Reserves Pavilions and Facilities Revenue Total	(25,672)	(25,672)	(21,094)	4,578	-18%
Reserves Pavilions and Facilities Expenditure					
Building Maintenance	390,901	390,901	404,058	13,157	3%
Ground Maintenance	3,500	3,500	0	(3,500)	-100%
Other Expenses	317,639	317,639	299,357	(18,282)	-6%
Reserves Pavilions and Facilities Expenditure Total	712,040	712,040	703,416	(8,624)	-1%
Reserves Pavilions and Facilities Indirect Costs					
Allocations	6,501	6,501	6,501	0	0%
Reserves Pavilions and Facilities Indirect Costs Total	6,501	6,501	6,501	0	0%
Reserves Pavilions and Facilities Total	692,869	692,869	688,823	(4,046)	-1%
Sporting Clubs Buildings					
Ground Maintenance	2,000	2,000	0	(2,000)	-100%
Other Expenses	744,094	744,094	707,395	(36,699)	-5%
Sporting Clubs Buildings Expenditure Total	963,294	963,294	926,647	(36,647)	-4%
Sporting Clubs Buildings Indirect Costs					
Allocations	31,149	31,149	31,149	0	0%
Sporting Clubs Buildings Indirect Costs Total	31,149	31,149	31,149	0	0%
Sporting Clubs Buildings Total	872,161	872,161	824,937	(47,224)	-5%

CITY OF VINCENT NOTE 4 - SUMMARY OF INCOME AND EXPENDITURE BY SERVICE AREAS AS AT 30 JUNE 2021



	Current Budget 2020/21	YTD Budget 30/06/2021	YTD Actual 30/06/2021	YTD Variance		Variance Commentary
	\$	\$	\$	\$	%	
Parks and Reserves Administration						
Parks and Reserves Administration Revenue						
Revenue	(3,200)	(3,200)	(3,455)	(255)	8%	
Parks and Reserves Administration Revenue Total	(3,200)	(3,200)	(3,455)	(255)	8%	
Parks and Reserves Administration Expenditure						
Employee Costs	1,047,503	1,047,503	1,024,877	(22,626)	-2%	
Other Employee Costs	72,825	72,825	74,171	1,346	2%	
Other Expenses	198,654	198,654	170,480	(28,174)	-14%	\$15k favourable variance on consultants and other variances that are individually immaterial.
Parks and Reserves Administration Expenditure Total	1,318,982	1,318,982	1,269,528	(49,454)	-4%	
Parks and Reserves Administration Indirect Costs						
Allocations	1,478,907	1,478,907	1,414,052	(64,855)	-4%	
On Costs Recovery	(1,497,018)	(1,497,018)	(1,145,878)	351,140	-23%	
Parks and Reserves Administration Indirect Costs Total	(18,111)	(18,111)	268,175	286,286	-1581%	
Parks and Reserves Administration Total	1,297,671	1,297,671	1,534,247	236,576	18%	
Parks and Reserves_						
Parks and Reserves Revenue						
Revenue	(9,300)	(9,300)	(51,503)	(42,203)	454%	Favourable variance, ground hire revenue higher than anticipated
Parks and Reserves Revenue Total	(9,300)	(9,300)	(51,503)	(42,203)	454%	
Parks and Reserves Expenditure						
Parks and Reserves Expenditure Total	2,773,893	2,773,893	2,620,181	(153,712)	-6%	
Parks and Reserves Indirect Costs						
Allocations	364	364	364	0	0%	
Parks and Reserves Indirect Costs Total	364	364	364	0	0%	
Parks and Reserves Total	2,764,957	2,764,957	2,569,043	(195,914)	-7%	

CITY OF VINCENT NOTE 4 - SUMMARY OF INCOME AND EXPENDITURE BY SERVICE AREAS AS AT 30 JUNE 2021



	Current Budget	YTD Budget	YTD Actual	YTD Variance	Variance Variance Commentary
	2020/21 \$	30/06/2021 \$	30/06/2021 \$		e.
Sporting Grounds	•	P	•	\$	%
Sporting Grounds Sporting Grounds Revenue					
Revenue	(14,680)	(14,680)	(44,828)	(30,148)	205% Favourable variance, reserves and ground hire revenue higher than anticip
Sporting Grounds Revenue Total	(14,680)	(14,680)	(44,828)	(30,148)	205%
Sporting Grounds Revenue Total	(14,000)	(14,000)	(44,020)	(00,140)	20070
Sporting Grounds Expenditure					
Sporting Grounds Expenditure Total	1,712,703	1,712,703	1,635,709	(76,994)	-4%
Sporting Grounds Total	1,698,023	1,698,023	1,590,881	(107,142)	-6%
Road Reserves Expenditure					
Road Reserves Expenditure					
Ground Maintenance	328,005	328,005	334,987	6,982	2%
Other Expenses	10,700	10,700	19,043	8,343	78%
Road Reserves Expenditure Total	338,705	338,705	354,030	15,325	5%
Road Reserves Expenditure Total	338,705	338,705	354,030	15,325	5%
Parks Other					
Parks Other Revenue					
Revenue	(219,425)	(219,425)	(217,425)	2,000	-1%
Parks Other Revenue Total	(219,425)	(219,425)	(217,425)	2,000	-1%
Parks Other Expenditure					
Other Expenses	1,478,450	1,478,450	1,514,894	36,444	2%
Money/Monger Street Trees Surgery	0	0	12,772	12,772	100%
Parks Other Expenditure Total	1,478,450	1,478,450	1,527,666	49,216	3%
Parks Other Total	1,259,025	1,259,025	1,310,241	51,216	4%

CITY OF VINCENT NOTE 4 - SUMMARY OF INCOME AND EXPENDITURE BY SERVICE AREAS AS AT 30 JUNE 2021



	Current Budget 2020/21 \$	YTD Budget 30/06/2021 \$	YTD Actual 30/06/2021	YTD Variance	Variance Variance Commentary %	
Processable Waste Collection						
Processable Waste Collection Revenue						
Revenue	(314,450)	(314,450)	(277,865)	36,585	-12% \$24k lower than budget estimates on additional rubbish services.	
Processable Waste Collection Revenue Total	(314,450)	(314,450)	(277,865)	36,585	-12%	
Processable Waste Collection Expenditure						
Employee Costs	992,177	992,177	1,004,437	12,260	1%	
Other Expenses	3,906,901	3,906,901	3,761,957	(144,944)	-4%	
Operating Projects	80,000	80,000	33,556	(46,444)	-58% Favourable variance relating to FOGO marketing campaign which is carried forward.	
Processable Waste Collection Expenditure Total	5,036,506	5,036,506	4,837,800	(198,706)	-4%	
Processable Waste Collection Indirect Costs						
Allocations	873,896	873,896	825,452	(48,444)	-6%	
On Costs Recovery	(876,250)	(876,250)	(688,914)	187,336	-21%	
Processable Waste Collection Indirect Costs Total	(2,354)	(2,354)	136,538	138,892	-5900%	
Processable Waste Collection Total	4,719,702	4,719,702	4,696,473	(23,229)	0%	
Other Waste Services						
Other Waste Services Revenue						
Revenue	(15,000)	(15,000)	(15,566)	(566)	4%	
Other Waste Services Revenue Total	(15,000)	(15,000)	(15,566)	(566)	4%	
Other Waste Services Expenditure						
Other Expenses	512,992	512,992	432,293	(80,699)	-16% Favourable variance on general maintenance.	
Household Hazardous Waste Collection Day	3,900	3,900	2,439	(1,461)	-37%	
Other Waste Services Expenditure Total	516,892	516,892	434,732	(82,160)	-16%	
Recycling Revenue Total	0	0	0	0		
Recycling Expenditure						
Recycling Expenditure	965,000	965,000	874,369	(90,631)	-9% \$49k variance on recycling collection and \$26k on maintenance.	
Recycling Expenditure Total	965,000	965,000	874,369	(90,631)	-9%	

Item 11.4- Attachment 1

42

CITY OF VINCENT NOTE 4 - SUMMARY OF INCOME AND EXPENDITURE BY SERVICE AREAS AS AT 30 JUNE 2021



	Current Budget	YTD Budget	YTD Actual	YTD Variance	Variance Va	riance Commentary
	2020/21 \$	30/06/2021 \$	30/06/2021 \$	\$	%	
Public Works Overhead				•		
Public Works Overhead Revenue						
Revenue	(61,700)	(61,700)	(96,068)	(34,368)	56% Va	riance due to retention of trust fur
Public Works Overhead Revenue Total	(61,700)	(61,700)	(96,068)	(34,368)	56%	
Public Works Overhead Expenditure						
Employee Costs	438,017	438,017	425,866	(12,151)	-3%	
Other Employee Costs	45,059	45,059	25,477	(19,582)	-43%	
Other Expenses	58,850	58,850	59,838	988	2%	
Public Works Overhead Expenditure Total	541,926	541,926	511,181	(30,745)	-6%	
Public Works Overhead Indirect Costs						
Allocations	639,898	639,898	604,908	(34,990)	-5%	
On Costs Recovery	(191,782)	(191,782)	(451,383)	(259,601)	135%	
Public Works Overhead Indirect Costs Total	448,116	448,116	153,526	(294,590)	-66%	
Public Works Overhead Total	928,342	928,342	568,639	(359,703)	-39%	
<u>Plant Operating</u>						
Other Expenses	1,856,692	1,856,692	1,678,890	(177,802)	-10%	
Plant and Equipment - Revaluation Decrem	0	0	0	0		
Plant Operating Expenditure Total	1,856,692	1,856,692	1,678,890	(177,802)	-10%	
Plant Operating Indirect Costs						
Allocations	(1,102,377)	(1,102,377)	(1,343,699)	(241,322)	22%	
Plant Operating Indirect Costs Total	(1,102,377)	(1,102,377)	(1,343,699)	(241,322)	22%	
Plant Operating Total	754,315	754,315	335,191	(419,124)	-56%	
Recoverable Works						
Recoverable Works Revenue						
Revenue	(12,309)	(12,309)	(20,809)	(8,500)	69%	
Recoverable Works Revenue Total	(12,309)	(12,309)	(20,809)	(8,500)	69%	
Recoverable Works Expenditure						
Other Expenses	12,309	12,309	20,639	8,330	68%	
Recoverable Works Expenditure Total	12,309	12,309	20,639	8,330	68%	
Recoverable Works Total	0	0	(170)	(170)	100%	

CITY OF VINCENT NOTE 4 - SUMMARY OF INCOME AND EXPENDITURE BY SERVICE AREAS AS AT 30 JUNE 2021



	Current Budget	YTD Budget	YTD Actual	YTD Variance	Variance V	ariance Commentary
	2020/21	30/06/2021	30/06/2021			
	\$	\$	\$	\$	%	
<u>Drainage Expenditure</u>	270 442	272 442	201721	0.050	20/	
Other Expenses	376,443	376,443	384,701	8,258	2%	
Drainage Expenditure Total	376,443	376,443	384,701	8,258	2%	
Drainage Expenditure Total	376,443	376,443	384,701	8,258	2%	
Footpaths/Cycleways Expenditure	4.040.454		4 070 074			
Other Expenses	1,049,151	1,049,151	1,072,974	23,823	2%	
Footpaths/Cycleways Expenditure Total	1,049,151	1,049,151	1,072,974	23,823	2%	
Leederville Gdn Retirement Village Indirect Costs Total	0	0	0	0		
Rights of Way Expenditure						
Other Expenses	284,292	284,292	247,727	(36,565)	-13% V	ariance due to depreciation not been processed for June 2021.
Rights of Way Expenditure Total	284,292	284,292	247,727	(36,565)	-13%	,
Rights of Way Expenditure Total	284,292	284,292	247,727	(36,565)	-13%	
Roads Expenditure	2 400 070	2 400 070	2.000.022	(200.242)	70/ 1	t-i t t ti-ft
Other Expenses	3,199,876	3,199,876	2,990,633	(209,243)		ariance due to depreciation not been processed for June 2021.
Roads Expenditure Total	3,199,876	3,199,876	2,990,633	(209,243)	-7%	
Roads Expenditure Total	3,199,876	3,199,876	2,990,633	(209,243)	-7%	
Street Cleaning Evenenditure						
Street Cleaning Expenditure						
Street Cleaning Expenditure Other Expenses	1,303,615	1,303,615	1,145,876	(157,739)	120/ 0	avourable variance on general maintenance works.
	-,,	.,,	.,,	()		avourable variance on general maintenance works.
Street Cleaning Expenditure Total	1,303,615	1,303,615	1,145,876	(157,739)	-12%	
Street Cleaning Expenditure Total	1,303,615	1,303,615	1,145,876	(157,739)	-12%	

CITY OF VINCENT NOTE 4 - SUMMARY OF INCOME AND EXPENDITURE BY SERVICE AREAS AS AT 30 JUNE 2021



	Current Budget	YTD Budget	YTD Actual	YTD Variance	Variance Variance Co	mmentar
	2020/21	30/06/2021	30/06/2021			
	\$	\$	\$	\$	%	
Traffic Control for Roadworks Expenditure						
Traffic Control for Roadworks Expenditure						
Other Expenses	85,000	85,000	120,881	35,881	42%	
Traffic Control for Roadworks Expenditure Total	85,000	85,000	120,881	35,881	42%	
Roadwork Signs and Barricades Expenditure Total	2,000	2,000	3,486	1,486	74%	
Sump Expenditure						
Sump Expenditure						
Other Expenses	500	500	791	291	58%	
Sump Expenditure Total	500	500	791	291	58%	
Sump Expenditure Total	500	500	791	291	58%	
Works Depot Revenue						
Works Depot Revenue						
Revenue	(1,259)	(1,259)	(993)	266	-21%	
Works Depot Revenue Total	(1,259)	(1,259)	(993)	266	-21%	
Works Depot Revenue Total	(1,259)	(1,259)	(993)	266	-21%	

CITY OF VINCENT NOTE 4 - SUMMARY OF INCOME AND EXPENDITURE BY SERVICE AREAS AS AT 30 JUNE 2021



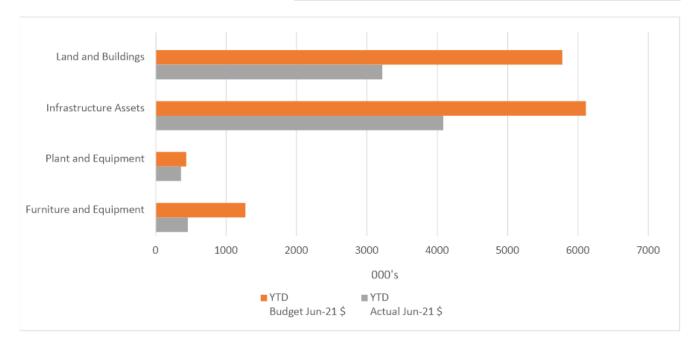
	Current Budget	YTD Budget	YTD Actual	YTD Variance	Variance Variance Commentary
	2020/21	30/06/2021	30/06/2021		
	\$	\$	\$	\$	%
Works Depot					
Works Depot Expenditure					
Employee Costs	183,986	183,986	176,240	(7,746)	-4%
Other Employee Costs	2,500	2,500	1,230	(1,270)	-51%
Other Expenses	9,750	9,750	1,755	(7,995)	-82%
Works Depot Expenditure Total	196,236	196,236	179,225	(17,011)	-9%
Works Depot Indirect Costs					
Allocations	(199,441)	(199,441)	(178,233)	21,208	-11%
Works Depot Indirect Costs Total	(199,441)	(199,441)	(178,233)	21,208	-11%
Works Depot Total	(3,205)	(3,205)	993	4,198	-131%
Depot Building					
Depot Occupancy Costs					
Building Maintenance	90,000	90,000	126,516	36,516	41% Maintenance works higher than estimated.
Depot Occupancy Costs Total	329,068	329,068	351,389	22,321	7%
Depot Indirect Costs					
Allocations	(329,068)	(329,068)	(350,849)	(21,781)	7%
Depot Indirect Costs Total	(329,068)	(329,068)	(350,849)	(21,781)	7%
Depot Building Total	0	0	540	540	100%
Net Operating	6,612,128	6,612,128	2,193,039	(4,419,089)	-67%

-

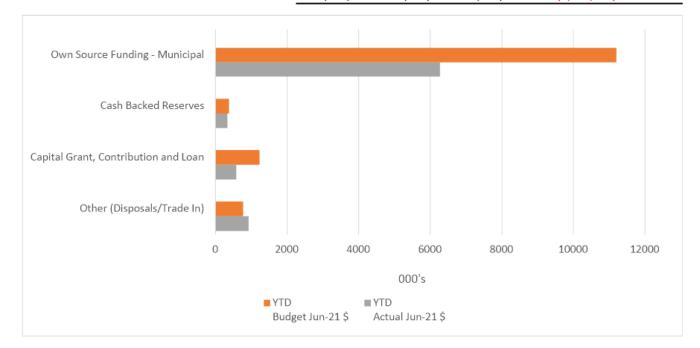
CITY OF VINCENT NOTE 5 - CAPITAL WORKS SCHEDULE 2020/21 AS AT 30 JUNE 2021



CAPITAL EXPENDITURE	Revised Budget 2020/21	YTD Budget Jun-21	YTD Actual Jun-21	YTD Variance	Variance
	\$	\$	\$	\$	%
Land and Buildings	5,776,604	5,776,604	3,218,065	(2,558,539)	-44%
Infrastructure Assets	6,112,230	6,112,230	4,084,150	(2,028,080)	-33%
Plant and Equipment	432,002	432,002	357,906	(74,096)	-17%
Furniture and Equipment	1,272,100	1,272,100	453,740	(818,360)	-64%
Total	13,592,936	13,592,936	8,113,860	(5,479,076)	-40%



FUNDING	Revised Budget 2020/21	YTD Budget Jun-21	YTD Actual Jun-21	YTD Variance	Variance
	\$	\$	\$	\$	%
Own Source Funding - Municipal	7,749,603	11,203,786	6,273,304	(4,930,482)	-44%
Cash Backed Reserves	3,365,850	380,000	334,549	(45,451)	-12%
Capital Grant, Contribution and Loan	1,704,483	1,236,150	578,574	(657,576)	-53%
Other (Disposals/Trade In)	773,000	773,000	927,433	154,433	20%
Total	13.592.936	13.592.936	8.113.860	(5.479.076)	-40%



47

CITY OF VINCENT NOTE 5 - CAPITAL WORKS SCHEDULE 2020/21 AS AT 30 JUNE 2021

Description	Revised Budget 2020/21	YTD Budget 2020/21	YTD Actual 2020/21	YTD Variance	Variance	Commitment (PO) Balance	Variance Commentary
LAND & BUILDING ASSETS							
ADMIN CENTRE							
Air Conditioning & HVAC Renewal - Admin Building HVAC	250,000	250,000	67,735	(182,265)	-73%	100,883	Works in progress, remaining funds to be carried forward to FY 21-22.
BEATTY PARK LEISURE CENTRE							
Beatty Park Leisure Centre - Facilities Infrastructure Renewal	3,377,570	3,377,570	2,242,903	(1,134,667)	-34%	1,214,381	Works in progress, \$1.5m carried forward to FY 21-22.
Beatty Park - Replacement of gym carpet	9,851	9,851	9,345	(506)	-5%	-	Works completed.
Beatty Park Leisure Centre – Concourse Tiling	200,000	200,000	100,263	(99,738)	-50% -	63,925	In planning stage, \$165k to be carried forward to FY 21-22.
Beatty Park Leisure Centre – Repair and maintain Heritage Grandstand	450,000	450,000	0	(450,000)	-100%	-	\$450k to be carried forward to FY 21-22.
LIBRARY							
Upgrade Library counter to enhance customer service delivery	50,000	50,000	1,500	(48,500)	-97%	0	Budget to be carried forward to FY 21-22.
LOFTUS CENTRE							
Loftus Community Centre – ceiling fabric, lighting and bathroom renewal	170,000	170,000	182,177	12,177	7%	396	Works completed.
Loftus Centre - Stormwater Retention tank	120,000	120,000	118,531	(1,469)	-1%	-	Works completed.
Loftus Recreation Centre - Change room upgrade	141,700	141,700	141,689	(11)	0%	0	Works completed.
DEPARTMENT OF SPORTS AND RECREATION							
DLGSC renewal/upgrade-Lease obligation	196,000	196,000	92,706	(103,294)	-53%	79,261	Budget to be carried forward to FY 21-22.
MISCELLANEOUS							
Solar Photovoltaic Panel System Installation - Mt Hawthorn Community Centre	8,900	8,900	336	(8,564)	-96%	0	Budget to be carried forward to FY 21-22.
Solar Photovoltaic Panel System Installation - North Perth Town Hall	0	0	0	0	0%	0	Deferred to future budget year.
Solar Photovoltaic Panel System Installation - Vincent Community Centre	20,150	20,150	0	(20,150)	-100%	0	Budget to be carried forward to FY 21-22.
Solar Photovoltaic Panel System Installation - Britannia Reserve Pavilion	8,900	8,900	0	(8,900)	-100%	0	Budget to be carried forward to FY 21-22.
Solar Photovoltaic Panel System Installation - Perth Soccer Club	0	0	1,100	1,100	100%	0	Deleted from scope until current arrears recouped.
LED floodlight upgrade - Leederville Tennis Club	21,548	21,548	21,548	0	0%	0	Works completed.
Royal Park Hall - Kitchen and amenities renewal	190,000	190,000	196,790	6,790	4%	0	Works completed.
Roofing Renewal-Loton Park Tennis Club Room	180,000	180,000	1,600	(178,401)	-99%	176,690	Budget to be carried forward to FY 21-22.
Air Conditioning & HVAC Renewal - Belgravia Leisure Centre	50,000	50,000	5,777	(44,223)	-88%	0	Works in progress, remaining funds to be carried forward to FY 21-22.
Leederville Oval Stadium - Electrical renewal - 3 boards	300,000	300,000	2,080	(297,920)	-99%	0	Budget to be carried forward to FY 21-22.
Public Toilet - Hyde park east - renewal	31,985	31,985	31,985	0	0%	0	Works completed.
FOR LAND & BUILDING ASSETS	5,776,604	5,776,604	3,218,065	(2,558,539)	-44%	1,507,686	-

CITY OF VINCENT NOTE 5 - CAPITAL WORKS SCHEDULE 2020/21 AS AT 30 JUNE 2021

escription	Revised Budget 2020/21	YTD Budget 2020/21	YTD Actual 2020/21	YTD Variance	Variance	Commitment (PO) Balance	Variance Commentary
FRASTRUCTURE ASSETS							
OCAL ROADS PROGRAM							
ewcastle, Loftus - Charles St Rd Rehabilitation	10,000	10,000	10,659	659	7%	() Works completed.
on St - Gill St to Hobart St	61,029	61,029	58,484	(2,545)	-4%	() Works completed.
pronation St - Chamberlain St to Scarborough Beach Rd	111,500	111,500	119,617	8,117	7%	() Works completed.
dinboro St-Hobart St to Scarborough Beach Rd	51,730	51,730	55,588	3,858	7%	(Works completed.
linboro St-Hobart St to Edinboro St Reserve	108,000	108,000	111,659	3,659	3%	(Works completed.
eabrook St-Anzac Rd to Brentham St	27,238	27,238	26,318	(920)	-3%	(Works completed.
ke St-Glendower St to Bulwer St	69,500	69,500	41,378	(28,122)	-40%	1,920	Works completed with savings.
ke St-Stuart St to Brisbane St	94,500	94,500	112,299	17,799	19%	364	Works completed.
ntle St-Lord St to West Parade	74,500	74,500	55,900	(18,600)	-25% -	489	Works completed with savings.
apman St-Lord St to West Parade	89,000	89,000	73,432	(15,568)	-17%	79	1 Works completed with savings.
orley St-Brewer St to Edward St	52,000	52,000	31,328	(20,672)	-40% -	340	Works completed with savings.
ackford St-Egina St to Cul-dee-sac	43,212	43,212	42,027	(1,185)	-3%	(Works completed.
e Boulevard-Scarborough Beach Rd to Berryman St	62,000	62,000	72,389	10,389	17%	(Over spend due to increased scope, to offset with savings from other project
goorlie St-Berryman St too Scarborough Beach Rd	69,259	69,259	69,259	0	0%	() Works completed.
esmere St-Matlock St to Flinders St	77,000	77,000	83,052	6,052	8%	1,920	O Over spend due to increased scope, to offset with savings from other project
eway Rear of Leederville Hotel-Oxford Street to rear of 226 Carr Place	155,808	155,808	155,808	0	0%	() Works completed.
rfolk St-Burt St to Forrest St	88,000	88,000	72,666	(15,334)	-17%	2,281	1 Works completed.
dina St-Pennant St to Bourke St	5,000	5,000	1,721	(3,279)	-66%	() Works completed.
wlett St-Pennant St to Hardy St	2,500	2,500	645	(1,855)	-74%	(Works completed.
amberlain St-Coronation St to Pennant St	1,250	1,250	1,522	272	22%	() Works completed.
on St-Hobart St to Haynes St	2,500	2,500	825	(1,675)	-67%	(Works completed.
nmerson St-Morriston St to Loftus St	1,800	1,800	840	(960)	-53%	(Works completed.
aver St-Newcastle St to Old Aberdeen Place	88,950	88,950	92,908	3,958	4%	18,881	Over spend due to increased scope, to offset with savings from other project
smere St - Flinders St to Shakespeare St	148,839	148,839	73,149	(75,690)	-51%		Works completed with savings.
rryman St - The Boulevarde to Kalgoorlie St	56,181	56,181	23,955	(32,226)	-57%		Works completed with savings.
e Boulevarde - Berryman St to Larne	53,090	53,090	34,989	(18,101)	-34%		Works completed with savings.
uce Street - Leicester Street to Oxford St	137,600	137,600	88,498	(49,102)	-36%		Works completed with savings.
cester Street - Richmond to Bourke St	105,280	105,280	54,048	(51,232)	-49%	3,282	2 Works completed with savings.
AD TO RECOVERY							
sse Avenue-Purslowe St to Anzac Rd	212,190	212,190	206,492	(5,698)	-3% -	320) Works completed.
e Avenue-Vincent Street to Car Park	47,700	47,700	47,689	(11)	0%	() Works completed.
cent St - Mitchell FW overpass to Leederville P	2,762	2,762	1,847	(915)	-33%	() Works completed.
AFFIC MANAGEMENT proved pedestrian crossings at signalised intersections alcott St. & Wiliam St., Bulwer St. Fitzgerald St.)	24,100	24,100	24,100	0	0%	() Works completed.
na/Claverton Local Area Traffic Management	50,000	50,000	1,105	(48,895)	-98%	(Budget to be carried forward to FY 21-22.
rold and Lord St Intersection	26,000	26,000	3,150	(22,850)	-88%	(Budget to be carried forward to FY 21-22.
ord drift Eord of Intersection		0	58,009	58,009	100%		7 Commence June 2021, MRWA to reimburse once project is complete in FY 2

CITY OF VINCENT NOTE 5 - CAPITAL WORKS SCHEDULE 2020/21 AS AT 30 JUNE 2021

escription	Revised Budget 2020/21	YTD Budget 2020/21	YTD Actual 2020/21	YTD Variance	Variance	Commitment (PO) Variance Commentary Balance
LACK SPOT PROGRAM						
ncent - Fitzgerald St to Chelmsford Rd	72,800	72,800	61,835	(10,965)	-15%	Works completed with savings.
tersection of Brady and Milton St, Mt Hawthorn	45,000	45,000	53,964	8,964	20%	4,169 Increased scope and service relocation.
tersection of Bulwer and Stirling St, Perth	100,000	100,000	4,040	(95,960)	-96%	0 \$95k budget to be carried forward to FY 21-22.
tersection of Green, Tyler & Merredin St, Mt Hawthorn/Joondanna	30,000	30,000	3,620	(26,380)	-88%	0 \$30k budget to be carried forward to FY 21-22.
tersection of Beaufort and Harold Streets, Highgate	2,820	2,820	2,820	0	0%	0 Works cancelled, to be deferred for two years.
tersection of Loftus and Vincent Streets, West Perth/Leederville	250,000	250,000	4,730	(245,270)	-98%	0 \$245k budget to be carried forward to FY 21-22.
tersection of Fitzgerald Street & Raglan Road, North Perth	6,620	6,620	6,620	0	0%	0 Works completed.
nor Traffic Management Improvement Program	80,000	80,000	56,037	(23,963)	-30%	7,298 Works completed with savings.
REETSCAPE IMPROVEMENTS						
nor streetscape improvements	30,000	30,000	29,810	(190)	-1%	590 Works in progress.
reetscape Improvements-Cleaver St	50,000	50,000	66,711	16,711	33%	334 Over spend due to increased scope, to offset with savings from other project
reetscape Improvements-Angove St and Fitzgerald St orth Perth Public Open Space	10,000 3,000	10,000 3,000	0 0	(10,000) (3,000)	-100% -100%	8,420 Budget to be carried forward to FY 21-22.Budget to be carried forward to FY 21-22.
DADWORKS - REHABILITATION (MRRG PROGRAM)						
ulwer St - Beaufort St to Williams St	43,424	43,424	30,747	(12,677)	-29%	0 Works completed.
ftus St - Bourke St to Scarborough Beach Rd	15,000	15,000	-	(15,000)	-100%	0 Works completed.
wcastle St-Beaufort St to Lord St - Eastbound	143,800	143,800	136,935	(6,865)	-5%	2,258 Works completed.
nith St-Bulwer to Lincoln St	107,500	107,500	67,821	(39,679)	-37%	0 Works completed with savings.
sbane St-Bulwer St to Stirling St	120,900	120,900	93,721	(27,179)	-22%	Works completed with savings.
GHTS OF WAY						
nual review based upon the most recent condition assessment survey	80,000	80,000	54,061	(25,939)	-32%	Works completed with savings.
AB FOOTPATH PROGRAMME						
lding St-Newcastle St to Old Aberdeen St	38,180	38,180	47,315	9,135	24%	0 Scope of works increased due to additional drainage requirement.
sbane Trc (North)-Lake St to Brisbane Plc	27,920	27,920	26,133	(1,787)	-6%	0 Works completed.
sbane Trc (South)-Lake St to Brisbane Plc	26,761	26,761	26,035	(726)	-3%	0 Works completed.
ke St-Brisbane Trc to Robinson Avenue	5,603	5,603	2,811	(2,792)	-50%	0 Works completed.
e St-Newcastle St to Forbes Rd	2,310	2,310	2,262	(48)	-2%	0 Works completed.
eder St-Jugan St to Cul-de-sac	3,353	3,353	3,868	515	15%	0 Works completed.
versham St-Claisebrook Rd to Cul-de-sac	12,669	12,669	9,426	(3,243)	-26%	0 Works completed.
ry St (North)-William St to Mereny Lane	13,000	13,000	21,486	8,486	65%	0 Works completed. With additional works required.
ry St (South)-William St to Mereny Lane	13,000	13,000	13,014	14	0%	0 Works completed.
oome St-Smith St to Brigatti Gardens	5,500	5,500	5,091	(409)	-7%	0 Works completed.
ndon St-Intersection of Scarborough Beach Road	60,104	60,104	0	(60,104)	-100%	0 Funds to be used for Roads as this project will not commence until FY22-23

CITY OF VINCENT NOTE 5 - CAPITAL WORKS SCHEDULE 2020/21 AS AT 30 JUNE 2021

escription	Revised Budget 2020/21	YTD Budget 2020/21	YTD Actual 2020/21	YTD Variance	Variance	Commitment (PO) Variance Commentary Balance
ICYCLE NETWORK	200.000	200 000	202 074	(00,000)	400/	47.670. Demoising funds to be corried forward
orence/Strathcona/Golding Safe Active Street esign for Norfolk St N/S Route	300,000 50,000	300,000 50,000	263,074 41,365	(36,926)	-12% -17%	17,672 Remaining funds to be carried forward.
esign for Glendalough to Brady	15,000	15,000	11,462	(8,635) (3,539)	-24%	0 \$8k budget to be carried forward to FY 21-22.0 Project withdrawn, Dept of Transport contribution refunded.
RAINAGE						
itannia Reserve Main Drain Renewal stage 1&2	80,000	80,000	12,120	(67,880)	-85%	0 \$63k budget to be carried forward to FY 21-22.
inor drainage improvement program	50,000	50,000	4,080	(45,920)	-92%	 Drainage works at Cleaver street needs to be journalled.
ully Soak-well program	60,000	60,000	42,149	(17,851)	-30%	520 Works completed with savings.
AR PARK DEVELOPMENT						
ar Parking Upgrade-Melrose St angled parking	75,000	75,000	74,317	(683)	-1%	- Works completed.
ar Parking Upgrade-Strathcona St angled parking	20,000	20,000	0	(20,000)	-100%	0 Budget to be carried forward to FY 21-22.
ar Parking Upgrade-Albert St angled parking Stage 3	55,000	55,000	20,458	(34,542)	-63%	0 Works completed with savings.
epot - Car park lighting Renewal	60,000	60,000	49,211	(10,789)	-18%	16,124 Works continue in July, to be carried forward.
ARKS AND RESERVES						
nks Reserve Master Plan Implementation - Stage 1	239,109	239,109	207,327	(31,782)	-13%	Remaining funds to be carried forward.
eening Plan-Pansy Street carpark	25,000	25,000	8,959	(16,041)	-64%	0 Works completed with savings.
eening Plan-Pansy Street	5,000	5,000	3,130	(1,870)	-37%	Works completed with savings.
eening Plan-West End Arts Precinct	30,000	30,000	25,596	(4,404)	-15%	240 Works completed.
eening Plan-Norham Street	15,000	15,000	2,100	(12,901)	-86%	500 Works completed with savings.
reening Plan-Highlands Road	10,000	10,000	3,146	(6,855)	-69%	840 Works completed with savings.
eening Plan-Hawthorn Street	10,000	10,000	4,153	(5,847)	-58%	0 Works completed with savings.
eening Plan-Little Walcott Street	5,000	5,000	10,399	5,399	108%	0 Works completed.
nton Street Park Upgrade	18,145	18,145	14,235	(3,910)	-22%	3,910 Works completed.
rrest Park Floodlight Renewal	130,000	130,000	119,851	(10,149)	-8%	0 Remaining funds to be carried forward.
dwood Square Floodlight Renewal	20,000	20,000	20,908	908	5%	0 Works completed.
nor infrastructure improvements	20,000	20,000	21,752	1,752	9%	0 Works completed.
is Stadium & Britannia Res End of Le	120,000	120,000	161,528	41,528	35%	113,843 Works completed.
aithwaite Park - Rope Bridge	14,250	14,250	14,250	0	0%	0 Works completed.
reening Plan - Coogee St Car Park	30,000	30,000	30,781	781	3%	990 Works completed.
eening Plan - Russell Avenue	15,000	15,000	4,022	(10,978)	-73%	660 Works completed with savings.
eening Plan - Howlett Street	15,000	15,000	9,638	(5,362)	-36%	0 Works completed.
eening Plan - Little Russell Street	10,000	10,000	2,587	(7,413)	-74%	Works completed with savings.
ETICULATION	45.000	45.000	40.004	(4.040)	400/	O. Works completed
itannia Reserve - renew groundwater bore (south) No,40	45,000 15,000	45,000 15,000	40,381 14,400	(4,619) (600)	-10% -4%	Works completed. Works completed.
illa Park - replace irrigation cubicle						

CITY OF VINCENT NOTE 5 - CAPITAL WORKS SCHEDULE 2020/21 AS AT 30 JUNE 2021

Description	Revised Budget	YTD Budget	YTD Actual	YTD Variance	Variance	Commitment (PO)	Variance Commentary
	2020/21	2020/21	2020/21			Balance	
PARKS FURNITURE							
Brentham Street Reserve - Lighting	70,000	70,000	53,010	(16,990)	-24%	53,010	Works completed with savings.
Miscellaneous Park - LED Lighting	50,000	50,000	10,342	(39,658)	-79%	26,035	Remaining funds to be carried forward.
Brittania Reserve – Floodlight Repair	741,444	741,444	18,700	(722,744)	-97%	6,599	Budget to be carried forward to FY 21-22.
STREET FURNITURE							
Bus Shelter Replacement	20,000	20,000	259	(19,742)	-99%	20,400	Remaining funds to be carried forward.
Bus Shelter-William St	15,000	15,000	6,870	(8,130)	-54%	0	Works completed.
FOR INFRASTRUCTURE ASSETS	6,112,230	6,112,230	4,084,150 -	2,028,080 -	27	321,253	_
PLANT & EQUIPMENT ASSETS							
LIGHT FLEET VEHICLE REPLACEMENT PROGRAMME							
Light Fleet - Annual Changeover	235,000	235,000	194,923	(40,077)	-17%	73,200	Fleet replacement programme progressing as planned.
MAJOR PLANT REPLACEMENT PROGRAMME							
Single Axle Tipper Truck	138,550	138,550	138,550	(0)	0%	0	Truck delivered in July 2020.
MISCELLANEOUS	00.450	00.450	0.4.400	(44.000)	200	00.500	Demoising finds to be asserted forward
Water and Energy Efficiency Initiatives	38,452 20,000	38,452 20,000	24,433 0	(14,020) (20,000)	-36% -100%		Remaining funds to be carried forward. Budget to be carried forward.
Parking Machines Asset Replacement Prog	20,000	20,000	U	(20,000)	-100%	Ü	Budget to be carried forward.
TOTAL EXPENDITURE							_
FOR PLANT & EQUIPMENT ASSETS	432,002	432,002	357,906	(74,096)	-17%	101,762	<u>-</u>
FURNITURE & EQUIPMENT ASSETS							
INFORMATION TECHNOLOGY							
Enterprise Applications upgrade	440,000	440,000	189,683	(250,317)	-57%		Implementation & training of Contracts management module completed. Upgrade of Authority in progress.
Building Management System software-Admin	120,000	120,000	0	(120,000)	-100%		Budget to be carried forward.
ICT Strategy Implementation	0	0	0	0	0%	-	Purchase order relates to EA upgrade project above.
MARKETING & COMMUNICATIONS							
COVID-19 Artwork relief project	525,600	525,600	151,464	(374,136)	-71%	0	Budget to be carried forward to FY 21-22.
Beatty Park Leisure Centre							
Beatty Park Leisure Centre - Non Fixed Assets Renewal	71,500	71,500	15,270	(56,230)	-79%	55,647	Budget to be carried forward.
MISCALLENEOUS							
Miscellaneous Assets Renewal	75,000	75,000	58,886	(16,114)	-21%		Works completed.
CCTV Renewal Civic and Loftus Precinct	40,000	40,000	38,436	(1,564)	-4%	0	Works completed.
TOTAL EXPENDITURE							
FOR FURNITURE & EQUIPMENT ASSETS	1,272,100	1,272,100	453,740	(818,360)	-64%	139,261	
TOTAL CAPITAL EXPENDITURE	13,592,936	13,592,936	8,113,860	(5,479,076)	-40%	2,069,962	

CITY OF VINCENT NOTE 6 - CASH BACKED RESERVES AS AT 30 JUNE 2021

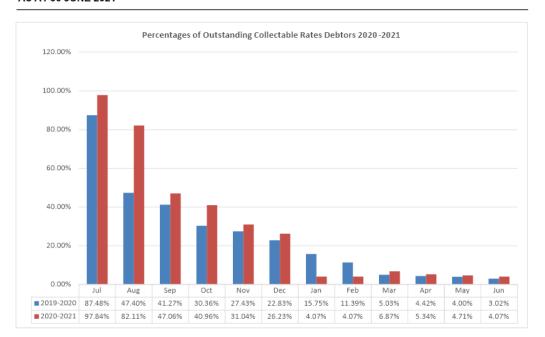


Reserve Particulars	Budget Opening Balance 01/07/2020	Actual Opening Balance 01/07/2020	Budget Transfers to Reserve 30/06/2021	YTD Actual Transfers to Reserve 30/06/2021	Budget Interest Earned 30/06/2021	YTD Actual Interest Earned 30/06/2021	Budget Transfers from Reserve 30/06/2021	YTD Actual Transfers from Reserve 30/06/2021	Budget Closing Balance 30/06/2021	Actual Closing Balance 30/06/2021
	\$	\$	\$	\$	\$	\$	\$	\$	\$	\$
Asset Sustainability Reserve	5,293,197	5,293,197	3,043,000	3,043,000	43,401	45,873	(2,869,583)	(2,869,583)	5,510,015	5,512,487
Beatty Park Leisure Centre Reserve	101,218	101,218	0	0	830	878	0	0	102,048	102,096
Cash in Lieu Parking Reserve	1,926,192	1,926,192	6,000	5,314	15,793	16,692	(527,000)	(479,131)	1,420,985	1,469,067
Hyde Park Lake Reserve	159,269	159,269	0	0	1,306	1,380	0	0	160,575	160,649
Land and Building Acquisition Reserve	297,471	297,471	(0)	0	2,439	2,578	0	0	299,910	300,049
Leederville Oval Reserve	94,069	94,069	(0)	0	771	816	0	0	94,840	94,885
Loftus Community Centre Reserve	36,901	36,901	0	0	303	318	0	0	37,204	37,219
Loftus Recreation Centre Reserve	171,525	171,525	51,664	47,482	1,406	1,489	0	0	224,595	220,496
Office Building Reserve - 246 Vincent Street	401,156	401,156	(0)	0	3,289	3,475	(196,000)	(92,706)	208,445	311,925
Parking Facility Reserve	105,607	105,607	0	0	866	914	0	0	106,473	106,521
Percentage For Public Art Reserve	488,867	488,867	18,000	59,797	4,008	4,377	(510,875)	(151,464)	0	401,577
Plant and Equipment Reserve	22,483	22,483	(0)	0	184	197	0	0	22,667	22,680
State Gymnastics Centre Reserve	110,197	110,197	9,682	8,272	904	954	0	0	120,783	119,423
Strategic Waste Management Reserve	997,471	997,471	0	0	8,179	8,642	0	0	1,005,650	1,006,113
Tamala Park Land Sales Reserve	340,902	340,902	250,000	750,000	2,795	2,968	0	0	593,697	1,093,870
Underground Power Reserve	210,051	210,051	(0)	0	1,722	1,819	0	0	211,773	211,870
Waste Management Plant and Equipment Reserve	219,949	219,949	(0)	0	1,803	1,907	0	0	221,752	221,856
POS reserve - Haynes Street	0	0	157,899	157,899	1,295	1,366	0	0	159,194	159,265
	10,976,525	10,976,525	3,536,244	4,071,764	91,295	96,643	(4,103,458)	(3,592,884)	10,500,606	11,552,048

Item 11.4- Attachment 1 Page 208

CITY OF VINCENT NOTE 7 - RATING INFORMATION AS AT 30 JUNE 2021





CITY OF VINCENT NOTE 7 - RATING INFORMATION FOR THE MONTH ENDED 30 JUNE 2021



	Rateable Value	Rate in Dollar	Budget	Actual	Rates Levied to Budget
	\$	Cents	\$	\$	%
Rate Revenue					
General Rate					
10726 Residential	240,742,009	0.0779	18,744,512	18,744,512	100.0%
168 Vacant Residential	4,110,000	0.0725	297,975	297,975	100.0%
1610 Other	122,800,566	0.0672	8,249,742	8,249,742	100.0%
46 Vacant Commercial	2,355,370	0.1282	301,888	301,888	100.0%
Minimum Rate					
6184 Residential @ \$1,211.9	78,526,492		7,494,390	7,494,390	100.0%
157 Vacant Residential @ \$1,211.9	1,926,000		190,268	190,268	100.0%
150 Other @ \$1,197.7	1,873,844		179,655	179,655	100.0%
Interim Rates	0		300,000	488,997	163.0%
Rates Waiver	0		(145,000)	(127,860)	88.2%
Total Amount Made up from Rates	452,334,281		35,613,430	35,819,567	
Non Payment Penalties					
Instalment Interest @ 5.5%			160,000	161,078	100.7%
Penalty Interest @ 8%			90,000	146,361	162.6%
Administration Charge - \$8 per instalment			160,000	141,834	88.6%
Legal Costs Recovered			0	226	100.0%
Other Revenue		-	36,023,430	36,269,066	
Exempt Bins - Non Rated Properties			185,420	151,184	81.5%
Commercial / Residential Additional Bins			174,534	110,771	63.5%
Swimming Pools Inspection Fees			18,800	14,377	76.5%
		-	36,402,184	36,545,397	
Opening Balance				978,892	
Total Collectable			36,402,184	37,524,289	103.08%
Less					
Cash Received				34,933,900	
Rebates Allowed				1,107,326	
Rates Balance To Be Collected		-	36,402,184	1,482,894	4.07%
Add					
ESL Debtors				127,813	
Pensioner Rebates Not Yet Claimed				19,737	
ESL Rebates Not Yet Claimed				3,101	
Less					
Deferred Rates Debtors			_	(120,739)	<u>-</u>
Current Rates Debtors Balance			_	1,512,805	=

55

Item 11.4- Attachment 1 Page 210

CITY OF VINCENT NOTE 8 - DEBTOR REPORT FOR THE MONTH ENDED 30 JUNE 2021



DESCRIPTION	CURRENT	31-59 DAYS	60-89 DAYS	OVER 90 DAYS	BALANCE
	\$	\$	\$	\$	\$
DEBTOR CONTROL - HEALTH LICENCES	(271)	(14,222)	825	141,826	128,158
DEBTOR CONTROL - RUBBISH CHARGES					0
DEBTOR CONTROL - CASH IN LIEU CAR PARKING	97,200			136,998	234,198
DEBTOR CONTROL - PROPERTY INCOME	70,818	5,729	2,107	5,707	84,361
DEBTOR CONTROL - RECOVERABLE WORKS	1,175			930	2,105
DEBTOR CONTROL - BEATTY PARK LEISURE CENTRE					0
DEBTOR CONTROL - OTHER	201,036			110,527	311,563
DEBTOR CONTROL - % ART CONTRIBUTIONS					0
DEBTOR CONTROL - PLANNING SERVICES FEES	350	(355)	100	1,310	1,405
DEBTOR CONTROL - GST	(100,115)	(169,899)	101,529	168,500	15
DEBTOR CONTROL - INFRINGEMENT	77,048	68,041	39,907	1,366,670	1,551,665
PROVISION FOR DOUBTFUL DEBT (CURRENT)	0	0	0	(181,310)	(181,310)
IMPAIRMENT OF RECEIVABLES	0	0	0	(194,671)	(194,671)
TOTAL DEBTORS OUTSTANDING AS AT 30/06/2021	347,241	(110,706)	144,467	1,556,485	1,937,488

ACCRUED INCOME	157,918
ACCRUED INTEREST	23,674
PREPAYMENTS	80,257
TOTAL TRADE AND OTHER RECEIVABLES	2,199,338

DATE	SUNDRY DEBTORS OVER 90 DAYS	AMOUNT	DEBT DETAILS	Comments
11/03/2019	Tennis Seniors Western Australia	5,728.05	Building Insurance 2018/19 & 2019/20	In the process to debt collection
23/02/2021	Kre8 Constructions	929.50	Damaged to ROW 47 Redfern St	On-going discussion to ascertain if the Club qualifies for COVID-19 relief.
04/11/2016	C Caferelli	28,600.00	Breaches of Planning Development Act	Have been handed over to FER
22/08/2018	C D Hunter	14,655.25	Outstanding court costs awarded to COV	\$100 Monthly Repayment in progress from 27/10/20
21/01/2019	Matthew Slinger	21,800.30	Outstanding court costs awarded to COV	Have been handed over to FER.
09/07/2019	R Cox	1,170.00	Breach of condition of hall hire	Sent to debt collection agency.
13/10/2020	D Bianchi	16,149.00	Court fines and costs re: 193-195 Scarborough	\$200 Monthly Repayment in progress from 30 Dec 20
21/07/2020	Kamran Beykpour	25,813.00	Outstanding court costs awarded to COV	Pleaded not guilty. Court trial adjourned to 27 July 2021
28/11/2019	A Kindu	2,339.25	Damage/vandalism to hired venue	With debt collector
		117,184.35		

Item 11.4- Attachment 1 Page 211

56

CITY OF VINCENT NOTE 9 - BEATTY PARK LEISURE CENTRE FINANCIAL POSITION AS AT 30 JUNE 2021



	Revised Budget	YTD Budget	YTD Actuals	YTD Actuals	Month Actuals	Month Actuals
	2020/21	Jun-21	Jun-21	Jun-20	Jun-21	Jun-20
ADMINISTRATION	\$	\$	\$	\$	\$	\$
ADMINISTRATION Revenue	0	0	0	(766)	0	1.520
Expenditure	0	0	(37,330)	(35,731)	_	1,529 (32,885)
Surplus/(Deficit)	0	0	(37,330)	(36,496)	(37,330) (37,330)	(31,357)
3di pids/(Delicit)	U	Ü	(37,330)	(30,430)	(37,330)	(31,337)
SWIMMING POOLS AREA						
Revenue	1,564,359	1,564,359	1,520,650	1,793,280	72,693	60,233
Expenditure	(3,707,995)	(3,707,995)	(3,605,251)	(4,092,558)	(326,383)	(448,902)
Surplus/(Deficit)	(2,143,636)	(2,143,636)	(2,084,601)	(2,299,278)	(253,689)	(388,670)
COLOR SCHOOL						
SWIM SCHOOL	4 070 500	4.070.500	4 070 044	4 200 005	F 222	2.004
Revenue	1,078,500	1,078,500	1,078,814	1,200,695	5,232	3,904
Expenditure	(934,118)	(934,118)	(897,882)	(1,019,137)	(55,245)	(67,831)
Surplus/(Deficit)	144,382	144,382	180,931	181,558	(50,013)	(63,927)
<u>CAFÉ</u>						
Revenue	0	0	0	535,797	0	869
Expenditure	(34,280)	(34,280)	(35,019)	(673,057)	(1)	(24,790)
Surplus/(Deficit)	(34,280)	(34,280)	(35,019)	(137,260)	(1)	(23,921)
RETAIL SHOP						.=
Revenue	590,947	590,947	530,284	431,526	14,828	17,588
Expenditure	(358,331)	(358,331)	(404,613)	(368,854)	(28,431)	(34,065)
Surplus/(Deficit)	232,616	232,616	125,671	62,673	(13,603)	(16,477)
HEALTH & FITNESS						
Revenue	1,449,550	1,449,550	1,750,343	1,017,412	436,955	(260,238)
Expenditure	(1,422,527)	(1,422,527)	(1,223,630)	(1,237,806)	(125,034)	(122,759)
Surplus/(Deficit)	27,023	27,023	526,713	(220,394)	311,921	(382,997)
GROUP FITNESS						
Revenue	515,115	515,115	530,627	502,948	53,818	12,640
Expenditure	(534,277)	(534,277)	(536,559)	(545,375)	(60,840)	(44,702)
Surplus/(Deficit)	(19,162)	(19,162)	(5,933)	(42,427)	(7,022)	(32,062)
AQUAROBICS						
Revenue	201,562	201,562	207,040	192,396	23,247	3,735
Expenditure	(137,544)	(137,544)	(132,316)	(147,748)	(13,050)	(12,451)
Surplus/(Deficit)	64,018	64,018	74,724	44,648	10,197	(8,716)
ODECUE						
CRECHE		F0.747	F0 000	E0.000		0.00
Revenue	53,717	53,717	53,690	52,966	4,887	656
Expenditure	(241,650)	(241,650)	(242,577)	(287,989)	(20,627)	(17,706)
Surplus/(Deficit)	(187,933)	(187,933)	(188,887)	(235,023)	(15,740)	(17,051)
Net Surplus/(Deficit)	(1,916,972)	(1,916,972)	(1,443,730)	(2,682,000)	(55,280)	(965,178)
Less: Depreciation	(1,286,776)	(1,286,776)	(1,178,056)	(1,371,937)	0	(114,208)
Cash Surplus/(Deficit)	(630,196)	(630,196)	(265,674)	(1,310,063)	(55,280)	(850,969)
. ,					,	

57

Item 11.4- Attachment 1 Page 212



Item 11.5- Attachment 1 Page 213



CONTENTS PAGE

Item 11.5- Attachment 1 Page 215



CEO'S MESSAGE

CONTENT TO COME

4 | CITY OF VINCENT

Item 11.5- Attachment 1 Page 216

THE INTEGRATED PLANNING AND REPORTING FRAMEWORK

Local Governments are required to plan for the future in accordance with section 5.56 (1) of the Local Government Act 1995 (Act). The Integrated Planning and Reporting Framework (IPRF) provides an integrated approach to planning and ensures community priorities and aspirations are translated into operational objectives by the City. The IPRF incorporates the City's current Strategic Community Plan and Corporate Business Plan and creates a clear vision for the future, including financial implications, of the City.

What is a CBP?

A Corporate Business Plan (**CBP**) is an internal business planning document that translates the Council's priorities, as set out in the City's Strategic Community Plan 2018-2028 (**SCP**), into outcomes within the resources available to the City.

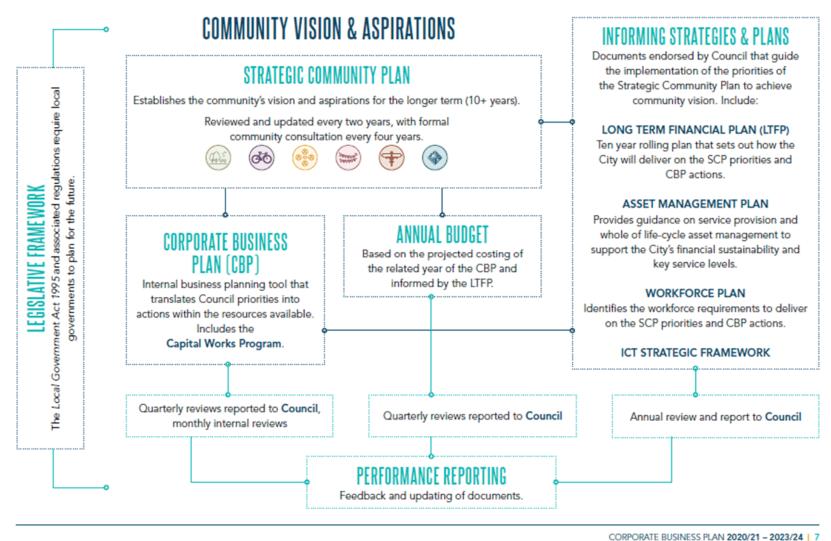
The CBP is a rolling four-year plan that informs the annual budget and is reviewed and updated annually in order to ensure it aligns with the City's Long-Term Financial Plan (LTFP).

The below is a high-level financial snapshot aligned with the City's LTFP.

	COST					
	2021/2022	2022/2023	2023/2024	2024/2025		
Operating Revenue	59,516,449	60,706,778	61,920,914	63,159,332		
Non-operating Grant	6,708,411	6,842,579	6,979,431	7,119,019		
REVENUE TOTAL	66,224,860	67,549,357	68,900,344	70,278,351		
Employee Costs	26,882,830	27,420,487	27,968,896	28,528,274		
Core service delivery	36,180,700	36,904,314	37,642,400	38,395,248		
Operating projects	9,859,397	10,056,585	10,257,717	10,462,871		
OPERATING EXPENSES TOTAL	72,922,927	74,381,386	75,869,013	77,386,394		
Capital Projects	22,158,706	22,601,880	23,053,918	23,514,996		

^{*}Operating Projects include \$7.5m payment strategic review of MRC

^{6 |} CITY OF VINCENT



CORPORATE BUSINESS FEAR 2020/21 - 2023/24

HOW WE IMPLEMENT THE IPRF



8 | CITY OF VINCENT

OUR STRATEGIC COMMUNITY PLAN

In October 2018, the City adopted its SCP. The SCP established six priority areas to guide the delivery of the City's projects, programs and services over a 10-year period. The six priority areas were a result of a robust community consultation and represent the community's vision and aspirations.



ENHANCED Environment

The natural environment contributes greatly to our inner-city community.

We want to protect and enhance it, making best use of our natural resources for the benefit of current and future generations.



ACCESSIBLE CITY

We want to be a leader in making it safe, easy, environmentally friendly and enjoyable to get around Vincent.



CONNECTED COMMUNITY

We are diverse, welcoming and engaged community. We want to celebrate what makes us unique and connect with those around us to enhance our quality of life.



THRIVING Places

Our vibrant places and spaces are integral to our identity, economy and appeal.

We want to create, enhance and promote great places and spaces for everyone to enjoy.



SENSITIVE Design

Design that 'fits in' to our neighbourhoods is important to us.

We want to see unique, high quality developments that respect our character and identity and respond to specific local circumstances.



INNOVATIVE & ACCOUNTABLE

The City of Vincent has a significant role to play in supporting our community to realise its vision. To achieve this, we will be an innovative, honest, engaged and responsible organisation that manages resources well, communicates effectively and takes our stewardship role seriously.

CORPORATE BUSINESS PLAN 2020/21 - 2023/24 | 9

STATEMENT OF STRATEGIC INTENT

Clever:

We always choose the simplest, quickest and most cost effective way to deliver our services.

Creative:

We find new and different approaches to get better outcomes for the City and our community.

Courageous:

We understand and manage the risks in being clever and creative but we still take action.

OUR VISION

To be a clever, creative and courageous local government.

OUR SERVICES

Office of the CEO Strategy & Development Infrastructure & Environment Community & Business Services

OUR VALUES

Engaging

Listening, understanding and communicating is the key to our success

Accountable

We work openly and transparently to earn our community's trust

Making a Difference

Our work improves our community and the lives of our residents

OUR COMMITMENT

With Team Vincent you will be HEARD.

Hear: We will listen to what you say.

Engage: We will take the time to understand your

perspective.

Appreciate: We will value your perspective.

Respond: We will respond to your views which will

inform our decision making.

Do: We will act and deliver on our values

and commitments.

10 | CITY OF VINCENT

Strategic Focus Areas for 2021/22

- Implement waste service changes including three-bin Food Organics Garden Organics (FOGO) domestic service to 16,500 households, endingcommercial waste service and trialling on-demand Verge Valet bulk waste collection.
- Continue to deliver projects within the Reconciliation Action Plan to support one another in achieving greater equality and opportunities for all members of our society.
- Beatty Park 2062 develop a long-term approach to preserve and protect the history and heritage of the 1962 grandstand and other major elements of the site. Works in 2021/22 include the indoor pool upgrades and elements of the Heritage Grandstand.
- Back to Basics budget based on improving our long term, financially sustainable strategic approach to City Assets, increasing renewal of our Parks, Reserves, Buildings and Roads.
- Implementing new Community Engagement Framework.
- Planning for public open spaces in Robertson Park, Woodville Reserve, Banks Reserve, Haynes Street Reserve and Britannia Reserve.
- Planning and implementation of Precinct Parking Management, Electric Vehicle Parking Bays and Wayfinding plan as elements of our Accessible City Strategy.
- Enhancing our customer service and support.
- Creating an improved customer experience through improved processes, systems and employee training.
- Developing our project management capability to deliver a large increase in our capital works program.
- Remaining open, transparent and accountable in our operations and decision making.
- Major investment in core community infrastructure.
- Our Accessible City Strategy implementation is underway with the key projects this year being the Wayfinding plan implementation, continuation of 40kmp trial and the Main Roads WA urban road initiative improvement trial of mini roundabouts.

THE CITY OF VINCENT PROFILE

The City of Vincent is an inner-city municipality incorporating some of Perth's most vibrant, inviting town centres and suburbs. The City is located about 3 kilometres north of the Perth CBD.



Growth:

the City's population forecast for 2020 is 39,621 and it is estimated to increase to 44,443 by 2026.

Age

the largest age group in the City is the 25 to 29 year group (4,380 persons, equivalent to 13% of the City's total residents). The 30 to 34 year and 35 to 39 year demographic groups account for 12.6% and 9% of the City's total residents respectively.

Dwellings:

48% of residents live in a separate house, 29% in medium density and 21% in high-density dwellings. 38% of residents are renting.

Place of origin:

in 2016, 34.5% of residents were born overseas (the majority of these residents were originally from the United Kingdom, Italy or New Zealand) and 21.7% of the population spoke a language other than English at home.

Employment:

in the 2020 December quarter, the unemployment rate in the City was 4.9%. This is significantly lower than greater Perth unemployment rate of 7.0% and Western Australia 6.7%.

Education:

compared to greater Perth, there is a significantly higher proportion of people in the City with a formal qualification (Bachelor or higher degree) and a lower proportion of people with no formal qualifications.

Socio-Economic Indexes for Areas (SEIFA):

the City has a SEIFA index score of 1069.0 compared to a score of 1026.0 for greater Perth, 1015 for Western Australia and 1001.9 for Australia. A higher score on the index means a lower level of disadvantage.

12 | CITY OF VINCENT

	KEY FACTS				
Area	Land area 1,140 ha (11.49 Km2)				
Population	Estimated population 37,280 as at the 30th	June 2020. (Source: ABS ERP 2020)			
Median age	34 years (Source: ABS 2016 Census Report)				
Rateable properties	19,021				
Number of Council employees	247.71 full time equivalent employees 2021/	22			
Number of Wards	Two				
Number of Elected Members	Mayor and eight Councillors	Mayor and eight Councillors			
Distance from Perth City	The Administration and Civic Centre is 3 kilo	The Administration and Civic Centre is 3 kilometers from Perth GPO			
Area of parks and gardens	106.4 hectares				
Length of roads and footpaths	144 kilometers (road) and 260 kilometers (fo	otpath)			
Suburbs	Suburbs:	Suburbs – parts of:			
	Highgate Leederville Mount Hawthorn North Perth	Leederville Mount Hawthorn East Perth Mount Lawley			
Boundaries	Swan River, Town of Cambridge and Cities o	Bayswater, Perth and Stirling			

COMMUNITY FACILITY	LOC	ATION / PLACE
Child Health Centres	Harold Street, Highgate City of Vincent Community Centre, Loftus Street	Mt Hawthorn Community Centre, Scarborough Beach Road View Street, North Perth
Community Centres	City of Vincent Community Centre	Mount Hawthorn Community Centre
Libraries	City of Vincent Library and Local History Centre	
Recreation Facilities	Beatty Park Leisure Centre North Perth Bowling Club Forrest Park Croquet Club Dorrien Gardens E and D Litis Stadium 10 Halls and Pavilions	Hyde Park Leederville Oval Loftus Recreation Centre 48 Parks and Reserves Perth Oval (HBF Park) 4 Tennis Clubs
Schools and TAFE	Aranmore Catholic Primary School Aranmore Catholic College Highgate Primary School Highgate Primary School Kindergarten Kyilla Primary School Margaret Kindergarten	Mount Hawthorn Primary School North Metropolitan TAFE – Leederville North Metropolitan TAFE – Mount Lawley North Perth Primary School Sacred Heart Primary School

CORPORATE BUSINESS PLAN 2020/21 - 2023/24 | 13

Vincent Rebound Plan

[Breakout Box]

In 2021/22, the City of Vincent continues to implement its Rebound Plan.

Since August 2020, Vincent has worked in a collaborative partnership with local businesses and Town Teams to provide ongoing support to community and businesses recovering from COVID-19, known as 'Roundtables'.

Through an action-focused, 'living document', the Vincent Rebound Plan identifies, collates and tracks existing and new economic development and social reconnection initiatives.

The Roundtables provide a valuable forum to share learning and foster dialogue, to ensure the Vincent Rebound Plan adapts and responds to the pandemic in real-time.

Vincent Rebound activities and updates can be found on our website.

Our Places

- Support events and activations
- Enhance the presentation of town centres and main streets
- Make it easy to get around Vincent and to visit town centres and main streets
- · Encourage and promote active transport to visit and shop local
- Improve development outcomes and incorporation of cultural infrastructure and activation

Our Businesses

- Support business to innovatively use public space
- · Support businesses to start up, pivot and co-locate
- Partner with Government agencies, third party providers and inner city local governments
- Improve engagement and communication with local and small business
- Support local and buy local campaigns
- Improve the customer experience for businesses

Our Community

- Build awareness of local community groups, volunteers and sporting clubs
- Support and promote healthy, active spaces, liveable neighbourhoods and social reconnection
- Support community groups and sporting clubs to grow and respond to community needs
- Encourage access to services that enhance wellbeing, sense of safety and belonging
- · Celebrate an inclusive and socially connected community
- · Build community capacity

Our Organisation

- · Improve community engagement
- Seek grant funding for shovel-ready projects
- Provide economic stimulus and sustainable management of assets
- Support ratepayers through financial hardship provisions

SCP Implementation through CBP

The SCP sets the community's priorities for the City. A set of outcomes was then determined for each priority with a number of actions required to achieve eachoutcome. This table demonstrates how the City is delivering its programs, projects and services in alignment with the SCP outcomes over the next four years.

	PRIORITY AREA	SCP OUTCOMES	CBP ACTIONS ALIGNED TO SCP OUTCOMES
ENHANCED	The natural environment contributes greatly to our inner-city community. We want to protect and enhance it, makingbest use of our natural resources for the benefit.	Our urban forest/canopy is maintained and increased. We have improved resource efficiency and waste management.	Installation of solar photovoltaic systems at various City assets Prepare and implement Master Plans and development plans for various City reserves/parks Implement Greening Plan Program Implement Streetscape Improvement Program Deliver FOGO bin system Implement Sustainable Environment Strategy Implement park assets upgrade and renewal program
ACCESSIBLE CITY	We want to be a leaderin making it safe, easy, environmentally friendly and enjoyable to get around Vincent.	 Our pedestrian and cyclist networks are well designed, connected, accessible and encourage increased use. We have better integrated all modes oftransport and increased services throughthe City. We have embraced emerging transport technologies. 	Implementation of Accessible City Strategy Your Move Program, events and education regarding active transport Improve bike boulevards and pedestrian ways Monitor and report on 40km/h Speed Zone Trial Develop a Wayfinding Plan for town centres
CONNECTED	We are diverse, welcomingand engaged community. We want to celebrate what makes us unique and connect with those around us to enhance ourquality of life.	 An arts culture flourishes and is celebrated in the City of Vincent. We have enhanced opportunities for our community to build relationships and connections with each other and the City. Our many cultures are celebrated. We recognise, engage and partner with theWhadjuk Noongar people and culture. Our community facilities and spaces are wellknown and well used. We are an inclusive, accessible and equitable City for all. 	Implement the Safer Vincent Plan. Plan and implement Community programs and activities including Seniors, Library, Vincent Community Centre, Local History Centre Review and refresh the Disability Access and Inclusion Plan 2017 – 2022 Prepare and implement the Art Development Plan Prepare and implement 'Innovate' Reconciliation Action Plan. Implement Youth Action Plan.
NOOD	Our vibrant places and spaces are integral to our identity, economy and appeal. We want to create, enhance and promote great places and spaces foreveryone to enjoy.	 We are recognised as a City that supportslocal and small business. Our town centres and gathering spaces are safe, easy to use and attractive places wherepedestrians have priority. We encourage innovation in business, socialenterprise and imaginative uses of space, both public and private. Our physical assets are efficiently and effectively managed and maintained. 	Prepare and implement town centre Place Plans Prepare and implement Master Plans and development plans for various City reserves/parks/ Facilities / community spaces. Implement Public Open Space Strategy. Implement Vincent Rebound Plan.
SENSITIVE	Design that 'fits in' to our neighbourhoods is important to us. We want to see unique, high qualitydevelopments that respectour character and identity and respond to specific local circumstances.	 Our built form is attractive and diverse, in linewith our growing and changing community. Our built form character and heritage isprotected and enhanced. Our planning framework supports quality design, sustainable urban built form and is responsive to our community and local context. 	 Continue to implement and (where necessary) update City's Built Form Policy Prepare the Leederville Activity Centre Plan Investigate a planning framework for each of City's town centres
INNOVATIVE & ACCOUNTABLE	The City of Vincent has a significant role to play in supporting our community to realise its vision. To achieve this, we will be an innovative, honest, engaged and responsible organisation that manages resources well, communicates effectively and takes our stewardshiprole seriously.	 Our resources and assets are planned andmanaged in an efficient and sustainable manner. Our community is aware of what we are doing and how we are meeting our goals. Our community is satisfied with the servicewe provide We are open and accountable to an engagedcommunity. 	Review and Implement Governance framework and policies Improve risk maturity and reporting of risks via Corporate Risk Register. Continue to develop Beatty Park 2062 and develop and implement Beatty Park Leisure Centre upgrade. Implement Asset Management and Sustainability Strategy Implement City's Public Health Plan Implement City's Property Management Framework Continue annual reviews and updates to the City's LTFP Continued improvement of City systems, processes and project management

Risk Management

The City of Vincent has a Risk Management Framework that identifies, rates and monitors key Corporate Risks. The identification and management of Corporate Risks is overseen by the City's Audit Committee.

In 2021/2022, the following significant risks have been identified:

COVID-19 Pandemic – the adverse impact of the COVID-19 pandemic on City service delivery, revenue generation and employee resourcing, particularly during lockdown periods.

Financial Sustainability and Asset Management – reflects the City's inability to fund a sustainable asset management program given the number, size and age of assets, asset condition, and required asset renewal expenditure. Also reflects the City's inability to generate sufficient own source revenue to fund strategic priorities and masterplans.

Information Technology – the City requires significant investment in Information Technology to address emerging risks such as cyber security, deliver IT services expected by the community, and to improve Enterprise systems to address issues identified by auditors.

Occupational Safety – Considers the inherent safety risk to employees in a wide range of roles, the increased risk to staff in customer facing roles, and immature safety management systems.

Risks are reported and rated in accordance with the City's Risk Management Policy, which requirescorporate risks to be recorded in the City's Corporate Risk Register, which is reported to the City's Executive Management Committee and Audit Committee.

The controls for medium risks require the approval of the Executive Management Committee, while the controls for high and extreme risks require Council approval. The City's risk categories and number of risks as at May 2021 are detailed below:

RISK CATEGORY	NO. MEDIUM RISKS	NO. HIGH RISKS	NO. EXTREME RISKS
Finance, procurement and contracts	4	0	0
Asset, sustainability and environment management	0	1	0
OSH, employment practices	1	0	0
Business service disruption	2	2	0
Governance, misconduct and fraud	3	0	0
Information and systems management	2	0	0
Community services	1	0	0

The City makes decisions in accordance with its risk appetite and tolerance statements:

- The community want us to be a Council and an organisation that is clever, creative and courageous willing to push the operational boundaries and willing to think and act as an enabler.
- We put this into practice in our everyday work and decision making by understanding and managing therisks in being clever and creative but still taking action to meet our strategic goals.
- The City seeks to minimise its exposure to key risks relating to people, financial operation and regulatoryand compliance responsibilities, while still taking action. We will ensure appropriate measures to mitigateour risks are in place.

ORGANISATIONAL STRUCTURE AND OBJECTIVES

CHIEF EXECUTIVE OFFICER

Office of the CEO

- Human Resources attract, develop and retain talent.
 Create an environment where our people feel safe, are able to grow as individuals and professionals and create a culture that leads by example through our values and commitment to the City's priorities.
- Information & Communication Technology a workforce and community that is digitally enabled to be mobile, responsive, smart and safe.
- Sustainability & Innovation Services To facilitate strategic and accountable decision making for innovative and sustainable outcomes. To engage and encourage environmental awareness for a smart and sustainable City.

Strategy & Development Directorate

- Policy & Place creates engaging places that are well considered and capitalise on funding, resourcing and collaboration.
- Development & Design is working together as a team to create sensitively designed places that respect the character of our local areas, and to facilitate business activities that contribute towards vibrancy in our town centres and commercial areas.
- Built Environment and Wellbeing is working together as a team to monitor, investigate and ensure risks relating to building safety, amenity and public health are addressed and to promote an enhanced built environment and community wellbeing.
- Corporate Strategy & Governance is to facilitate strategic, compliant and sustainable decision-making and outcomes.

Infrastructure & Environment Directorate

- Ranger Services ensure a safe and accessible City for all.
- Parks maintain and enhance our public open space to provide a sustainable green environment for the community.
- Engineering build, enhance and maintain community infrastructure.
- Waste deliver the City's Waste Strategy Projects 2018-2023, with the vision of Zero Waste to Landfill by 2028.

Community & Business Services Directorate

- Make Beatty Park a place where anyone in our community can be physically active, connect with others and improve their health and wellbeing.
- Library & Local History build and strengthen community and connections.
- Marketing, Customer Service & Community Development to engage authentically to build and strengthen community and connections.
- Finance & PMO is a high performing financial function, delivering value through sound financial management and collaboration.

CORPORATE BUSINESS PLAN 2020/21 - 2023/24 | 19

Workforce Profile

As the City increases in population, continuously reviewing and optimising the workforce will result in the City maintaining excellence in the delivery of services, programs and projects to the community with consistent full-time equivalent employment (FTE) numbers. The trend analysis shows that employment is returning to usual in 2021/22 following the recovery after COVID shutdown last year.

*Forecast increase in FTE cost is as per LTFP. (#FTE costs exclude project costs)

2021/22 FTE COST	2022/23 FTE COST	2023/24 FTE COST	2024/25 FTE COST
\$26,837,830	\$27,374,587	\$27,922,078	\$28,480,520

SERVICE AREA	2021/22 TOTAL FTE COST \$	FTE NO. (PERMANENT)	COST \$ (PERMANENT)	FTE NO. (CASUAL)	COST \$ (CASUAL)
CEO & Executive Management	1,623,198	10.4	1,623,198		
Sustainability & Innovation	227,448	2.4	227,448		
Human Resources	1,185,185	7.2	1,185,185		
Information & Communication Technology	882,243	9.5	922,243		
Corporate Strategy and Governance	500,367	4.6	500,367		
Policy and Place	1,614,368	15.2	1,614,368		
Built Environment and Wellbeing	1,889,704	18.8	1,889,704		
Development & Design	1,151,569	11	1,151,569		
Ranger Services	3,019,705	29.92	2,968,388	0.5	51,317
Parks	2,831,409	30.6	2,831,409		
Engineering	2,088,650	21	2,088,650		
Waste & Recycling	1,692,862	21	1,692,862		
Library & Local History	862,170	9.87	817,770	0.5	44,400
Beatty Park	3,954,223	24.03	2,108,767	29.53	1,845,456
Marketing, Customer Services & Community Development	1,880,917	18.09	1,666,235	2.71	214,682
Finance & PMO	1,433,812	14.6	1,433,812		_
Grand Total	26,837,830	247.71	24,681,975	33.24	2,155,855

Financial Summary

Key Terms

- Operating Revenue refers to the sum of all money generated.
- · Operating Expense is an expense incurred by the City in the course of its normal business operations.
- Net Operating Expense is the bottom line net financial impact of operating a service area (operating revenue less operating expenses)

While 2020/21 mid-year Budget Review was initially used as the base for modelling the LTFP, adjustments have been made mostly to operating revenue and expenditure to bring operations to 95% capacity. The pandemic resulted in 2020/21 estimates being significantly reduced based on a pessimistic outlook of the pandemic

The below table aligns with the City's LTFP:

	2021/22	2022/23	2023/24	2024/25
Revenues	\$	\$	\$	\$
Rates	36,745,248	37,480,153	38,229,756	38,994,351
Operating grants, subsidies and contributions	810,383	826,591	843,122	859,985
Fees and Charges	18,429,368	18,797,955	19,173,914	19,557,393
Interest earnings	503,000	513,060	523,321	533,788
Other revenue	1,133,174	1,155,837	1,178,954	1,202,533
Total Operating Revenue	57,621,173	58,773,596	59,949,068	61,148,050
Expenses				
Employee costs	(26,882,830)	(27,420,487)	(28,517,306)	(30,228,344)
Materials and contracts	(26,701,661)	(19,735,694)	(20,525,122)	(21,756,629))
Utility charges (electricity, gas, water etc.)	(1,603,890)	(1,603,890)	(1,603,890)	(1,603,890)
Depreciation on non-current assets	(14,068,923)	(14,068,923)	(14,068,923)	(14,068,923)
Interest expenses	(553,948)	(553,9480	(553,948)	(553,948)
Insurance expenses	(604, 121)	(604,121)	(604,121)	(604,121)
Other expenditure	(2,502,332)	(2,502,332)	(2,502,332)	(2,502,332)
Total Operating Expenses	(72,917,705)	(66,489,395)	(67,432,518)	(68,394,505)
Nett Result from Operations	(15,296,532)	(7,715,798)	(7,483,450)	(7,246,455)
Non-operating grants, subsidies and contributions	6,708,411	6,842,579	6,979,431	7,119,019
Profit on disposal of assets	1,890,054	1,927,855	1,966,412	2,005,740
Net result	(6,698,067)	(1,054,636)	(1,462,393)	(1,878,305)
Other comprehensive revenue	0	0	0	0
TOTAL COMPREHENSIVE REVENUE	(6,698,067)	(1,054,636)	(1,462,393)	(1,878,305)

^{*}The future revenue and expenses are influenced by inflation, service levels and other economic factors and is consistent with the LTFP.

Financial Summary by City Service Area The financial summary by service area has been determined from the City's' 2021/22 budget. The revenue and expenses for future years are based on a 2.0% annual

increase.

FINANCIAL PROJECTIONS	2021/2022 OPERATING REVENUE	2021/2022 OPERATING EXPENSES	2021/2022 NET OPERATING EXPENSES
CEO & Executive Management	608,629	0	608,629
Sustainability & Innovation Services	368,112	0	368,112
Human Resources	50,000	(50,000)	Nil **
Information & Communications Technology	300	(300)	Nil **
Corporate Strategy and Governance	978,553	0	978,553
Policy & Place	3,465,496	(5,125)	3,460,371
Built Environment and Well Being	2,556,325	(358,542)	2,197,783
Development & Design	2,567,341	(612,190)	1,955,151
Ranger Services	6,859,350	(8,277,402)	(1,418,052)
Parks	15,538,275	(2,240,184)	13,298,091
Engineering	10,927,977	(216,160)	10,711,817
Waste and Recycling	15,893,335	(186,700)	15,706,635
Library and Local History Services	1,618,212	(11,350)	1,606,862
Beatty Park Leisure Centre	8,018,103	(7,216,747)	801,356
Marketing, Customer Service and Community Development	2,667,898	(78,225)	2,589,673
Financial Services (including rates income)	754,799	(38,368,248)	(37,613,449)
Grand Total	57,621,173	72,872,705	15,251,532

^{**} The expenditure for these service areas has been offset against other service areas.

Strategic Projects

Strategic Priority	SCP Category (Primary)	Title of Works	Lead Directorate	Description of Works	Operating/ Capital	21/22	22/23	23/24	24/25
1	Enhanced Environment	Three Bin Food Organics Garden Organics Collection System	Infrastructure & Environment	Delivery of a three-bin FOGO collection service to approximately 16,500 households.	Сар	1,495,265			
2	Connected Community	Reconciliation Action Plan	Community & Business Services	Successfully deliver the plan with support of key stakehold	ers. Op	40,000	✓	✓	√
3	Innovative & Accountable	Beatty Park 2062	Community & Business Services	Develop a long-term approach to preserve and protect the history and heritage of the 1962 grandstand and other maj elements of the site.		3,155,366	694,350	376,000	131,200
4	Enhanced Environment	Asset Management and Sustainability Strategy	Infrastructure & Environment	Develop a financially sustainable strategic approach to City Assets increasing renewal of our Parks, Reserves, Buildings Roads.		12,470	√	✓	√
5	Innovative & Accountable	Community Engagement Framework	Community & Business Services	Implement the Community Engagement Framework, included eveloping tools, templates and processes. Includes regular eporting to Council on progress.		22,350	~		
6	Public Open Space	Strategy		'					
6.1	Enhanced Environment	Birdwood Square	Strategy & Development	Plan and deliver Birdwood Square basketball with skate elements.	Сар	50,000		250,000	
6.2	Thriving Places	Britannia Reserve Development Plan	Strategy & Development	Enhance one of our City's largest sporting reserves so that more utilisation from clubs and the local community can be achieved.	Op & Cap	3,741,000	30,000	~	115,000
6.3	Thriving Places	Robertson Park Development Plan	Strategy & Development	Prepare and implement the plan to guide future use, management and development of Robertson Park.	Ор	80,000	1,023,000	455,000	
6.4	Thriving Places	Banks Reserve Master Plan	Strategy & Development	Implement key outcomes of the Banks Reserve Master Plan	n. Op & Cap	45,000	800,000		
6.5	Enhanced Environment	Woodville Reserve Landscape Plan	Strategy & Development	Development and Implementation a landscape plan to enhance Woodville Reserve.	Ор	37,593			
7	Accessible City Str	rategy Implementation							
7.1	Accessible City	Accessible City Strategy Implementation	Strategy & Development	Prepare an Accessible City Strategy to guide future movement within the City.		325,000	305,000	305,000	305,000
7.2	Accessible City	Wayfinding Plan	Strategy & Development	Develop a wayfinding plan that will improve the way peopl move around the City of Vincent by foot, bike and public transport.	e Op & Cap	106,719	✓		
Items show	vn in the Strategic Pi	rojects are not included in the	Service Area Deliverab		Cap Capital expenditures, which are major purchases that will be used in the future	Operating expenditure are day to day costs normal operation	that are part of	Project occurring, cost operational cost for	is part of the normal service area (FTE)



To be finalised



WHAT THE FOGO?

A better bin system is coming to Vincent

From late October 2021, we will start moving to a three-bin service, which will include a new FOGO bin.

FOGO stands for Food Organics Garden Organics.

WHAT DOES THIS MEAN?

The GREEN LID FOGO BIN is for food and organic waste such as fruit, vegetables, fish, garden trimmings and animal waste. Collected weekly.

The YELLOW LID RECYCLING BIN is for recyclables like plastic bottles, aluminium, paper, steel cans and glass. Collected fortnightly.

The smaller RED LID GENERAL WASTE BIN is for general rubbish that cannot be composted or recycled, such as nappies, polystyrene, plastic bags and rope. Collected fortnightly.

Your bin collection day will remain the same.

Your FOGO bin will be collected weekly and the other bins will alternate so you put two bins out every week.

WHY FOGO?

Right now, up to half the contents in our general waste bin is organic material that ends up in landfill. Under a FOGO system, we can divert this organic waste from landfill and turn it into high-quality compost.

This will help reduce greenhouse gas emissions and make a positive and lasting impact on our environment.

A FOGO bin system will be a great leap forward in our City's target of zero waste to landfill by 2028.

Additionally, under the State Government's recently revised Waste Strategy 2030, all Councils will need to move to a three bin system by 2025.

24 | CITY OF VINCENT



WHAT YOU HAD TO SAY.

From August - September 2019, we surveyed residents about our plan to switch to a third Organics (FOGO) bin, to reduce the amount of waste sent to landfill. We heard from over 700 residents which is a fantastic outcome with around 86% in favour of moving to a better bin system.

For more information visit vincent.wa.gov.au/FOGO



CORPORATE BUSINESS PLAN 2020/21 - 2023/24 | 25

Service Area Information

Corporate Strategy & Governance

	•
Our objective	is to facilitate strategic, compliant and sustainable decision-making and outcomes.
Key functions	
Corporate Governance	Manage the frameworks required to deliver on the City's strategic objectives, ensure legislative compliance and risk management through: •Timely and effective management of Council and Committee meetings. •Ongoing review of Council Policies. •Coordinate the Corporate Risk Register and report to the Audit Committee. •Maintain and review the Governance Framework.
Council Administration	Provide advice and support to Council in a timely, accountable and compliant manner.
Leases and Licences	Strategic management of the City's landholdings and commercial leases. Prepares lease and licence variations, including creation and cancellation; provides lease and licence interpretation.

Service Area Deliverables	2021/2022	2022/2023	2023/2024	2024/2025	SCP Alignment
Council Election process (with WAEC to manage)	100,000		100,000		Innovative & Accountable
Laneways named and managed	✓	✓	✓	✓	Connected Community; Thriving Places
Local Government Performance Excellence benchmarking program	✓	10,000	✓	✓	Innovative & Accountable
Prepare land development plan for strategic guidance on City-owned land parcels.	✓	✓	✓	✓	Innovative & Accountable

Project ongoing, FTE cost included within operating cost for service area.

Sustainability & Innovation Services

Our objective	To facilitate strategic and accountable decision making for innovative and sustainable outcomes. To engage and encourage environmental awareness for a smart and sustainable City.
Key Functions	
Sustainability	Oversee implementation of the City' Sustainable Environment Strategy. Pursue new opportunities for environmental sustainability and embed these in strategies, policies and plans. Advise on matters relating to environmental sustainability and provide relevant project support to other service areas. Engage, educate and encourage the City's community to take environmentally responsible actions. Facilitate the implementation of recommendations from the single use plastics investigation.
Innovation	Facilitate and coordinate the City's Ideas Program. Embed a culture of innovation in the organisation by leading the City's Ideas Team and administer the Vincent Ideas Program, including planning and delivery of innovation training for staff and reporting on the Program. Administer the City's Sustainability and Transport Advisory Group.
Performance & Continuous Improvement	Facilitate corporate performance and process management of City services and identify gaps for service and continuous improvement opportunities.

Service Area Deliverables	2021/2022	2022/2023	2023/2024	2024/2025	SCP Alignment
Implement the Sustainable Environment Strategy	41,000 41,000		✓	Enhanced Environment; Accessible City	
Installation of solar photovoltaic (PV) systems at various City sites	Refer to 4 Year Capital Works Program (CWP) Annexure B				Enhanced Environment
Corporate Process Management System	39,000	39,000			Innovative & Accountable

Project ongoing, FTE cost included within operating cost for service area.

Human Resources

Our objective	is to attract, develop and retain talent. Create an environment where our people feel safe, are able to grow as individuals and professionals and create a culture that leads by example through our values and commitment to the City's priorities.
Key Functions	
Occupational Health, Safety and Wellness	Embed a health, safety and wellness culture by educating and empowering our people to be 'safety champions'; Manage the City's safety management framework, including procedures, policies and training.
Payroll and HR systems	Provide accurate and timely payroll functions including the provision of advice and support to employees.
Generalist Human Resources	Provides internal consulting and human resource support services, focused on culture, talent management, leadership, organisational development and diversity.

Service Area Deliverables	2021/2022	2022/2023	2023/2024	2024/2025	Focus Areas
Development and implementation of a OSH and a Diversity and Inclusion Plan	✓	✓	✓	✓	Connected Community; Innovative & Accountable
Annual review of the Workforce Plan	✓	✓	✓	✓	Innovative & Accountable
Traineeship program & work experience for Aboriginal and Torres Strait Islanders	✓	✓	✓	✓	Connected Community; Innovative & Accountable
Develop and implement succession planning framework	✓	✓	✓	✓	Innovative & Accountable
EBA negotiations	✓			✓	Innovative & Accountable

Project ongoing, FTE cost included within operating cost for service area.

Policy and Place

Our objective	create engaging places that are well considered and capitalise on funding, resourcing and collaboration.
Key Functions	
Strategic Planning	Ensure that the City's strategies and policies deliver their intended outcomes of enhancing our diverse history, supporting a resilient economy, ensuring a high-quality built environment and creating places for people. Develop strategies and plans that are based on best practice, thorough collaborative research and analysis. Continuously monitor and adapt to changing needs. Provide planning advice for other projects/services Advocate to Government agencies and sporting organisations and provide City representation in planning discussions. Ensure the City meets its legislative responsibilities. Provide specialist advice for heritage projects/services including administering the Heritage Assistance Fund and amending the Municipal Heritage Inventory.
Place Management	Deliver a variety of projects outlined in the City's Town Centre Place Plans that enable thriving places and a connected community. Coordinate the City's service units to deliver great place outcomes through a place-based approach. Collaborate with and empower stakeholders wherever possible and deliver shared outcomes that balance diverse interests and achieve successful town centres. Deliver economic development and recovery through City plans and strategies. Forward plan and develop designs for sport and recreation reserves and parks. Manage art projects across the City, to ensure we support creative communities and achieve various art-based outcomes.

Project ongoing, FTE cost included within operating cost for service area.

Policy and Place – cont.

Service Area Deliverables	2021/2022	2022/2023	2023/2024	2024/2025	Focus Areas
Heritage Assistance Fund	30,000	30,000	30,000	30,000	Sensitive Design
Town Team Grants	60,000	60,000	60,000	60,000	Thriving Places
Place Plan Implementation:					
Pickle District Place Plan	20,000	✓	~	~	Enhanced Environment; Accessible City; Innovative & Accountable; Connected Community; Thriving Places; Sensitive Design
Leederville Town Centre Place Plan	17,000	✓	✓	✓	Enhanced Environment; Accessible City; Innovative & Accountable; Connected Community; Thriving Places; Sensitive Design
Beaufort Street Town Centre Place Plan	31,000	✓	✓	✓	Enhanced Environment; Accessible City; Innovative & Accountable; Connected Community; Thriving Places; Sensitive Design
Mount Hawthorn Town Centre Place Plan	35,000	✓	✓	✓	Enhanced Environment; Accessible City; Innovative & Accountable; Connected Community; Thriving Places; Sensitive Design
North Perth Town Centre Place Plan	10,000	✓	✓	✓	Enhanced Environment; Accessible City; Innovative & Accountable; Connected Community; Thriving Places; Sensitive Design
William Street Town Centre Place Plan	13,000	✓	✓	✓	Enhanced Environment; Accessible City; Innovative & Accountable; Connected Community; Thriving Places; Sensitive Design
Vincent Town Centre Wide Place Plan	10,000	✓	√	✓	Enhanced Environment; Accessible City; Innovative & Accountable; Connected Community; Thriving Places; Sensitive Design
Town Centre Performance Management Program	70,000	70,000	70,000	70,000	Thriving Places; Innovative & Accountable
Vincent Rebound Plan - Implementation	50,000	✓			Thriving Places; Connected Community; Innovative & Accountable
Economic Development Strategy		✓	✓	✓	Thriving Places; Connected Community; Innovative & Accountable
Claisebrook Planning Framework		✓	✓		Thriving Places
Strategic Community Plan - Major Review	45,000	✓			Enhanced Environment; Accessible City; Innovative & Accountable; Connected Community; Thriving Places; Sensitive Design
Local Planning Strategy and Local Planning Scheme No. 2	✓	✓			
Sport and Recreation Facilities Plan	40,000	✓			Enhanced Environment
Leederville Skate Park Design	30,000	✓			Enhanced Environment; Thriving Places; Innovative & Accountable
Haynes Street Reserve Development and Transition Plan	340,000	✓			Enhanced Environment
View Street Urban Design Concept	30,000	✓			Thriving Places
Arts Rebound: Town Centre Artworks	280,000	✓	✓	✓	Connected Community

Information and Communications Technology (ICT)

Our objective	is to have a workforce and community that is digitally enabled to be mobile, responsive, smart and safe.
Key Functions	
Strategy and analysis	ICT and "Smart City" planning, delivery and outcomes management. Customer, supplier and vendor engagement by published documents understood by business teams and reviewed annually.
Information governance	Records and archive compliance. Privacy and Freedom of Information (FOI) services
Information mobility and security	Cyber security of people, hardware, systems and networks. Digitisation and mobility of City data and systems
IT Help Desk	Service requests, problem and incident response. ICT asset management.
GIS and spatial	Capture and maintenance of spatial data. Business and public mapping products.

Service Area Deliverables	2021/2022	2022/2023	2023/2024	2024/2025	Focus Areas
Digitisation of hardcopy files and archives, including State Archives	20,000	40,000	40,000	40,000	Innovative & Accountable
ICT Strategy & Information Security Program.	40,000	✓	✓	√	Innovative & Accountable
Business continuity & disaster recovery capability.	20,000	✓	✓	✓	Innovative & Accountable
Continuous improvement of online services for customers and ratepayers.	√	√	√	✓	Innovative & Accountable
Smart Cities – field services and digitally enabled and GIS embedded into Council data management.	✓	✓	✓	✓	Innovative & Accountable

Project ongoing, FTE cost included within operating cost for service area.

Built Environment & Wellbeing

Our objective	is working together as a team to monitor, investigate and ensure risks relating to building safety, amenity and public health are addressed and to promote an enhanced built environment and community wellbeing.
Key Functions	
Health investigations and surveillance	Investigate customer requests to address public and environmental health risks such as noise, asbestos, food safety, substandard buildings, infectious disease, mosquitoes, air and water pollution, including participation in monitoring programs.
Health enquiries, advice andinternal referrals	Providing timely and accurate technical advice across public and environmental health matters to internal and external customers, community and business.
Health industry education, compliance and enforcement	Providing public health assurances through the assessment of businesses in the City. Empowering the business community to meet their legislative obligation through the provision of information and advice. Delivery of surveillance and sampling programs linked to environmental health risks.
Health services – events	To assist in facilitating safe and suitable events, connecting the Vincent community, as environmental health risk managers. This includes, the assessment, approval and monitoring of public events against statutory and public health and safety requirements, both civic and external organised.
Public Health Plan	A strategy for a healthy, happy and connected community for all.
Building applications andconsultancy (Building) – all types	Provide building certification services upon application for Class 1 and 10 buildings, including internal referrals. Process and coordinate internal referral process forcertified building permit applications.
Swimming pool inspections	Undertake mandatory inspections of private swimming pool barriers.
Compliance services investigations	Investigate alleged unauthorised development (use and works), dangerous and unsafe structures, breaches of the Fencing Local Law and follow up on conditions of development approval.

Service Area Deliverables	2021/2022	2022/2023	2023/2024	2024/2025	Focus Area
Implement the Public Health Plan, including delivery of smoke free town centres & 40 other deliverables	40,000	✓	✓	✓	Innovative & Accountable; Thriving Places
Health industry education and compliance	√	✓	✓	✓	Innovative & Accountable; Thriving Places

Project ongoing, FTE cost included within operating cost for service area.

Development & Design

Our objective	To create sensitively designed places that respect the character of our local areas, and to facilitate business activities that contribute towards vibrancy in our town centres and commercial areas.
Key Functions	
Development Applications	Support developments that are reflective of policy and community expectations. This involves well-designed developments inclusive of landscaping, built form and access. Provides support and specialist advice to facilitate business development and high-quality design outcomes, considering statutory requirements.
Building referrals	Building permits are issued in a timely manner, reflective of approval requirements. Customers experience less delays at building permit stage whenthey are more informed of requirements.
Design Review Panel	Statutory timeframes in processing planning applications are more likely to be met where Design Review Panel advice has been sought prior to lodgement.
Customer service - Development and Design	Provide accurate and correct advice to facilitate desired development outcomes, investment in the City and streamline the approvals process by: Timely determination of a range of planning applications. Improving customer service experience. Developing website content.
Subdivision applications	Coordinated subdivision outcomes reflective of intended density, retention of landscaping and consolidating access. Facilitate widening of lanewaysby ceding of land through subdivision.

Service Area Deliverables	2021/2022	2022/2023	2023/2024	2024/2025	Focus Area
At least 85% of development applications determined within statutory or agreed timeframes	✓	√	✓	✓	Innovative and Accountable

Project ongoing, FTE cost included within operating cost for service area.

Ranger Services

Our objective	is to ensure a safe and accessible city for all.
Key Functions	
Public amenity management	To ensure compliance with all permits issued, whilst reviewing the policy and procedures and ensuring the appropriate training is provided for staff uniformity. Continue to seek Graffiti Hotspot Project Grants.
Community safety	To ensure the town centres, open spaces and streets are welcoming and safe for the whole community to use, encourage and support activities that connect residents, businesses and visitors, as well as projects that activate public spaces and to work collaboratively with key stakeholders and our community to help prevent crime.
Parking and traffic management	Ranger Services are required to ensure that parking remains fair and equitable to all residents and visitors, uphold the Local Law in ensuring that compliance is adhered to and also required to assist with traffic management at City events to ensure safety is the primary concern. Investigate electronic permit system for all non-parking permits.
Animal control	To maintain responsible pet ownership in accordance with the current legislation, also ensuring the City's Parks and Reserves are monitored for safe use by all patrons. Implementation a Cat trapping procedure and Local Law that complies with the Cat Act.

Service Area Deliverables	2021/2022	2022/2023	2023/2024	2024/2025	Focus Areas
Review and upgrade the City's CCTV network, maintain maintenance on cameras to ensure footage requests can be facilitated.	50,000	50,000	50,000	50,000	Innovative & Accountable;Connected Community
Continuous improvement of the City's parking managementsystems and infrastructure	✓	✓	✓	✓	Innovative & Accountable;Thriving Places
Implement electronic parking permits, including integrating current technology being used withinthe City.	✓	✓	✓	✓	Enhanced Environment; Accessible City; Innovative & Accountable; Connected Community; Thriving Places; Sensitive Design
Graffiti Hotspot Project Grant	15,000				Innovative & Accountable
Implement actions within the Safer Vincent Plan.	✓	√	✓	✓	Innovative & Accountable;Connected Community
Parking Ranger to improve Ranger coverage in response to increased parking complaints. (1 year trial)	✓				Innovative & Accountable

Project ongoing, FTE cost included within operating cost for service area.

Parks

Maintain and enhance our public open space to provide a sustainable green environment for the community.
Horticultural operations, eco-zoning program, parks replanting program, turf renovation & management, weed control, rubbish/litter collection, parks tree management, safety inspections and Parks projects management.
Street tree management, town centre greening, road reserve maintenance, seniors verge mowing, main arterial road verge mowing and ROW clearing.
Bore, reticulation and pump maintenance programs, irrigation efficiency, Waterwise Council endorsement, DWER Licencing requirements and manual watering programs.
Infrastructure upgrade & renewal program, playground safety inspections, lighting audits, water playground compliance and operation, contract maintenance and repairs.
Programs, events and initiatives to support and encourage community greening, engaging with & educating the community on horticultural and environmental practices, internal & external customer service.

Service Area Deliverables	2021/2022	2022/2023	2023/2024	2024/2025	Focus Areas
Greening Plan Program, includes tree planting projects and eco-zoning program.	Refer	to 4 Year Capita Anne	l Works Prograi exure B	Enhanced environment;Connected Community;Thriving Places	
Community programs & events, Environmental Grants and Awards, Education/Workshops, Adopt a Verge, Adopt a Tree. i.e. native plant sale and garden competition.	Workshops, Adopt a		Connected Community		
Bore/pump maintenance program & groundwaterusage, includes groundwater allocation of 646,100KL per year	Refer to	4 Year Capital V Anne.	Vorks Program (xure B	Enhanced environment;	
Parks upgrade and renewal program: fencing, miscellaneous infrastructure, irrigation, lighting, pathways and playgrounds & exercise equipment.	Refer to 4 Year Capital Works Program (CWP) Annexure B			Enhanced environment;Thriving Places	

Project ongoing, FTE cost included within operating cost for service area.

Engineering

Our objective	To build, enhance and renew community infrastructure.
Key Functions	
Civil Design, Development Approvals & Active Transport	Civil & landscape design, MRWA Approvals, DA & BA engineering, traffic and waste management assessments, crossover and streetlight enquires. Bonds and work requests. Active transport and community engagement, traffic management for public events.
City Buildings	Preventative and reactive maintenance, Compliance, Facilities Cleaning, Buildings Project Development, Contract Management.
Engineering Operations	Annual road renewal programs, road, footpath, rights of way and drainage maintenance and Contract management.
Depot Operations	Stores, bulk materials control, contract administration, administration & finance support. Heavy fleet support.

Operational Deliverables	2021/2022	2022/2023	2023/2024	2024/2025	Focus Areas
Your Move Program – events and education. Secure grants and subsidies. Pedestrian and cycling improvements.	30,000	✓	✓	√	Accessible City; ThrivingPlaces; Enhanced environment
Implement the Sustainable Environment Strategy - Solar PV installation (see Sustainability & Innovation), Water and Energy Efficiency Initiatives		100,000	100,000	58,900	Enhanced environment; Innovative & Accountable
nneway Lighting Program Refer to 4 Year Capital Works Program Annexure B			CWP)	Innovative & Accountable; Connected Community; Thriving Places	

Project ongoing, FTE cost included within operating cost for service area.

Waste and Recycling

Our objective	is the delivery of the City's Waste Strategy Projects 2018-2023, with the vision of Zero Waste to Landfill by 2028.
Key Functions	
Contracted kerbside/ verge side waste managementservices	Domestic recycling collections, collection and disposal of illegally dumped waste and domestic verge side collections for bulk hard and green waste by: Recycling Rate Greater than 80% (Yellow Lid Bin). Increase overall recovery rate.
In-house waste management services	Domestic waste collection services, servicing of street and parks public waste, street and precinct cleaning (including graffiti management), event waste management and bin/infrastructure delivery and maintenance services with a view to: Reduce number of illegal dumping incidents raised. Reduce number of graffiti incidents reported.
Alternative waste drop-off sites and collections	Alternative means of collection/drop-off of specific/difficult waste streams, including Household Hazardous Waste (HHW) and Clothing/Textiles.
Waste education, engagement and advocacy	Engaging with residents, local businesses and City staff to identify barriers, educate, improve awareness and provide solutions to maximise waste recovery and avoidance.

Service Area Deliverables	2021/2022	2022/2023	2023/2024	2024/2025	Focus Areas
Waste Strategy - Project 2: Bulk Hard WasteOptions Appraisal					Enhanced environment; Thriving Places; Innovative& Accountable
Waste Strategy - Project 3: Improving Collectionand Waste Recovery in Multi-Unit Developments (MUD's)					Enhanced environment; Thriving Places; Innovative& Accountable
Waste Strategy - Project 8: Commercial Waste Options Appraisal	173,500	✓	✓	✓	Enhanced environment; Thriving Places; Innovative& Accountable
Waste Strategy - Project 5: Research into Alternative Waste Treatment Options					Enhanced environment; Thriving Places; Innovative& Accountable
Graffiti service upgrade	✓	√	✓	~	Enhanced environment; Innovative& Accountable

Project ongoing, FTE cost included within operating cost for service area

Beatty Park Leisure Centre

Our objective	is to provide a place where anyone in our community can be physically active, connect with others and improve their health and wellbeing.
Key Functions	
Aquatic Facility	Provide a safe, clean and well-maintained aquatic facility for clubs, groups and the community.
Fitness Services	Enhance community health and wellbeing through the delivery of health and fitness services.
Swimming School	Provision of a high quality and valued Learn to Swim program which offers social inclusion, health, wellbeing, education and safety outcomes to the community.
Creche Services	Provide a safe, healthy and stimulating crèche service to support operations of the Beatty Park Leisure Centre.
Retail Shop	Operate a retail store to provide aquatic and fitness related goods and services to Beatty Park users and the wider community.
Community Facility Management	Ensuring that facilities and groups have the support and infrastructure to grow and support the community.

Service Area Deliverables	2021/2022	2022/2023	2023/2024	2024/2025	Focus Areas
Delivery of Beatty Park Facilities infrastructureRenewal program.	✓	✓	√	✓	Connected Community; Thriving Places; Accessible City; Innovative & Accountable
Development of a long-term approach to preserveand protect the history and heritage of the grandstand and other major elements of the site.	✓	✓	✓	✓	Innovative & Accountable
Implementation of City Property Management Framework for clubs and community groups; Improve customer experience in hire of halls, reserves and facilities; Optimise facility utilisation Every club grant.	30,000	√	√	✓	Connected Community; ThrivingPlaces; Innovative & Accountable
Vincent Leisure Program – identify optimal suite ofleisure solutions across City of Vincent.	√	✓	✓	✓	Thriving Places; Innovative & Accountable
Beatty Park and City facilities energy feasibility study	30,000				Innovative & Accountable

Project ongoing, FTE cost included within operating cost for service area.

Library & Local History

Our objective	is to build and strengthen community and connections.
Key functions	
Library Services	Library lending and information service, events and programs targeted at all age groups, Books on Wheels – home delivery service, community hub providing spaces for meetings, study, reading, creativity and socialising.
Local History Centre	Develop, manage and promote the City's Local History Collection, Provide an information and reference service to the public and staff on all aspects of Vincent's history and heritage.

Service Area Deliverables	2021/2022	2022/2023	2023/2024	2024/2025	Focus Areas
Curated programs and events, to meet community needs	\$4,000	✓	√	✓	Connected Community
Strategic growth of the Local History Collection	15,000	✓	✓	✓	Connected Community
Increase digitisation of the Local History Collection	✓	✓	✓	✓	Connected Community
Digital Literacy Program	√	✓			Connected Community; Innovative & Accountable

Project ongoing, FTE cost included within operating cost for service area.

Marketing, Customer Service , & Community Development

Our values	to engage authentically to build and strengthen community and connections.
Key functions	
Customer Service	Customer service counter enquiries and complaint handling, call centre operations and online chat service, cashier and money collection, reception/concierge service.
City of Vincent Community Centre	Programs and services for the community ranging from young children through to seniors, provision of a range of rooms for hire for individuals, community groups and organisations.
Community Development	Strategic development of projects and programs to support vulnerable people in our community particularly in the areas of Reconciliation, Access and Inclusion, Children and Young People and LGBTIQ+ communities.
Review, map & document current processes to identify gaps and improvement opportunities.	Increased efficiencies, customer satisfaction, engagement and visitation.
Marketing and communications	Consistent use of City style guide and writing style across all City tools and projects. Creating a culturally rich and vibrant community by embedding creativity intoeverything, we do. Inform the community, develop community partnerships and to seek community input into decision-making.
City events	Support our stakeholders through the event application process. Partner with stakeholders to deliver high quality events in Vincent. Work with stakeholders to deliver civic events and citizenship ceremonies.

Service Area Deliverables	2021/2022	2022/2023	2023/2024	2024/2025	Focus Areas
Develop and deliver a Seniors program	35,000	✓	✓	✓	Connected Community
Review and develop Vincent Community Centre programs andservices	✓	√	~	√	Enhanced Environment; Accessible City; Innovative& Accountable; Connected Community; Thriving Places; Sensitive Design
Customer Experience Program	✓	✓			Connected Community; Innovative & Accountable;
Manage major event funding	258,000	✓	✓	✓	Innovative & Accountable; Connected Community; Thriving Places
Implement the Youth Action Plan	39,000	✓	✓	✓	Connected Community; Thriving Places
Review, update and implement the Disability Access & Inclusion Plan	50,000	✓	✓	✓	Connected Community; Thriving Places
Pop Up Play Program	13,000	✓	✓	✓	Connected Community; Thriving Places
Visit Perth' collaborative content is delivered and resourced in line with the City's Place Plans.	30,500	30,600	30,700		Connected Community; Innovative & Accountable
Community Engagement Framework implementation	✓	✓	✓	✓	Connected Community; Innovative & Accountable




Finance and Project Management Office

Our objective	Is high performing financial function, delivering value through sound financial management and collaboration and to facilitate strategic, compliant and sustainable decision-making and outcomes.
Key Functions	
Financial	Processing accurate and timely payments and invoices and ensuring the City's investment portfolio is optimized.
Financial reporting & auditing	Ensuring financial reporting is accurate, timely and reliable.
Financial planning	Preparing and coordinating Integrated Planning Framework for the City.
Rates Management	Ensuring the accuracy of the rate book and compliance to the Local Government Regulations and Act.
Procurement	Ensure and monitor compliance with Procurement Policy, Procurement Framework, Contracts Management Framework and Local Government Regulations.
Project Management Office	Facilitate and synchronise effective reporting and monitoring of project milestones on an ongoing basis and successful delivery of project management.

Service Area Deliverables	2021/2022	2022/2023	2023/2024	2024/2025	Focus Areas
Financial Hardship for Ratepayers	100,000	✓	✓	✓	Innovative & Accountable
Implement the Project Management Framework	✓	✓	✓	✓	Innovative & Accountable
Major changes and upgrades to Chart of Accounts and Financial system	✓	√	✓	✓	Innovative & Accountable
Implement the Integrated Reporting and PlanningFramework, including the:					
- Long Term Financial Plan,					
- Corporate Business Plan,					Innovative & Accountable
- 4-year Capital Works Program, and	✓	✓	✓	✓	
- Service Delivery Reviews.					

Project ongoing, FTE cost included within operating cost for service area.





CONTENTS

ASSET CLASSES

OVERVIEW


LAND & BUILDING ASSETS

TRANSPORT & PARKS INFRASTRUCTURE ASSETS

PLANT & FLEET ASSETS

INFORMATION COMMUNICATIONS TECHNOLOGY & EQUIPMENT ASSETS

FOUR YEAR CAPITAL WORKS PROGRAM 2021/22 - 2024/25 | 3



Council has approved for construction only those projects listed in the first year (2021 / 2022) of this Four Year Capital Works Program as part of the Annual Budget.

All projects detailed in the consecutive years 2022 / 2023 to 2024 / 2025 are approved for listing in the Four Year Capital Works Program. Delivery will depend on Council approval in the relevant Annual Budget process informed by the 10 Year Long Term Financial Plan.

Previously approved projects have been reviewed and show revised expenditure to allow for changes in estimated costs, changes to grant funding or emerging issues where necessary. The Capital Works Program has been developed to meet anticipated community infrastructure needs and the future

development of the City with the strategic direction for the

Del a + 4 Del

Program provided by the Strategic Community Plan and Long Term Financial Plan. This program has also been informed by the City's draft Asset Management and Sustainability Strategy.

ASSET CLASSES

LA	ND	8	BU	ILDI	NG	ASS	ETS

TRANSPORT & PARKS INFRASTRUCTURE ASSETS

PLANT & FLEET ASSETS

INFORMATION COMMUNICATIONS TECHNOLOGY & EQUIPMENT ASSETS

Item 11.5- Attachment 1

City of Vincent Overview of Four Year Capital Works Program 2021/22 - 2024/25

Line		Expenditure		Fund	ing Arranger	ments		В	udget Submi:	ssion Year		4Yr Capex
No.	Title of works	Туре	Municipal	Grants	Reserve	Loan / Borrowing	Total	21/22	22/23	23/24	24/25	Total
1	Bus Shelter Replacement and Renewal Program	Renewal / Upgrade	130,000	10,000	-	-	140,000	30,000	30,000	40,000	40,000	140,000
2	Fleet Management Program	Renewal	6,143,333	-	402,667	-	6,546,000	1,592,500	2,356,000	1,093,500	1,504,000	6,546,000
3	Footpath Upgrade and Renewal Program	Renewal	2,093,294	-	-	-	2,093,294	446,309	594,967	604,473	447,545	2,093,294
4	Gully Soak-well and Minor Drainage Improvement Program	Upgrade	683,635	-	-	-	683,635	253,635	120,000	130,000	180,000	683,635
5	Beatty Park Leisure Centre - Facilities Infrastructure Renewal	Renewal / Upgrade	2,810,433	1,687,780	228,410		4,726,623	3,525,073	694,350	426,000	81,200	4,726,623
6	Rights of Way Rehabilitation Program	Renewal	500,000	-	-	-	500,000	100,000	120,000	140,000	140,000	500,000
7	Roofing Renewal Program	Renewal	240,000	-	-	-	240,000	-	-	180,000	60,000	240,000
8	Three Bin Food Organics Garden Organics Collection System	New / Renewal	207,824	188,420	982,312	-	1,378,556	1,378,556	-	-	-	1,378,556
9	Solar Photovoltaic System Installation	New	371,000	-	-	-	371,000	-	219,000	152,000	-	371,000
10	Bicycle Network	New / Renewal	255,635	350,000	-	-	605,635	394,135	190,500	10,500	10,500	605,635
	Road Maintenance Programs - State Black Spot	Upgrade	993,743	427,487	-	-	1,421,230	371,230	250,000	250,000	250,000	1,121,230
	Road Maintenance Programs - MRRG	Renewal	419,411	741,295		-	1,160,706	1,160,706	-	-	-	1,160,706
11	Road Maintenance Programs - Local Road Program Resurfacing	Renewal / Upgrade	1,097,137	-	-	-	1,097,137	1,097,137	-	-	-	1,097,137
	Road Maintenance Programs - Local Road Program Crack Seal	Renewal / Upgrade	15,000	-	-	-	15,000	15,000	-	-	-	15,000
	Road Maintenance Programs - Roads to Recovery	Renewal	9,491,924	323,910	-	-	9,815,834	323,910	2,988,016	3,208,218	3,295,690	9,815,834

Lina		Evnanditura		Fund	ding Arrange	ments		E	Budget Subm	ission Year		4Vz Canav
Line No.	Title of works	Expenditure Type	Municipal	Grants	Reserve	Loan / Borrowing	Total	21/22	22/23	23/24	24/25	4Yr Capex Total
12	Parks Signage Program	Renewal	80,000	-	-	-	80,000	20,000	20,000	20,000	20,000	80,000
13	Traffic Management Improvements	Renewal	1,100,000	-	74,955-	-	1,174,955	154,955	350,000	100,000	570,000	1,174,955
14	Car Parking Upgrade/Renewal Program	Renewal	2,581,270	-	126,000	-	2,707,270	350,300	1,107,520	726,800	522,650	2,707,270
15	Streetscape Improvements Program	Upgrade	150,000	-	-	-	150,000	45,000	35,000	35,000	35,000	150,000
16	Accessible City Strategy Implementation	New	915,000	-	205,000	-	1,120,000	205,000	305,000	305,000	305,000	1,120,000
17	Land and Building Asset Renewal Projects	Renewal / Upgrade	3,555,318	3,616,114	256,338	-	7,427,770	4,782,770	940,000	840,000	865,000	7,427,770
18	Miscellaneous Assets Renewal (City Buildings)	Renewal	3,235,000	-	-	-	3,235,000	100,000	50,000	1,085,000	1,800,000	3,035,000
19	246 Vincent Street, Leederville - DLGSC (Department of Local Government, Sport and Cultural Industries) - Lease Obligation Renewal Commitments	Renewal	194,811	-	210,189	-	405,000	225,000	10,000	160,000	10,000	405,000
20	Parks Greening Plan Program	New	1,300,000	-	-	-	1,300,000	300,000	270,000	430,000	300,000	1,300,000
21	Air Conditioning & HVAC Renewal	Renewal	955,000	-	764,000	-	1,719,000	814,000	335,000	320,000	250,000	1,719,000
22	Water and Energy Efficiency Initiatives	Renewal	333,900	-	-	-	333,900	75,000	100,000	100,000	58,900	333,900
23	Public Open Space Strategy Implementation Plan	New / Upgrade	200,000	100,000	-	-	300,000	50,000	-	250,000	-	300,000
24	Laneway Lighting Program	New	80,000	-	-	-	80,000	20,000	20,000	20,000	20,000	80,000
25	Haynes Street Reserve Development Plan Implementation	New	160,000	-	340,000	-	500,000	340,000	-	160,000	-	500,000
26	Mary Street Piazza	New	20,000	-	-	-	20,000	20,000	-	-	-	20,000
27	Parks Eco-Zoning Program	Renewal	120,000	-	-	-	120,000	30,000	30,000	30,000	30,000	120,000
28	Parks Irrigation Upgrade & Renewal Program	Renewal	1,785,000	-	-	-	1,785,000	195,000	545,000	500,000	545,000	1,785,000
29	Parks Infrastructure Upgrade & Renewal Program	Renewal	1,609,852	555,292	-	-	2,165,144	796,444	87,500	254,700	1,026,500	2,165,144
30	Parks Fencing Renewal Program	Renewal	338,000	-	-	-	338,000	20,000	60,000	238,000	20,000	338,000

Item 11.5- Attachment 1

Line		Francis differen		Fun	ding Arrange	ements		E	Budget Submi	ssion Year		47.0
Line No.	Title of works	Expenditure Type	Municipal	Grants	Reserve	Loan / Borrowing	Total	21/22	22/23	23/24	24/25	4Yr Capex Total
31	Parks Lighting Renewal Program	Renewal	160,000	-	-	-	160,000	90,000	70,000	-	-	160,000
32	Parks Pathways Renewal Program	Renewal	820,000	-	-	-	820,000	190,000	120,000	310,000	200,000	820,000
33	Parks Playground / Exercise Equipment Upgrade & Renewal Program	Renewal	1,723,000	-	60,000	-	1,783,000	448,000	753,000	380,000	202,000	1,783,000
34	Enterprise Applications Upgrades	Renewal	994,680	-	-	-	994,680	238,080	252,200	252,200	252,200	994,680
35	ICT Renewal Program	Renewal	455,000	-	-	-	455,000	275,000	65,000	45,000	70,000	455,000
36	Public Toilet Renewal Program	Renewal	1,480,000	-	-	-	1,480,000	220,000	265,000	50,000	265,000	800,000
37	Sports Lighting Renewal Program	Renewal / Upgrade	382,450	834,000	-	-	1,216,450	1,216,450	-	-	-	1,216,450
38	Street Lighting Upgrade Program	Renewal	235,000	-	-	-	235,000	55,000	60,000	60,000	60,000	235,000
39	Beaufort Street Art Deco Median Lighting Pole Replacement and LED Lighting	Renewal / Upgrade	220,000	-	-	-	220,000	-	220,000	-	-	220,000
40	Footpath Lighting Trial - William Street	New	20,000	-	-	-	20,000	-	20,000	-	-	20,000
41	Robertson Park Development Plan – Implementation	New	721,334	466,666	-	-	1,188,000	-	1,023,000	455,000	-	1,188,000
42	Parking Machines Asset Replacement Program	New	20,000	-	-	-	20,000	20,000	-	-	-	20,000
43	COVID-19 Artwork relief project	New	-	-	374,227	-	374,227	374,227	-	-	-	374,227
44	Banks Reserve Master Plan Implementation	New	800,000	-	-	-	800,000	-	800,000	-	-	800,000
тота	L							27,528,103	15,406,053	12,804,691	12,706,385	58,488,06

Item 11.5- Attachment 1

City of Vincent Detailed Four Year Capital Works Program 2021/22 - 2024/25 Land and Building Assets

Line				SCP	Community	Expenditure		Budget Subm	ission Year		4Yr Capex
No.	Title of Works	Description of Works	Suburb	Alignment	Engagement	Туре	21/22	22/23	23/24	24/25	Total
		Beatty Park Leisure Centre - Facilities Infrastructure Renewal	North Perth	Enhanced Environment	Inform adjoining	Renewal	1,124,013	147,577	228,410	-	1,500,000
		Beatty Park Leisure Centre – Concourse Tiling	North Perth	Enhanced Environment	Inform adjoining	Renewal	85,500	79,500	-	-	165,000
	Beatty Park	Beatty Park Leisure Centre – Repair and maintain Heritage Grandstand	North Perth	Enhanced Environment	Inform adjoining	Renewal	267,370	182,630	-	-	450,000
5	Leisure Centre - Facilities Infrastructure Renewal	Plant renewal program, Plant room risk renewals, Water Circulation Renewal Program, Gym and group fitness change room upgrade, energy efficiency renewal program.	North Perth	Enhanced Environment	Inform adjoining	Renewal	-	546,000	-	-	546,000
		Major Plant HVAC renewal	North Perth	Enhanced Environment	Inform adjoining	Renewal / Upgrade	-	-	316,000	-	316,000
		Flooring renewal	North Perth	Enhanced Environment	Inform adjoining	Renewal	-	-	50,000	-	50,000
7	Roofing Renewal Program	Schedule of works pending ongoing Asset Data collection.	All	Thriving Places	Inform affected	Renewal	-	-	180,000	60,000	240,000
		Mt Hawthorn Community Centre	Mt Hawthorn	Enhanced Environment	Consult	New	8,732	-	-	-	8,732
		Vincent Community Centre	Leederville	Enhanced Environment	Consult	New	20,150	-	-	-	20,150
9	Solar Photovoltaic System Installation	Britannia Reserve Pavilion	Leederville	Enhanced Environment	Consult	New	8,900	-	-	-	8,900
	System Installation	Loftus Recreation Centre, 99 Loftus Street, Leederville (Leased by Belgravia / WA Gymnastics)	Leederville	Enhanced Environment	Consult	New	-	109,400	-	-	109,400
		62 Frame Court, Leederville (Leased by YMCA Headquarters Youth Recreation)	Leederville	Enhanced Environment	Consult	New	-	29,900	-	-	29,900

Line	Title of Works	Description of Works	Suburb	SCP	Community	Expenditure Type		Budget Subm	ission Year		4Yr Capex Total
No.				Alignment	Engagement		21/22	22/23	23/24	24/25	Total
		Leederville Childcare Centre, 99 Loftus Street, Leederville	Leederville	Enhanced Environment	Consult	New	-	20,150	-	-	20,150
		66 Harold Street, Mt Lawley (Leased by Forrest Park Croquet Club)	Mt Lawley	Enhanced Environment	Consult	New	-	8,850	-	-	8,850
9	Solar Photovoltaic System Installation	286-288 Beaufort Street, Perth (Leased by ASSeTTS)	Mt Lawley	Enhanced Environment	Consult	New	-	20,800	-	-	20,800
		176 Fitzgerald Street, Perth (Leased by Robertson Park Tennis Centre)	Perth	Enhanced Environment	Consult	New	-	29,900	-	-	29,900
		Solar PV Installation Program - locations to be confirmed	All	Enhanced Environment	Consult	New	-		152,000	-	152,000
		Upgrade Library counter to enhance customer service delivery	Leederville	Enhanced Environment	N/A	Upgrade	48,500	-	-	-	48,500
		Roofing Renewal-Loton Park Tennis Club Room	Perth	Enhanced Environment	Inform	Renewal	178,400	-	-	-	178,400
		Leederville Oval Stadium - Electrical renewal - 3 boards	Leederville	Enhanced Environment	Inform	Renewal	182,750	-	115,338	-	298,088
		Building Management System software- Admin	Council	Enhanced Environment	N/A	Renewal	120,000	-	-	-	120,000
17	Land and Building Asset Renewal Projects	Litis Stadium, 41 Britannia Road, Leederville - leased areas of Litis Stadium infrastructure works (Leased by Floreat Athena Football Club)	Mt Hawthorn	Enhanced Environment	Consult	Renewal / Upgrade	3,000,000	-	-	-	3,000,000
		413 Bulwer Street, West Perth - Replacement of shed (Leased by Volleyball WA)	West Perth	Enhanced Environment	Consult	Renewal	50,000	-	-	-	50,000
		Works Depot - Non fixed assets renewals	Council	Enhanced Environment	N/A	Renewal	95,000	35,000	205,000	5,000	340,000
		Lease Property Non Scheduled Renewal	Leederville	Innovative and Accountable	Inform	Renewal / Upgrade	50,000	-	-	250,000	300,000
		Loftus Child Health, 99 Loftus Street, Leederville - leasing requirements (Leased by Child and Adolescent Health Service)	Leederville	Innovative and Accountable	Inform	Renewal	20,000	-	-	20,000	40,000

Item 11.5- Attachment 1

Line	Title of Works	Description of Works	Suburb	SCP	Community	Expenditure		Budget Subm	ssion Year		4Yr Capex
No.	11110 01 1101110		042412	Alignment	Engagement	Туре	21/22	22/23	23/24	24/25	Total
		Loftus Recreation Centre, 99 Loftus Street, Leederville - ventilation installation (Leased by Belgravia)	Leederville	Innovative and Accountable	Inform	Renewal	20,000	-	-	-	20,000
		North Perth Main Town Hall - Kitchen and toilet renewal	North Perth	Innovative and Accountable	Inform	Renewal / Upgrade	180,000	60,000	-	100,000	340,000
		North Perth Lesser Town Hall - Kitchen and toilet renewal	North Perth	Innovative and Accountable	Inform	Renewal	120,000	25,000	-	100,000	245,000
		Library Renewals	Leederville	Innovative and Accountable	Inform	Renewal / Upgrade	80,000	-	135,000	85,000	300,000
		62 Frame Court, Leederville - Skate Park Renewals (Leased by YMCA Headquarters Youth Recreation)	Leederville	Innovative and Accountable	Involve	New / Renewal	-	200,000	-	-	200,000
17	Land and Building Asset Renewal	Menzies Park Pavilion & Ablutions	Mt Hawthorn	Innovative and Accountable	Consult	Renewal / Upgrade	330,000	-	-	-	330,000
	Asset Renewal Projects	Leederville Tennis Club - fencing upgrade	Leederville	Thriving Places	Inform	Upgrade	75,000	-	-	-	75,000
		Administration Centre Renewals - First Floor	Council	Innovative and Accountable	N/A	Renewal	-	200,000	50,000	50,000	300,000
		286-288 Beaufort Street, Perth - Lease renewals (Leased by ASSeTTS)	Mt Lawley	Innovative and Accountable	Inform	Renewal	-	40,000	-	-	40,000
		North Perth Child Health Clinic, 22 View Street, North Perth - fit out renewal (Leased by Dept. of Health)	North Perth	Innovative and Accountable	Inform	Renewal	-			20,000	20,000
		Hyde Park Gazebo (2)	Mt Lawley	Innovative and Accountable	Inform	Renewal	-	-	-	50,000	50,000
		Loftus Recreation Centre, 99 Loftus Street, Leederville (Leased by Gymnastics WA)	Leederville	Innovative and Accountable	Inform	Renewal	-	-	-	15,000	15,000
18	Miscellaneous Assets Renewal (City Buildings)	This funding is required as a result of ongoing Asset Data Collection that identifies building components that are nearing end of life and may become a risk.	All	Thriving Places	Inform	Renewal	100,000	50,000	1,085,000	1,800,000	3,035,000

Item 11.5- Attachment 1

Line	Title of Works	Description of Works	Suburb	SCP	Community	Expenditure		Budget Submi	ssion Year		4Yr Capex
No.		20001141101110		Alignment	Engagement	Туре	21/22	22/23	23/24	24/25	Total
19	246 Vincent Street, Leederville - DLGSC (Department of Local Government, Sport	LED lighting upgrade/renewal. Modernisation of elevator façade fit-out.	Leederville	Enhanced Environment	Inform	Renewal	225,000	-	-	-	225,000
	and Cultural Industries) - Lease Obligation Renewal Commitments	Lift renewal and non-fixed assets renewal	All	Enhanced Environment	Inform	Renewal	-	10,000	160,000	10,000	180,000
		246 Vincent Street, Leederville - DLGSC (Department of Local Government, Sport and Cultural Industries)	Leederville	Thriving Places	Inform	Renewal	305,000	-	-	-	305,000
	Air Conditioning &	244 Vincent Street, Leederville - Administration and Civic Centre	Leederville	Thriving Places	Inform	Renewal	344,000	-	-	-	344,000
21		Vincent Community Centre - 99 Loftus Street, Leederville	Leederville	Thriving Places	Inform	Renewal	170,000	-	-	-	170,000
	HVAC Renewal	Miscellaneous Air Conditioner Renewal Program	Various	Thriving Places	Inform	Renewal	50,000	50,000	220,000	250,000	570,000
		246 Vincent Street, Leederville - DLGSC (Department of Local Government, Sport and Cultural Industries)	Leederville	Thriving Places	Inform	Renewal	-	150,000	-	-	150,000
		99 Loftus Street, Leederville, Library and Local History Centre	Leederville	Thriving Places	Inform	Renewal	-	120,000	-	-	120,000
21	Air Conditioning & HVAC Renewal	Loftus Recreation Centre, 99 Loftus Street, Leederville (Leased by Gymnastics WA)	Leederville	Thriving Places	Inform	Renewal	-	15,000	-	-	15,000
	HVAC Renewal	Mount Hawthorn Community Centre	Mt Hawthorn	Thriving Places	Inform	Renewal	-	-	100,000		100,000
22	Water and Energy Efficiency Initiatives	Schedule to be advised. Program for outer years to be advised at the commencement of each year.	All	Enhanced Environment	Inform	Renewal	75,000	100,000	100,000	58,900	333,900

Line				SCP	Community	Expenditure		Budget Submi	ssion Year		4Yr Capex
No.	Title of Works	Description of Works	Suburb	Alignment	Engagement	Туре	21/22	22/23	23/24	24/25	Total
		Leederville Town Centre - The Avenue Car Park / Frame Court	Leederville	Innovative and Accountable	Inform	Renewal / Upgrade	-	265,000	-	-	265,000
		Hyde Park West	Leederville	Innovative and Accountable	Inform	Renewal / Upgrade	220,000	-	-	50,000	270,000
		Banks Reserve modus toilet fit out renewal	Mt Lawley	Innovative and Accountable	Inform	Renewal	-	-	-	15,000	15,000
36	Public Toilet Renewal	Robertson Park public toilet	West Perth	Enhanced Environment	Inform	New	-	-	50,000	-	50,000
	Program	Braithwaite Park	Mt Hawthorn	Innovative and Accountable	Inform	Renewal	-	-	-	40,000	40,000
		Britannia Road Pavilion toilets	Leederville	Innovative and Accountable	Inform	Renewal	-	-	-	115,000	115,000
		Charles Veryard Reserve Clubrooms toilets	North Perth	Innovative and Accountable	Inform	Renewal	-	-	-	45,000	45,000
		Program for outer years to be advised at the commencement of each year.	All	Thriving Places	Inform	Renewal	-	380,000	300,000	-	680,000
	Concessor Lighting	Leederville Oval Stadium - Light posts renewal	Leederville	Innovative and Accountable	Inform	Renewal / Upgrade	1,100,000	-	-	-	1,100,000
37	Sports Lighting Renewal Program	Forrest Park Croquet Club	Mt Lawley	Innovative and Accountable	Inform	Renewal	16,450	-	-	-	16,450
		Charles Veryard Reserve - Flood Lighting	North Perth	Thriving Places	Inform	Upgrade	100,000	-	-	-	100,000
38	Street Lighting Upgrade Program	Is intended to progressively replace/upgrade the existing lights to current standards.		Thriving Places	Inform	Renewal	55,000	60,000	60,000	60,000	235,000
44	Banks Reserve Master Plan Implementation	Banks Reserve Plaza and Amenities	Mt Lawley	Enhanced Environment	Inform	New	-	800,000	-	-	800,000

Transport, Parks and Infrastructure Assets

Line				SCP	Community	Expenditure		Budget Sub	mission Year		4Yr Capex
No.	Title of works	Description of works	Suburb	Alignment	Engagement	Туре	21/22	22/23	23/24	24/25	Total
1	Bus Shelter Replacement and Renewal Program	The City has a network of 94 Bus Shelters of which 50 are advertising shelters from which the City derives income. The remaining 44 are maintained by the City and this program is intended to renew the shelters to an appropriate standard.	All	Connected Community	Inform adjoining	Renewal / Upgrade	30,000	30,000	40,000	40,000	140,000
3	Footpath Upgrade and Renewal Program	Replacement schedule of the Footpath Upgrade and Renewal Program will continue to be assessed annually and dependant upon future budget allocations.	All	Accessible City	Inform adjoining	Renewal	446,309	594,967	604,473	447,545	2,093,294
		Britannia Reserve Main Drain Renewal, Stages 1 & 2	Leederville	Enhanced Environment	Inform adjoining	Renewal	143,635	-	-	-	143,635
4	Gully Soak-well and Minor Drainage Improvement	Minor Drainage Improvement Program (annual)	All	Enhanced Environment	Inform adjoining	Renewal	50,000	60,000	70,000	120,000	300,000
	Program	Gully Soak-well Program – Developed in conjunction with the Road Resurfacing Programs	All	Enhanced Environment	Inform adjoining	Upgrade	60,000	60,000	60,000	60,000	240,000
6	Rights of Way Rehabilitation Program	Annual review based upon the most recent condition assessment survey	All	Connected Community	Inform adjoining	Renewal	100,000	120,000	140,000	140,000	500,000
8	Three Bin Food Organics Garden Organics Collection System	Delivery of a three bin FOGO collection service to approximately 16,500 households	All	Enhanced Environment	Inform adjoining	New / Renewal	1,378,556	-	-	-	1,378,556
		TravelSmart Actions	All	Accessible City	Inform or Consult with schools	New / Renewal	10,500	10,500	10,500	10,500	42,000
10	Bicycle Network	Construct Norfolk St N/S Route Stage 1 Design Glendalough to Eucla Commence development of new Plan	North Perth Mt Hawthorn	Accessible City	Consult	New	383,635	-	-	-	383,635
		Bike Network Plan - Construct Glendalough to Eucla	North Perth Mt Hawthorn	Accessible City	Consult	Upgrade	-	180,000	-	-	180,000

Line				SCP	Community	Expenditure		Budget Sub	mission Year		4Yr Capex
No.	Title of Works	Description of Works	Suburb	Alignment	Engagement	Туре	21/22	22/23	23/24	24/25	Total
		State Black Spot									
		Intersection of Bulwer and Stirling St, Perth	Perth	Accessible City	Inform	Upgrade	31,987	63,973	-	-	95,960
		Intersection of Green, Tyler & Merredin St, Mt Hawthorn/Joondanna	Mt Hawthorn	Accessible City	Inform	Upgrade	30,000	-	-	-	30,000
		Intersection of Loftus and Vincent Streets, West Perth/Leederville	Leederville	Accessible City	Inform	Upgrade	81,756	163,514	-	-	245,270
		Grosvenor Road - Install half seaguil islands on Grosvenor Rd to ban through and right turn movements from Grosvenor Rd to Fitzgerald St	Mt Lawley	Accessible City	Inform	Upgrade	100,000	-	-	-	100,000
		Leederville Parade - Vincent Street to Loftus Street	Leederville	Accessible City	Inform	Upgrade	200,000	-	-	-	200,000
		State Black Spot Projects to be scheduled at the commencement of each year	All	Accessible City	N/A	Upgrade		250,000	250,000	250,000	750,000
		MRRG									
		Oxford Street - Leederville Parade to Vincent Street	Leederville	Accessible City	Inform	Renewal	118,376	-	-	-	118,376
		Loftus Street - North bound lanes Vincent Street to Bourke Street	Leederville	Accessible City	Inform	Renewal	157,528	-	-	-	157,528
11	Road Maintenance Programs	Loftus Street - South bound lanes Vincent Street to Bourke Street	Leederville	Accessible City	Inform	Renewal	149,145	-	-	-	149,145
		Bourke Street - Charles Street to Loftus Street	North Perth	Accessible City	Inform	Renewal	173,745	-	-	-	173,745
		Carr Street - Fitzgerald Street to Charles Street	West Perth	Accessible City	Inform	Renewal	110,518	-	-	-	110,518
		Fitzgerald Street - Central lanes Burt Street to Walcott Street	North Perth	Accessible City	Inform	Renewal	211,842	-	-	-	211,842
		Walcott Street - North-west bound lanes William Street to Beaufort Street	Perth	Accessible City	Inform	Renewal	162,281	-	-	-	162,281
		Newcastle Street - Eastbound lane Money Street to Beaufort Street	Perth	Accessible City	Inform	Renewal	77,271	-	-	-	77,271
		Local Road Program Resurfacing									
		Lake Street - Bulwer Street to Brisbane Street	Perth	Accessible City	Inform	Renewal /Upgrade	110,307	-	-	-	110,307
		Lake Street - Stuart Street to Newcastle Street	Perth	Accessible City	Inform	Renewal /Upgrade	116,615	-	-	-	116,615
		Glyde Street - Coogee Street to Matlock Street	Mt Hawthorn	Accessible City	Inform	Renewal /Upgrade	45,562	-	-	-	45,562

Line	Title of Works	Description of Works	Suburb	SCP	Community	Expenditure		Budget Sul	omission Year		4Yr Capex
No.	Title Of WORKS	Description of Works	Subuib	Alignment	Engagement	Туре	21/22	22/23	23/24	24/25	Total
		Local Road Program Resurfacing									
		Richmond Street - Scott Street to Oxford Street	Leederville	Accessible City	Inform	Renewal /Upgrade	62,141	-	-	-	62,141
		Eton Street - Gill Street to Ellesmere Street	North Perth	Accessible City	Inform	Renewal /Upgrade	132,596	-	-	-	132,596
		Grosvenor Road - Ethel Street to Fitzgerald Street	North Perth	Accessible City	Inform	Renewal / Upgrade	73,279	-	-	-	73,279
		Lawley Street - Fitzgerald Street to R.O.W	West Perth	Accessible City	Inform	Renewal / Upgrade	21,734	-	-	-	21,734
		Richmond Street - Leicester Street to Cul- de-sac	Leederville	Accessible City	Inform	Renewal / Upgrade	37,429	-	-	-	37,429
		Britannia Road - Federation Street to Kalgoorlie Street	Leederville	Accessible City	Inform	Renewal / Upgrade	96,305	-	-	-	96,305
		Bouverie Place - Federation Street to Kalgoorlie Street	Mt Hawthorn	Accessible City	Inform	Renewal / Upgrade	86,953	-		-	86,953
		Ashby Street - Egina Street to East Street	Mt Hawthorn	Accessible City	Inform	Renewal / Upgrade	100,341	_	_		100,341
		Ashby Street - Kalgoorlie Street to Egina Street	Mt Hawthorn	Accessible City	Inform	Renewal / Upgrade	105,907	-	-	-	105,907
11	Road Maintenance Programs	Ashby Street - Kalgoorlie Street to Egina Street	Mt Hawthorn	Accessible City	Inform	Renewal / Upgrade	53,984	-	-	-	53,984
		Ashby Street - Flinders Street to Coogee Street	Mt Hawthorn	Accessible City	Inform	Renewal / Upgrade	53,984	-	-	-	53,984
		Local Road Program Crack Seal									
		Thompson Street - Barnet Street to Loftus Street	Leederville	Accessible City	Inform	Renewal / Upgrade	2,500	-	-	-	2,500
		Bruce Street - Barnet Street to Loftus Street	Leederville	Accessible City	Inform	Renewal / Upgrade	2,500	-	-	-	2,500
		Egina Street - Berryman Street to Anzac Road	North Perth	Accessible City	Inform	Renewal / Upgrade	5,000	-	-	-	5,000
		Egina Street - Tasman Street to Berryman Street	North Perth	Accessible City	Inform	Renewal / Upgrade	5,000	-	-	-	5,000
		Roads to Recovery									
		Tennyson Street - Loftus Street to Shakespeare Street	Leederville	Accessible City	Inform	Renewal / Upgrade	200,377	-	-	-	200,377
		Glyde Street - Matlock St to Coogee St	Mt Hawthorn	Accessible City	Inform	Renewal	33,363	-	-	-	33,363
		Ellesmere Street - Shakespeare St to London St	All	Accessible City	Inform	Renewal	90,170	-	-	-	90,170
	Fi y	Road Maintenance Program for outer years to be advised at the commencement of each year	All	Accessible City	N/A	Renewal	-	2,988,016	3,208,218	3,295,690	9,491,924

Line	Tale of 18/2 also	Description of Works	Outunt	SCP	Community	Expenditure		Budget Subr	nission Year		4Yr Capex
No.	Title of Works	Description of Works	Suburb	Alignment	Engagement	Туре	21/22	22/23	23/24	24/25	Total
12	Parks Signage Program	Implementation and renewal of parks signage	All	Accessible City	N/A	Renewal	20,000	20,000	20,000	20,000	80,000
		Minor Traffic Management Improvements Program	All	Accessible City	Consult	Renewal	80,000	100,000	100,000	220,000	500,000
		Alma/Claverton Local Area Traffic Management	North Perth	Accessible City	Inform	Renewal	48,955	-	-	-	48,955
13	Traffic Management Improvements	Harold and Lord Streets Intersection	Mt Lawley	Accessible City	Inform	Renewal	26,000	-	-	-	26,000
		Signalised Pedestrian Crossing Brady & Purslowe Streets	Mt Hawthorn	Accessible City	Inform	Upgrade	-	250,000	-	-	250,000
		Signalised Pedestrian Crossing William & Lincoln Streets	Mt Lawley	Accessible City	Inform	Upgrade	-	-	-	350,000	350,000
	Car Parking	Loftus Centre Carpark and general maintenance of other City's carparks	All	Accessible City	Inform	Renewal	330,300	-	-	-	330,300
14	Upgrade/Renewal Program	Program for outer years to be advised at the commencement of each year	All	Accessible City	N/A	Renewal	-	1,107,520	726,800	522,650	2,356,970
	Streetscape	Angove St and Fitzgerald St	North Perth	Thriving Places	Inform	Renewal	10,000	-	-	-	10,000
15	Improvements Program	Schedule being prepared. Program for outer years to be advised at the commencement of each year.	All	Thriving Places	Inform	Upgrade	35,000	35,000	35,000	35,000	140,000
16	Accessible City Strategy Implementation	Precinct Parking Management and Electric Vehicle Parking Bays	All	Enhanced Environment	TBD	New	205,000	305,000	305,000	305,000	1,120,000
		Leederville Parade	North Perth	Enhanced Environment	N/A	New	200,000	-	-	-	200,000
		Drummond Place	West Perth	Enhanced Environment	N/A	New	10,000	-	-	-	10,000
		Old Aberdeen Place	West Perth	Enhanced Environment	N/A	New	10,000	-	-	-	10,000
20	Parks Greening Plan Program	Stirling Street	Perth	Enhanced Environment	N/A	New	30,000	-	-	-	30,000
		Edward Street	Perth	Enhanced Environment	N/A	New	20,000	-	-	-	20,000
		Dunedin Street Car Park	Mt Hawthorn	Enhanced Environment	N/A	New	15,000	-	-	-	15,000
		Flinders Street Car Park	Mt Hawthorn	Enhanced Environment	N/A	New	15,000	-	-	-	15,000

Line	Title of Works	Description of Works	Suburb	SCP	Community	Expenditure		Budget Sub	mission Year		4Yr Capex
No.	Title Of WORKS	Description of Works	Subuib	Alignment	Engagement	Туре	21/22	22/23	23/24	24/25	Total
		Robertson Park	Perth	Enhanced Environment	N/A	New / Upgrade	-		130,000	-	130,000
		The Avenue Car Park	Leederville	Enhanced Environment	N/A	New	-	55,000	-	-	55,000
		Little Russell Street	North Perth	Enhanced Environment	N/A	New	-	5,000	-	-	5,000
		Beaufort Street Median	Mt Lawley	Enhanced Environment	N/A	New	-	40,000	-	-	40,000
20	Parks Greening Plan Program	Vincent Street Median	Leederville	Enhanced Environment	N/A	New	-	30,000	-	-	30,000
		Oxford Street Median Planting	Leederville	Enhanced Environment	N/A	New	-	20,000	-	-	20,000
		Auckland Street	North Perth	Enhanced Environment	N/A	New	-	40,000	-	-	40,000
		Scott Street	Leederville	Enhanced Environment	N/A	New	-	20,000	-	-	20,000
		Locations to be determined based on re- assessment of Street Tree masterplan	All	Enhanced Environment	N/A	New	-	60,000	300,000	300,000	660,000
23	Public Open Space Strategy Implementation Plan	Implement key outcomes upon completion of the Public Open Space Strategy, funding for out years to be confirmed subject to scope and prioritisation.	All	Enhanced Environment	ТВА	New / Upgrade	50,000	-	-	-	50,000
		Birdwood Square basketball courts with skate elements	Perth	Enhanced Environment	ТВА	New	-	-	250,000	-	250,000
24	Laneway Lighting Program	The City will endeavour to assist residents with problematic laneways that are subjected to anti-social/graffiti activity, by installation of lighting to deter such activity	All	Enhanced Environment	Inform	New	20,000	20,000	20,000	20,000	80,000
25	Haynes Street Reserve Development Plan Implementation	Haynes Street Reserve Development Plan Implementation Stages 1 & 2	North Perth	Thriving Places	Inform	New	340,000	-	160,000	-	500,000
26	Mary Street Piazza	Festoon Light Improvements	Mt Lawley	Connected Community	TBA	New	20,000	-	-	-	20,000
		Road Reserves	All	Enhanced Environment	N/A	Renewal	-	-	10,000	3,000	13,000
27	Parks Eco-Zoning	Monmouth Street	Mt Lawley	Enhanced Environment	N/A	Renewal	10,000	-	-	-	10,000
	Program	Edinboro Street Reserve	North Perth	Enhanced Environment	N/A	Renewal	20,000	-	-	-	20,000
		Charles Veryard Reserve	North Perth	Enhanced Environment	N/A	Renewal	-	30,000	-	-	30,000

Line				SCP	Community	Expenditure		Budget Sub	mission Year		4Yr Capex
No.	Title of Works	Description of Works	Suburb	Alignment	Engagement	Туре	21/22	22/23	23/24	24/25	Total
		Blackford Street Reserve	Mt Lawley	Enhanced Environment	N/A	Renewal	-	-	10,000	-	10,000
27	Parks Eco-Zoning	Jack Marks Reserve	Perth	Enhanced Environment	N/A	Renewal	-	-	10,000	-	10,000
21	Program	Leake / Alma St Reserve	North Perth	Enhanced Environment	N/A	Renewal	-	-	-	7,000	7,000
		Bourke Street Reserve	North Perth	Enhanced Environment	Inform	Renewal	-	-	-	20,000	20,000
		Britannia Reserve - renew groundwater bore (south) No.40.	Leederville	Enhanced Environment	N/A	Renewal	-	•	45,000	-	45,000
		Menzies Park - Replace Irrigation System	Mt Hawthorn	Enhanced Environment	Inform	Renewal	180,000	-	-	-	180,000
		Weld Square - Renew electrical cubicle and Upgrade in ground reticulation system/electrical cubicle	Perth	Enhanced Environment	Inform	Renewal	15,000	-	-	115,000	130,000
		Ellesmere Street Reserve - Renew Groundwater Bore & electrical cubicle	North Perth	Enhanced Environment	N/A	Renewal	-	45,000	-	15,000	60,000
		Les Lilleyman Reserve - Replace Irrigation System	North Perth	Enhanced Environment	N/A	Renewal	-	200,000	-		200,000
		Birdwood Square - Renew Groundwater Bore	Perth	Enhanced Environment	N/A	Renewal	-	45,000	-	125,000	170,000
		Hyde Park - Renew Groundwater Bores No. 29 & 36	Mt Lawley	Enhanced Environment	N/A	Renewal	-	90,000	-	-	90,000
28	Parks Irrigation Upgrade & Renewal	Robertson Park - Renew Groundwater Bore No. 24	Perth	Enhanced Environment	N/A	Renewal	-	15,000	-	-	15,000
20	Program Renewal	Brigatti Gardens - Renew electrical cubicle	Highgate	Enhanced Environment	N/A	Renewal	-	15,000	-	-	15,000
		Gladstone Street Reserve - Renew electrical cubicle	Perth	Enhanced Environment	N/A	Renewal	-	15,000	-	-	15,000
		Road Reserves Miscellaneous Pumps & Irrigation	All	Enhanced Environment	N/A	Renewal	-	120,000	-	-	120,000
		Charles Veryard - Replace Irrigation System	North Perth	Enhanced Environment	N/A	Renewal	-	-	250,000	-	250,000
		Forrest Park - Renew Groundwater Bore	Mt Lawley	Enhanced Environment	N/A	Renewal	-	•	45,000	-	45,000
		Keith Frame Reserve - Renew ground irrigation system and electrical cubicle	Leederville	Enhanced Environment	N/A	Renewal	•	-	100,000	•	100,000
		Blackford Street Reserve - Renew in ground irrigation system	Mt Hawthorn	Enhanced Environment	N/A	Renewal	•	•	60,000	•	60,000
		Beatty Park Reserve - Upgrade in ground reticulation system	North Perth	Enhanced Environment	N/A	Renewal	•	-		150,000	150,000

Line	Title of Montes	Bi-di	Outunt	SCP	Community	Expenditure		Budget Subr	mission Year		4Yr Capex
No.	Title of Works	Description of Works	Suburb	Alignment	Engagement	Туре	21/22	22/23	23/24	24/25	Total
	Parks Irrigation	Brentham Street Reserve - renew electrical cubicle	Leederville	Enhanced Environment	N/A	Renewal	-	-	-	15,000	15,000
28	Upgrade & Renewal Program	Axford Park - Renew in ground irrigation system and electrical cubicle	Mt Hawthorn	Enhanced Environment	N/A	Renewal	-	-	-	80,000	80,000
		Oxford Street Reserve - Renew bore	Leederville	Enhanced Environment	N/A	Renewal	-	-	-	45,000	45,000
		Brittania Reserve – Floodlight Repair	Leederville	Enhanced Environment	N/A	Renewal	741,444	-	•	-	741,444
		Norwood Park - replace electric BBQ (double)	Perth	Enhanced Environment	N/A	Renewal	15,000	-	-	-	15,000
		Banks Reserve Masterplan - Infrastructure Improvements (benches/seating)	Mt Lawley	Enhanced Environment	N/A	New	40,000	-	-	-	40,000
		Hyde Park – replace electric BBQ (double)	Mt Lawley	Enhanced Environment	N/A	Renewal	-	15,000	15,000	15,000	45,000
		Beatty Park – replace goalposts	Leederville	Enhanced Environment	N/A	Renewal	-	15,000	-	-	15,000
29	Parks Infrastructure Upgrade & Renewal	Woodville Reserve - replace electric BBQ (single)	Mt Hawthorn	Enhanced Environment	N/A	Renewal	-	7,500	-	-	7,500
25	Program Renewal	Hyde Street Reserve – replace gazebo	Mt Lawley	Enhanced Environment	N/A	Renewal	-	10,000	-	-	10,000
		Weld Square – replace basketball, back boards	Perth	Enhanced Environment	N/A	Renewal	-	10,000	10,000	-	20,000
		Road Reserves - furniture renewal	All	Enhanced Environment	N/A	Renewal	-	30,000	-	-	30,000
		Axford Park – replace flag poles	Mt Hawthorn	Enhanced Environment	N/A	Renewal	-	-	8,000	-	8,000
		Banks Reserve - replace BBQ	Mt Lawley	Enhanced Environment	N/A	Renewal	-	-	15,000	-	15,000
		Mt Hawthorn - Junior skating facilities	Mt Hawthorn	Enhanced Environment	N/A	New	-	-	-	206,700	206,700
		Robertson Park renew BBQ	Perth	Enhanced Environment	N/A	Renewal	-	-	-	15,000	15,000

Line	The of Wester	December of Wester	Ourbreat	SCP	Community	Expenditure		Budget Sub	mission Year		4Yr Capex
No.	Title of Works	Description of Works	Suburb	Alignment	Engagement	Туре	21/22	22/23	23/24	24/25	Total
		Auckland/Hobart Street Reserve – replacement perimeter fencing	North Perth	Enhanced Environment	Inform	Renewal	20,000	•	-	·	20,000
		Forrest Park - replacement of fencing	Mt Lawley	Enhanced Environment	N/A	Renewal	•	60,000	-		60,000
		Multicultural Garden & Children's Playground – replacement perimeter fencing (deferred)	North Perth	Enhanced Environment	N/A	Renewal	-	-	60,000	-	60,000
		Braithwaite Park - replacement of perimeter fencing (part only)	Mt Hawthorn	Enhanced Environment	N/A	Renewal	-	-	32,000	-	32,000
30	Parks Fencing	Edinboro Street Reserve - Replace perimeter fencing	Mt Hawthorn	Enhanced Environment	N/A	Renewal	-	•	20,000	-	20,000
	Renewal Program	Ellesmere Street Reserve - Replace perimeter fencing	Mt Hawthorn	Enhanced Environment	N/A	Renewal	-	•	24,000	-	24,000
		Royal Park - replace volleyball court fencing	West Perth	Enhanced Environment	N/A	Renewal	-	•	30,000	-	30,000
		Shakespeare Street Reserve - Replace perimeter fencing	Mt Hawthorn	Enhanced Environment	N/A	Renewal	-	•	22,000	-	22,000
		Kyilla Park - Renew Fencing	North Perth	Enhanced Environment	N/A	Renewal	-	•	50,000	-	50,000
		Blackford Street Reserve - renew fencing	Mt Hawthorn	Enhanced Environment	N/A	Renewal	-	•	•	20,000	20,000
	Parks Lighting	Hyde Park - upgrade of path lighting	Mt Lawley	Enhanced Environment	N/A	Renewal	90,000	-	-	-	90,000
31	Renewal Program	Brentham Street Reserve - Install lighting adjacent to pathway	Mt Hawthorn	Enhanced Environment	N/A	Renewal	-	70,000	-	-	70,000
		Hyde Park re-asphalt Pathways	Mt Lawley	Enhanced Environment	Inform	Renewal	100,000	-	-	100,000	200,000
		Venables Park re-asphalt Pathways	Leederville	Enhanced Environment	N/A	Renewal	-	50,000	-	-	50,000
		Stuart Street re-asphalt Pathways	Perth	Enhanced Environment	N/A	Renewal	-	-	20,000	-	20,000
		Smiths Lake re-asphalt Pathways	North Perth	Enhanced Environment	N/A	Renewal	-	-	35,000	-	35,000
32	Parks Pathways Renewal Program	Banks Reserve - re-asphalt pathways	Mt Lawley	Enhanced Environment	N/A	Renewal	-	-	100,000	-	100,000
		Redfern/Norham Street Reserve	North Perth	Enhanced Environment	N/A	Renewal	-	-	5,000	-	5,000
		Tony Di Scerni Pathway	Mt Lawley	Enhanced Environment	N/A	Renewal	-	-	100,000	-	100,000
		Forrest Park re-asphalt Pathways	Mt Lawley	Enhanced Environment	N/A	Renewal	-	-	-	100,000	100,000
		Robertson Park - Re-asphalt bitumen path network		Enhanced Environment	N/A	Renewal	-	-	50,000	-	50,000

Line	Title of works	Description of works	Suburb	SCP	Community	Expenditure		Budget Subr	mission Year		4Yr Capex
No.	Title Of WORKS	Description of works	Subuib	Alignment	Engagement	Туре	21/22	22/23	23/24	24/25	Total
		Menzies Park – replace exercise equipment	Mt Hawthorn	Enhanced Environment	Consult	Renewal	60,000	-	-		60,000
		Forrest Park - replace exercise equipment (deferred from 2019/20)	Mt Lawley	Enhanced Environment	N/A	Renewal	60,000	•	•	-	60,000
		Charles Veryard Reserve - Replace playground softfall and exercise equipment	North Perth	Enhanced Environment	Inform	Renewal	45,000	-	-	60,000	105,000
		Les Lilleyman – Playground and softfall replacement	North Perth	Enhanced Environment	Inform	Renewal	115,000	-	-	-	115,000
		Tolcon Place Reserve - replace playground soft fall	Mt Lawley	Enhanced Environment	Inform	Renewal	20,000	-	-	•	20,000
		Gladstone Street Reserve - upgrade & replace playground equipment	Perth	Enhanced Environment	Consult	Renewal	105,000	-	-	•	105,000
		Britannia Reserve - shade sail replacement (south)	Leederville	Enhanced Environment	Inform	Renewal	18,000	-	-	•	18,000
		Cricket Wicket Renewal Program	All	Enhanced Environment	Inform	Renewal	25,000		25,000	-	50,000
		Kyilla Park – replace playground shade sails	North Perth	Enhanced Environment	N/A	Renewal	-	12,000	-	-	12,000
	Parks Playground / Exercise Equipment	Menzies Park – replace playground shade sails	Mt Hawthorn	Enhanced Environment	N/A	Renewal	-	18,000	-	•	18,000
33	Upgrade & Renewal Program	Ellesmere Street Reserve – replace playground shade sails	Mt Hawthorn	Enhanced Environment	N/A	Renewal	-	18,000	-	•	18,000
		Hyde Park – replace water playground shade sails	Perth	Enhanced Environment	N/A	Renewal	-	40,000	-	-	40,000
		Braithwaite Park – replace various wooden nature play elements and renewal of BBQ	Mt Hawthorn	Enhanced Environment	N/A	Renewal	-	50,000	-	15,000	65,000
		Ellesmere Street Reserve – replace playground soft fall	North Perth	Enhanced Environment	N/A	Renewal	-	80,000	-	•	80,000
		Auckland/Hobart Street Reserve - playground upgrade	North Perth	Enhanced Environment	N/A	Renewal	•	130,000	•	•	130,000
		Ivy Park - upgrade & replace playground equipment	West Perth	Enhanced Environment	N/A	Renewal	-	80,000	-	-	80,000
		Britannia Reserve - replace exercise equipment and BBQ	Leederville	Enhanced Environment	N/A	Renewal	-	60,000	-	15,000	75,000
		Britannia Reserve - replace playground soft fall (north)	Leederville	Enhanced Environment	N/A	Renewal	-	40,000	-	-	40,000
		Menzies Park- replace playground soft fall	Mt Hawthorn	Enhanced Environment	N/A	Renewal	-	50,000	-	-	50,000
		Robertson Park - replace exercise equipment	Perth	Enhanced Environment	N/A	Renewal	-		60,000	-	60,000

Line	Title of works	Description of works	Suburb	SCP	Community	Expenditure		Budget Sub	mission Year		4Yr Capex
No.	Title of works	bescription of works	Subuib	Alignment	Engagement	Туре	21/22	22/23	23/24	24/25	Total
		Redfern/Norham Street Reserve playground/softfall upgrade	North Perth	Enhanced Environment	N/A	Renewal		95,000			95,000
		Lynton Street Reserve - upgrade & replace playground equipment	Mt Hawthorn	Enhanced Environment	N/A	Renewal		80,000			80,000
		Ellesmere/Matlock Street Reserve - replace playground soft all	North Perth	Enhanced Environment	N/A	Renewal			10,000		10,000
	Parks Playground / Exercise Equipment	Birdwood Square - replacement of equipment and playground soft fall	Perth	Enhanced Environment	N/A	Renewal			100,000		100,000
33	Upgrade & Renewal Program	Brigatti Gardens - Playground and softfall replacement	Leederville	Enhanced Environment	N/A	Renewal			125,000		125,000
		Edinboro Street Reserve - renewal of softfall	Mt Hawthorn	Enhanced Environment	N/A	Renewal				47,000	47,000
		Smiths Lake Resurfacing of boardwalk	North Perth	Enhanced Environment	N/A	Renewal				25,000	25,000
		Streetscapes - furniture renewal	All	Enhanced Environment	N/A	Renewal				100,000	100,000
39	Beaufort Street Art Deco Median Lighting Pole Replacement and LED Lighting	Beaufort Street Art Deco Median Lighting Pole Replacement and LED Lighting	Mt Lawley	Thriving Places Sensitive Design Innovative & Accountable	ТВА	Renewal / Upgrade		220,000			220,000
40	Footpath Lighting Trial - William Street	Implement a trial of lighting solution along portions of William Street Town Centre footpaths where the London Plain trees have created dark areas by blocking the Western Power street lights.	Perth	Accessible City Thriving Places	Inform	New		20,000			20,000
		Refurbishment of Public Netball Courts and Resurfacing of Two Tennis Courts	Perth	Thriving Places	ТВА	New		200,000			200,000
41	Robertson Park Development Plan – Implementation	Draft Renewal of Courts	Perth	Thriving Places	ТВА	New / Renewal / Upgrade		823,000			823,000
		Draft Public Open Space Amenities	Perth	Thriving Places	ТВА	New / Renewal / Upgrade			455,000		455,000
43	COVID-19 Artwork relie	ef project	All	Thriving Places	Inform	Include	374,227				374,227

Item 11.5- Attachment 1

Plant and Fleet Assets

Line	Title of Works	orks Description of Works Suburb SCP Community Alignment Engagement			Community	Expenditure	Budget Submission Year				4Yr Capex Total
No.	Title of Works		Туре	21/22	22/23	23/24	24/25				
		Light Fleet Management Program	Council	Innovative & Accountable	N/A	Renewal	547,500	341,000	553,500	484,000	1,926,000
2	Fleet Management Program	Heavy Fleet Management Program	Council	Innovative & Accountable	N/A	Renewal	890,000	1,905,000	170,000	895,000	3,860,000
		General Fleet Management Program (i.e. mowers, tractors, etc.)	Council	Innovative & Accountable	N/A	Renewal	155,000	110,000	370,000	125,000	760,000
42	Parking Machines Asso	et Replacement Program	All	Accessible City	N/A	New	20,000				20,000

Information Communication Technologies & Equipment Assets

Line	Title of Works	Description of Works	Suburb	SCP	Community	Expenditure		Budget Submission Year			
No.	Title of Works	Description of Works	Suburb	Alignment	Engagement	Туре	21/22	22/23	23/24	24/25	Total
		Lifeguard Tower renewal, Shade Sails, Fire alarm System, Umbrellas, Floor Scrubber and for other minor non fixed assets	North Perth	Enhanced Environment	Inform adjoining	Renewal / Upgrade	132,000				132,000
5	Beatty Park Leisure Centre - Facilities Infrastructure Renewal	Gym equipment - Strength and Group Fitness Equipment Gym equipment - Cardio and Fans	North Perth	Enhanced Environment	Inform adjoining	Renewal	868,366				868,366
		Minor non fixed assets renewal	North Perth	Enhanced Environment	Inform adjoining	Renewal		148,350	60,000	81,200	289,550
34	Enterprise Applications Upgrades	Business system (Civica Authority) expansion and upgrades	Council	Innovative and Accountable	N/A	Renewal	238,080	252,200	252,200	252,200	994,680
35	ICT Renewal Program	ICT infrastructure renewal (switches, UPS, audio visual, network links)	Council	Innovative and Accountable	N/A	Renewal	275,000	65,000	45,000	70,000	455,000



Creative:
We find new and
different approaches
to get better outcomes
for the City and
our community

Courageous:
We understand and
manage the risks in
being clever and
creative but we still
take action

STAY IN TOUCH 🗗 🎯

VINCENT.WA.GOV.AU

This document can be made available in Braille, large print, audio and electronic formats for people with specific requirements. It can also be made available in other languages upon request.

COV0702

Item 11.5- Attachment 1



Maintenance Item	Lessor's obligations	Lessee's obligations
	Statutory/Minimum Level of Service oblig	ations
Emergency exit lighting systems &	Undertake annual inspections of the Premises to	Ensure that any faults or operational issues with the
emergency doors	ensure maintenance and compliance with	emergency/exit lighting systems in the Premises are
	requirements of the Building Code of Australia and	promptly reported to the Lessor.
	Australian Standards.	Reimburse the Lessor for the cost of annual compliance
		inspections.
Fire protection equipment (e.g.	Undertake annual inspections of the Premises to	Ensure that any use or operational issues with the fire
fire extinguishers, hoses, smoke	ensure compliance with FESA and DFES requirements.	protection equipment in the Premises are promptly
alarms)		reported to the Lessor.
		Reimburse the Lessor for the cost of annual compliance
		inspections.
RCD Protections, Tagging Electrical	Ensure that all RCDs are repaired and maintained in	Ensure that all portable plug-in electrical equipment are
Equipment	accordance with the relevant legislation.	regularly inspected (a minimum of once every 12
		calendar months) in accordance with relevant
		legislation. Reimburse the Lessor for the cost of annual
		RCD compliance testing.
Pest Control, vermin control	Undertake annual pest inspections and extermination	Endeavour to keep the Premises free and clear of all
& termites	treatments (if required).	rodents, rats, vermin, insects, birds, animals and other
		pests and report to the Lessor any pest activity or
		required treatment.
		Reimburse the Lessor for the cost of annual pest
		inspection and treatments.
	Premises and security	
Cleaning & cobweb removal	Not any.	Ensure Premises is kept tidy and free of litter, dirt,
		rubbish, cobwebs and broken glass at all times.

Maintenance Item	Lessor's obligations	Lessee's obligations
Malicious damage & break-ins	At request of Lessee, will submit Building Insurance claim on behalf of Lessee.	Responsible for repairs and cleaning of broken glass, windows and doors after an act/incident of malicious damage. Responsible for repairing and replacing any stolen goods or broken fixtures and fittings. Report any incidents of malicious damage or break-ins to the Lessor. Must pay any excess for a Building Insurance claim commenced by the Lessor at the Lessee's request.
Vandalism & graffiti	Upon notification by the Lessee, will remove vandalism & graffiti to the exterior of the Premises. At request of Lessee, will submit Building Insurance claim on behalf of Lessee.	Must remove vandalism & graffiti to the interior of the Premises and repair any damage caused. Must pay any excess for a Building Insurance claim commenced by the Lessor at the Lessee's request.
Security monitoring, equipment and security lights.	Not any.	The Lessee must ensure the Premises is maintained in a secure condition. If any security monitoring, equipment or lighting is in use by the Lessee at the Premises (including any installed by the Lessee), the Lessee must ensure all equipment and lighting is maintained in Good Repair.
Ceiling	Repair any structural damage to ceiling. If damage is caused or contributed to by the Lessee or Lessee's Employees and Visitors, the Lessor may require the Lessee to reimburse it for cost of repairing the damage.	Report any structural damage to the Lessor.

Maintenance Item	Lessor's obligations	Lessee's obligations
Walls	Repair structural damage to load bearing walls. If damage is caused or contributed to by the Lessee or Lessee's Employees and Visitors, the Lessor may require the Lessee to reimburse it for cost of repairing the damage.	Keep clean, dust any cobwebs and report any structural repairs or faults to Lessor.
Window, glass panes, flyscreens, security screens, doors, door handles.	Undertake repairs or replace items as require. If the damage or disrepair is caused by the Lessee's use of the Premises, the Lessor may recover its costs, for the repair or replacement, from the Lessee.	Keep items clean, operable, lockable, and firmly fixed. Repair, replace and lubricate hinges of items, repair/replace any items that are broken or damaged where caused by Lessee or Lessee's Employees and Visitors misuse.
Skylights, lighting, globes	Not any.	Keep clean at all times and repair and/or replace as required. Replace all globes as required.
Painting	Not any.	At least once every 5 years of the Term, repaint the Premises (interior) with a minimum of two coats of good quality paint (in a colour approved by the Lessor) to a tradesmanlike finish.
Cupboards, blinds, curtains, mirrors	Not any.	Keep clean and repair items as required.
Vinyl Floors	Not any.	Keep clean and repair as necessary.
Wooden Floors	Not any.	Keep clean and repair as necessary.
Tiled Floors	Not any.	Keep clean and repair as necessary.

Maintenance Item	Lessor's obligations	Lessee's obligations
Bathrooms and changerooms (including drains, hot water systems, sewerage, showers, sinks, taps, toilets etc.)	Replace items that require replacement due to old age/end of economic life. Where the Lessor undertakes works or repairs to clear blockages which have occurred as a result of the neglect, misuse or default of the Lessee, the Lessee must pay (on demand) the Lessor's costs of undertaking those works.	Must keep clean at all times. Ensure all are operable and free from any blockages. Repair leaks, service and maintain as required. Replace damaged items as required. Lessee shall not permit foreign objects or matter to be placed into drains, toilets or grease traps.
Fixtures, fittings, appliances and electrical		
Air-conditioning	The Lessor may, at its discretion, replace air- conditioning units that have come to the end of their economic life.	Repair and undertake annual servicing of air- conditioning units/systems.
Oven Vents (if applicable)	Not any.	Keep clean and repair when necessary.
Exhaust Fans (if applicable)	Not any.	Keep clean and repair when necessary.
Electrical Fittings (i.e. plugs, switches, sockets, leads, lights, power points)	Maintain, repair and replace any irreparable items. If replacement is caused by misuse/negligence of Lessee, Lessor may require the Lessee to reimburse it for the cost of replacement.	Notify the Lessor when any electrical fittings require repair or replacement. The Lessee must ensure that electrical fittings are not overloaded when in use.
Wiring	Repair, maintain and replace any irreparable items.	Notify the Lessor when any wiring or electrical work is required.
Appliances (i.e. fridges, toasters, freezer, stove, microwaves, washing machine)	Not any.	Keep clean, operable, regularly maintain and repair as required.

Maintenance Item	Lessor's obligations	Lessee's obligations		
Premises exterior and surrounds				
Roof (including leaks, broken tiles etc.)	Repair any structural damage to roof and clean roofs as required.	Report any structural damage to the Lessor.		
Eaves, gutters & downpipes	Maintain and repair eaves, gutters and downpipes.	Report any damage or build up to the Lessor.		
Garden and surrounds (including fencing and gates)	Responsible for any major tree pruning and tree removal. Replacing fences and/or gates as required and determined by the Lessor.	Not to remove any trees or hedges without first obtaining approval from the Lessor, except for urgent safety reasons.		
Walkways, footpaths, access, steps, ramps	Responsible for footpaths and walkways.	Keep clean and clear at all times. Report any damage or trip hazards to the City.		
Car Park	Responsible for bitumen repairs and pot-hole maintenance. Undertake sweeping, leaf litter removal and car park line marking as required.	Report to the Lessor any damage, trip hazards or obstructions.		
Shed, roller doors and garage (if applicable)	Replace or repair as and when determined by the Lessor (at its discretion).	Responsible for keeping clean.		
Abandoned rubbish	Arrange for removal of abandoned furniture, car parts, larger rubbish that has been dumped on the verge, carpark or grassed area by third parties.	Arrange for removal of abandoned items that have been dumped on the property and will fit in the bins provided.		
Pollution	Not any.	Do all things necessary to prevent pollution or contamination of the Land by garbage, refuse, waste matter, oil or other pollutants. Report any pollution, contamination or suspected pollution/contamination to the Land to the Lessor promptly.		

Matrix — Criteria for determining level of subsidy for Leases and Licences for not-for-profit organisations - Robertson Park Artists' Studio					
Criteria	Each answer worth 4 points	Each answer worth 3 points	Each answer worth 2 points	Each answer worth 1 point	Score
Organisational Status & Structure	The organisation is locally based, stand alone and not-for-profit. It has a voluntary management committee, comprised mainly of local area representatives	is stand alone and not-for-profit. It has a voluntary	The organisation is a locally based service, outlet, program or project that is part of a larger not-for- profit organisation, it has a voluntary advisory committee, comprised partly of local area representatives	The organisation is a locally based service, outlet, program or project that is part of a larger not-for-profit organisation. There is limited or no local area representation on the advisory committee or similar	4
Capacity to undertake range of administrative and management responsibilities	Dependant on assistance from volunteers for all administrative and management functions	Paid staff undertakes some of the administrative and management functions and volunteers assist with the other tasks	Staff undertake majority of administrative and management functions with additional assistance provided by umbrella organisation.	Umbrella organisation carries out majority of administrative and management functions	4
Extent of service provided by organisation	The broader community is a beneficiary of services provided by the organisation	Service is significantly used by number of specific sections of the local community	While the organisation provides a direct service to only a small number in the local community, it forms a part of a larger service provision	Service is only used by a small number of the local community	1
Extent of accessibility of facility to the Community	Facilities are available and accessible to many in the local community	Facilities are generally available and accessible to the local community	Facilities have limited accessibility and availability to others in the local community	Facilities not accessible or available to others in the local community or limited access	1
Social and community benefit	Service is unique, specific and meets a high level of need; or service meets identified social / community needs, with most–service users from low socio- economic or disadvantaged backgrounds	Service meets identified social / community needs, with service users from a range of socio-economic backgrounds	Service meets a broad social / community need	Service is valued by community but it is not focused on meeting an identified social / community need	1
Ability to charge fees and raise revenue	Limited or no ability to raise revenue	Some ability to raise revenue and charge fees which may be varied to reflect ability of clients to pay	Has ability to charge fees and raise revenue	Operate on a profit basis	2
Diversity, Access, Inclusion and Equity	Actively promotes inclusiveness to all members of the community, including females, people with disability, people from culturally and linguistically diverse background, and the LGBTIQ+ community	The majority of activities and services promote and encourage greater participation by the City's diverse community.	Activities and services encourage limited inclusiveness to members of the community however, organisation is progressing towards increasing level of diversity.	Activities and services do not integrate or encourage the inclusiveness of all members of the community. Organisation will progress towards increasing level of diversity.	2
Link to Strategic Community Plan	Integrates directly into the Strategic Community Plan	Services provided do not integrate into the current Strategic Community Plan but do provide significant benefits to the community which are considered to reduce the burden on the City's budget	Services provided do not integrate into the Strategic Community Plan but do provide significant benefits to the community	Little or no direct or integrated targets within the Strategic Community Plan	1
				Total Score	16
				Percentage of subsidy funded	9%

Proposed Lease to Robertson Park Artists' Studio – Comparison with Property Management Framework

Term/Condition	Property Management Framework (Cat. 3 requirement unless negotiated)	Included in Proposed Lease?
Initial Term	Maximum of 10 years.	Yes (Negotiated – 2 years)
Option	Up to 2 x 5 years options (at the City's discretion)	Yes (Negotiated – 1 x 1 year)
	PAYMENTS	
	All outgoings, rates and taxes, including rubbish and recycling bin charges.	Yes
	Cost of statutory compliance (RCD, smoke alarm, emergency exit and fire hydrant testing).	Yes
	Pest inspections (including termite inspections) and treatment.	Yes
	Emergency Services Levy (ESL).	Yes
	Building insurance, premium and excess.	Yes
	\$20 million public liability insurance.	Yes
	REPAIR/MAINTENANCE	
Responsibilities of Tenant	General minor maintenance of premises which includes replacement of fittings and fixtures including light globes and taps.	Yes
Tollulit	Re-painting of premises to ensure it remains in good condition.	Yes
	Cleaning (internal and external including annual carpet cleaning).	Yes
	Line-marking of parking bays in car parks (if applicable).	Yes
	CAPITAL UPGRADES	
	Capital upgrade and capital expansion of all assets within the leased or licensed area.	Yes
	Maintenance of fit-out.	Yes
	INSPECTIONS	
	The City will inspect the premises annually (or as required) and will give the tenant appropriate notice in accordance with the lease terms.	Yes
	REPAIR/MAINTENANCE	
Responsibilities of	Maintenance of roofing, mechanical services and main structure (unless damage caused by tenant).	Yes
the City	CAPITAL RENEWAL	
	Capital renewal of existing assets at the City's discretion.	Yes

Obligations of Tenant and Default Provisions	 The tenant is responsible for paying any license fees/rent and any other monies owed under the agreements within 14 days of the due date; If the tenant fails to pay an invoice within the 14 day grace period, interest at a prescribed rate (as set by the agreement) will accrue on the outstanding amount until it is paid in full; Continued failure to pay monies due and owing under the agreement may result in the City terminating the agreement; If the tenant disputes any amount due and owing under the agreement, the tenant must notify the City. In the absence of manifest error, the tenant must pay the outstanding amount on the due date and any dispute about the amount will be resolved with the City following payment. 	Yes, included in lease terms, which are not presented to Council.
Tenancy Fee	Subject to negotiation based on GRV. The tenant may undertake a market rent valuation of the premises, at the tenant's cost.	Yes. Negotiated - \$6,706.70 including GST per annum, being 20% of GRV and including a 9% community benefit rebate.



Legislation / local law requirements	Local Government (Administration) Regulations 1996. Section 5.25 of the Local Government Act 1995
Relevant delegations	Nil
Related policies, procedures and supporting documentation	Meeting Procedures Local Law 2008 Meeting Procedures Policy Council Proceedings - Recording and Web Streaming Policy

INTRODUCTION

These guidelines are intended to provide guidance on the format and procedure of Council Briefings and the manner in which members of the public may submit or ask questions at Council Proceedings.

These guidelines do not prevail over the City's <u>Meeting Procedures Local Law 2008</u> (Local Law) and should be read in conjunction with the City's <u>Meeting Procedures Policy</u> and <u>Council Proceedings - Recording and Web Streaming Policy</u>.

DEFINITIONS

"Committee Meeting" means a meeting of any committee to which a power or duty has been delegated.

Committees that do not have delegated powers or duties to make decisions are not subject to these guidelines.

COUNCIL BRIEFING SESSIONS

Council Briefings provide the opportunity for Elected Members and members of the public to ask questions and clarify issues relevant to the specific agenda items due to be presented to Council in the following week.

Council Briefings are not a decision-making forum and Council has no power to make decisions at Council Briefings.

General procedures for Council Briefings

- Council Briefings will be open to the public except for matters of a confidential nature.
 The guide in determining those matters of a confidential nature shall be in accordance with the Local Government Act 1995.
- Council Briefings will be held on the Tuesday of the week prior to the Ordinary Council Meeting and will commence at 6pm.

Page | 1 of 7 CM D21/130929



- The Mayor will be the Presiding Member at Council Briefings. In the absence of the Mayor the Deputy Mayor will be the Presiding Member. In the absence of both, Elected Members will elect a chairperson from amongst those present.
- 4. Councill Briefings will consider items on the agenda only. The process will be for the Presiding Member to call each item number and invite questions or requests for clarification from Elected Members. The order will be to deal with those issues first raised by members of the public and then to proceed to call remaining items in the order that they appear in the Agenda. Where there are no questions regarding the item, the Council Briefing will proceed to the next item.
- 5. Confidential items will be deferred to the conclusion of the Council Briefing and at that point, the meeting will be closed to the public.
- 6. The reports provided to Council Briefings are the reports that the Administration intends to submit to Council formally in the subsequent week. While it is acknowledged that Elected Members may raise issues that have not been considered in the formulation of the report or its recommendation Council Briefings cannot be used as a forum for Elected Members to direct Officers to alter their advice or recommendations.
- 7. Urgent items may be tabled at a Council Briefing where the full report cannot be provided in advance. In these instances, Administration will endeavour to include the item on the Council Briefing agenda as a late item, noting that a report will be published prior to, or tabled at the meeting.
- 8. Items that are presented in accordance with clause 7 above are to include justification of urgency and consideration of the impact that late publication may have on community engagement in accordance with clause 2.5 and 2.6 of the City's Meeting Procedures Policy.
- 9. Where an interest is declared in relation to an item on the Council Briefing Agenda, the same procedure which applies to Ordinary Council meetings which is detailed under section 2.17 of the Local Law.
- 10. Council Briefings are recorded and streamed live on the City's website in accordance with the City's *Council Proceedings Recording and Web Streaming Policy*.

Procedure for public question time at Council Briefings

- Members of the public present at Council Briefings will have an opportunity to ask questions or make statements during public question time.
- 2. Members of the public must be in attendance and present their own question or statement unless otherwise approved by the Presiding Member.
- Questions and statements at Council Briefings must relate to a report contained in the agenda.

Page | 2 of 7 CM D21/130929



- Written statements will be circulated to Elected Members and will not be read out unless specifically requested by the Presiding Member prior to the commencement of the meeting.
- Questions and statements are to be made politely in good faith and are not to be framed in such a way as to reflect adversely or be defamatory on an Elected Member or City Employee.
- 6. Where practicable, responses to questions will be provided at the meeting. Where the information is not available or the question cannot be answered, it will be "taken on notice" and a written response will be sent by the Chief Executive Officer to the person asking the question. A copy of the reply will be included in the Agenda of the next Ordinary meeting of the Council.
- 7. The Presiding Member may close public question time after a minimum of 15 minutes, or earlier if there are no further speakers.

Procedure for deputations at Council Briefings

- Unless otherwise determined by the Presiding Member, deputations will generally not be heard at Council Briefings and will instead be reserved for the Ordinary Council meeting, consistent with the City's Local Law.
- To submit a request to make a deputation at a Council Briefing members of the public must email <u>governance@vincent.wa.gov.au</u> at least 24 hours prior to the Briefing, and must include their full name, suburb of residence and the item they are speaking on. The Presiding Member may at their discretion approve a deputation, as set out in the Local Law
- A deputation invited to attend a Council Briefing shall not exceed five members, only two
 of which may address the Council; and shall address the Council for a period not
 exceeding fifteen (15) minutes.

Page | 3 of 7 CM D21/130929



COUNCIL MEETINGS AND COMMITTEE MEETINGS

Council Meetings and Committee Meetings are conducted in strict compliance with the requirements of the *Local Government Act 1995* (Act), its regulations and the Local Law.

Procedure for public question time at Council and Committee Meetings

- Members of the public present at Council Meetings have an opportunity to ask questions or make statements during public question time in accordance with section 2.19(4) of the Local Law.
- Members of the public must be in attendance and present their own question or statement unless otherwise approved by the Presiding Member.
- Questions asked at an Ordinary Council meeting must relate to a matter that affects
 the City of Vincent. Questions asked at a Special Council Meeting or Committee
 Meeting must relate to the purpose for which the meeting has been called.
- Written statements will be circulated to Elected Members and will not be read out unless specifically requested by the Presiding Member prior to the commencement of the meeting.
- Questions and/or statements are to be made politely in good faith and are not to be framed in such a way as to reflect adversely or be defamatory on an Elected Member or City Employee.
- 6. Where practicable, responses to questions will be provided at the meeting. Where the information is not available or the question cannot be answered, it will be "taken on notice" and a written response will be sent by the Chief Executive Officer to the person asking the question. A copy of the reply will be included in the Agenda of the next Ordinary meeting of the Council.
- 7. The Presiding Member may close public question time after a minimum of 15 minutes, or earlier if there are no further speakers.

Procedure for deputations at Council Meetings

- 1. Council Meetings include a time for deputations which will be conducted in accordance with clause 2.22 of the Local Law. To register to make a deputation members of the public must email governance@vincent.wa.gov.au at least 24 hours prior to the meeting, and must include their full name, suburb of residence and the item they are speaking on. The Presiding Member may at their discretion approve a deputation, as set out in the Local Law.
- 2. A maximum of two people may address the Council during each approved deputation
- 3. Each approved deputation shall not exceed fifteen (15) minutes.

Page | 4 of 7 CM D21/130929



Procedure for submission of petitions

- Petitions must be submitted two (2) business days before the meeting.
- 2. Petitions must address the requirements of clause 2.24 of the Local Law.

ELECTRONIC COUNCIL PROCEEDINGS

In accordance with regulation 14D of the *Local Government (Administration) Regulations* 1996 a Council or Committee meeting may be held by electronic means:

- (a) if
 - (i) a public health emergency or a state of emergency exists in the whole or a part of the area of the City's district; and
 - (ii) because of the public health emergency or state of emergency, the Mayor or Council considers it appropriate for the meeting to be held by electronic means

Or

- (b) if:
 - a direction is issued under the Public Health Act 2016 or the Emergency
 Management Act 2005 that prevents the meeting from being held in person; and
 - (ii) the Mayor or Council authorises the meeting to be held by electronic means.

Where a Council or Committee meeting is determined to be conducted by electronic means, the following procedures will apply.

General procedures for electronic Council proceedings

- 1. The Presiding Member is to determine the electronic meeting method and is to notify the CEO of this in writing, in accordance with regulations 14D(3) & (4).
- The preferred method is video-conference which is live streamed and accessible through the City's website.
- 3. Notice of the format of the electronic meeting is to be provided on the City's website.
- 4. Elected Members' faces must be visible in the video-conference at all times, unless the Presiding Member has approved their leave from the video-conference.
- 5. Elected Members' titles "Mayor..., Cr..." must be displayed at all times in the video-conference.
- 6. To request leave from the video-conference the Elected Member is to raise their hand, wait for verbal acknowledgement from the Presiding Member, and advise the Presiding Member of their reason for requesting leave or anticipated period of time (for example I request leave from the video-conference for 2 minutes). The Presiding Member will verbally confirm that the leave has been granted to the Elected Member.
- Elected Members who have disclosed an interest in an item and cannot vote must leave the video-conference in the same manner as set out above. The Presiding Member will verbally confirm that the Elected member has disclosed a financial or

Page | 5 of 7 CM D21/130929

COUNCIL PROCEEDINGS GUIDELINES



proximity interest in the item and cannot vote and has left the video-conference for the item.

8. When returning to the video-conference, Elected Members must wait for the Presiding Member to acknowledge their return by verbally confirming that the Elected Member has returned to the video-conference.

Leave of absence requests and conflicts of interest

- Elected Members must disclose any conflicts of interest by completing the PDF-fillable Disclosure of Financial and Proximity Interest and Disclosure of Impartiality Interest forms.
- 2. The completed disclosure of interest form must be emailed to governance@vincent.wa.gov.au by 3pm on the day of the Council proceeding before the meeting or at the meeting immediately before the matter is discussed.
- Elected Members can apply for leave of absence by emailing governance@vincent.wa.gov.au by 3pm on the day of the Council proceeding.
- The email must include the dates of the requested leave of absence and a reason (for example holiday or interstate work commitments) as set out in clause 2.9(2) of the Local Law.

Matters behind closed doors

- Council may pass a motion to go behind closed doors. When this occurs the videoconference will continue but the live streaming on the City's website will cease.
- 2. At the conclusion of the confidential discussion the live streaming on the website will recommence, and the Presiding Member will read out the confidential resolution.

Procedure for public question time where in-person meetings are not permitted due to a direction issued under the Public Health Act 2016 or the Emergency Management Act 2005

- Written questions and/or statements must include the person's full name, suburb of residence and are to be emailed to <u>governance@vincent.wa.gov.au</u> by 3pm on the day of the Council proceeding.
- Questions and/or statements at Council Meetings can relate to any matter affecting the City.
- 3. Questions and/or statements at Council Briefings, Special Council Meetings and Committee meetings must relate to items on the agenda for that meeting.
- 4. Written questions will be read out during public question time but cannot exceed 3 minutes. Responses to all questions (including if the question is addressed at the Council proceeding) will be provided in the next Council or Committee Meeting Agenda.

Page | 6 of 7 CM D21/130929

COUNCIL PROCEEDINGS GUIDELINES



- Written statements will be circulated to Elected Members and will not be read out unless specifically requested by the Presiding Member prior to the commencement of the meeting.
- 6. The Presiding Member may close public question time after a minimum of 15 minutes, or earlier if there are no further speakers.

Procedure for deputations where in-person meetings are not permitted due to a direction issued under the Public Health Act 2016 or the Emergency Management Act 2005

- 1. Electronic Council proceedings will include a time for deputations which will be conducted in accordance with clause 2.22 of the Local Law. To register to make a deputation member of the public must email governance@vincent.wa.gov.au at least 24 hours prior to the meeting, and must include their full name, suburb of residence and the item they are speaking on. The Presiding Member may at their discretion approve a deputation, as set out in the Local Law.
- A deputation invited to attend a Council proceeding meeting shall not exceed five members, only two of which may address the Council; and shall address the Council for a period not exceeding fifteen (15) minutes.
- The meeting host will forward an attendance link to the approved deputation who will be permitted to address the proceeding when called by the Presiding Member.

OFFICE USE ONLY						
Responsible Officer	Please use title only					
Initial Council Adoption	DD/MM/YYYY					
Previous Title	Applicable if the policy has been renamed					
Reviewed / Amended	DD/MM/YYYY					
Next Review Date	MM/YYYY					

Page | 7 of 7 CM D21/130929

MEETING PROCEDURES POLICY



Legislation / local law requirements	Section 5.25 of the Local Government Act 1995 Regulation 14 of the Local Government (Administration) Regulations 1996. Meeting Procedures Local Law 2008
Relevant delegations	Nil
Related policy procedures and supporting documentation	Council Briefing Guidelines D20/91040 Electronic Council Proceedings Guidelines D20/58142 Council Proceedings Guidelines

PURPOSE

To guide staff, Elected Members and the community on the format and procedure of the City's Council Proceedings, which includes Ordinary and Special Council Meetings, Council Briefings, Committee Meetings and the Annual General Meeting of Electors, where the *Local Government Act 1995*, the associated Regulations and/or the City of Vincent <u>Meeting Procedures Local Law 2008</u> do not provide direction.

OBJECTIVE

To facilitate transparent and accountable Council decision making.

SCOPE

This policy applies to Elected Members and employees of the City of Vincent.

POLICY

1. Electronic Council Proceedings

All electronic meetings are to be conducted in accordance with the City's Electronic Council Proceedings Guidelines.

- 2. Publication of Agendas
 - 2.1 The Agenda of each Council Proceeding will comprise of:
 - · notification of the date, time and place of the meeting;
 - a contents page setting out the order of business;
 - · recommendations that clearly define each action that Administration is proposing; and
 - a comprehensive report for each recommendation, that provides sufficient and relevant information to support each recommendation.
 - 2.2 Council and Committee Meeting Agendas will be issued to Elected Members on or before the Friday of the week before the meeting and published on the City's Website at the same time.
 - 2.3 Council Briefing Agendas will be issued to Elected Members on or before the Wednesday of the week before the Council Briefing and published on the City's Website at the same time;

Page | 1 of 2 CM D20/101520

MEETING PROCEDURES POLICY



- 2.4 Agendas for Special Council Meetings will be made available as soon as practicable after the meeting has been called;
- 2.5 Late reports are discouraged but may supplement an Agenda in the following circumstances:
 - the urgency of the business is such that the business cannot await inclusion at a subsequent meeting; or
 - the delay in referring the business to a subsequent meeting could have adverse legal or financial implications for the City; and
- 2.6 Late reports included in the Agenda in accordance with clause 2.5 above are to include justification for inclusion, which considers the impact that late publication may have on community engagement.

3. Council Briefings

- 3.1 Council Briefings will be held for the purpose of and in accordance with the City of Vincent <u>Meeting Procedures Local Law 2008</u> and Council Briefing Guidelines Council Proceedings Guidelines.
- 3.2 Council Briefings shall be open to the public except for confidential items.

4 Approval of Guidelines

Amendments to the guidelines supporting this Policy are to be approved by Council.

OFFICE USE ONLY						
Responsible Officer	Executive Manager Corporate Strategy and Governance.					
Initial Council adoption	DATE: 15/09/2020, REF# D20/165439					
Reviewed / Amended	DATE: <approval date="">, REF#: <trim ref=""></trim></approval>					
Next Review Date	DATE: 15/09/2024,					

Page | 2 of 2 CM D20/101520





ARTS ADVISORY GROUP

Tuesday, 6 July 2021 at 5.30pm

Venue: Committee Room City of Vincent Administration and Civic Centre 244 Vincent Street Leederville

Attendees:

<u>City of Vincent Councillors</u> Cr Joanne Fotakis (Chairperson) (JF) Cr Sally Smith (SS)

Community Representatives

Ms Alexandra Thomson (AT) Ms Claudia Alessi (CA) Mr Eduardo Cossio (EC)

City of Vincent Officers

Tara Gloster, Manager Policy and Place (TG) Lauren Formentin, Place Planner – Pickle District (Arts) (LF) Zoe Templar, Place Planner (ZT)

<u>Apologies</u>

Mx Johnny Doan (JD) Ms Paula Hart (PH)
Mr Nathan Giles (NG) Ms Suzanne Worner (SW)

1. Welcome/Declaration of Opening - Acknowledgement to Country

- JF opened the meeting 5:35pm and acknowledged the traditional custodians of the land on which the meeting was held.
- JF reminded of Draft Pickle District Place Plan currently out for comment. A copy is saved in the AAG dropbox folder, please feel free to review and send any comments back to Lauren.
- JF mentioned City of Vincent Film Project, four short films screening Wednesday 7 July at Luna Leederville as part of Revelation Film Festival.

2. Apologies

Mx Johnny Doan (JD), Mr Nathan Giles (NG), Ms Paula Hart (PH), Ms Suzanne Worner (SW)

3. Previous Minutes

Minutes from the previous meeting held 19 May 2021 were tabled for discussion. No comments or amendments were made.

4. Business

- ZT noted that this meeting will be recorded.
- 4.1 Arts Development Plan review and arts policies review (ZT)
 - Review of the Arts Development Action Plan 2018-20 is complete outstanding action items and new opportunities will be brought forward
 - At this stage we are calling it a plan/strategy as it is not yet decided
 - Due to funding limitations, waiting for data to be collected for Wayfinding Strategy
 - New plan/strategy to be delivered July 2022

- Percent for Art Policy and Developer Guidelines in review, AAG have provided comment at three different occasions now, thank you for the valuable input
 - Council Workshop September 2021
 - Delivery of revised policy and guidelines July 2022
- Public Art Policy and Mural Policy reviewed in tandem, to be amalgamated into one policy
 - Going to Council Workshop September 2021
 - Delivery of revised policies July 2022
- Art Collection Policy a little more simple and straight forward
 - Council Call-In October 2021
 - Delivery of revised policy November 2021
- Open for questions: no questions

4.2 Overview of arts strategic direction (ZT)

- Vision
 - Group agreed the vision should be short, punchy and inclusive
 - JF noted how the ADAP influenced and fed into the Place Plans, important to embed art/creativity in everything that we do, even at the very basic level
 - EC likes City of Melville's vision, "encourages residents and visitors to continue to discover and connect with the City" – public art that people can relate to, participate in, and engage with
 - JF: connection with place
 - CA: inclusivity of all abilities
 - JF: public art should be a means of connection, participation, diversity, and inclusion –
 connect, relate, participate this should inform our approach with language in the new
 plan/strategy

ACTION: ZT to send through overview of outstanding items from ADAP review

- JF keen to keep priority on creative spaces, EC and JD have experience in this field and may be able to share more insight when the time comes
- Consider some actions from Place Plans could be trialled in their relevant town centre, then if successful could go into new strategy/plan to make it Vincent-wide
- The new strategy/plan will play an important role in enabling Council to make decisions
 - CA worked with CO3 doing virtual tours, could this be done for public art in Vincent?
- ZT presented new suggested themes (Innovation and Creative Economy, Vibrant and Thriving, Connected Community and Arts, Culture and Identity) as well as some guiding principles from Arts Rebound EOI (refer to slide 4 in presentation)
 - Group happy with new themes, no further suggestions
 - JF likes involvement of Local History Centre in the Arts EOI
 - LF agrees, looking to build on information and make it readily available for anyone creating art in Vincent – particularly useful for percent for art projects

4.3 Percent for Art internal assessment process (LF)

 Would members like a subgroup for percent for art assessment? Potential to form two subgroups: public art and performance art/events. Members could still be in both subgroups if they wish

ACTION: LF to send question in email to get feedback from members

- Group agreed to make Percent for Art applications a running agenda item for AAG meetings.
 When applications fall outside meeting schedule, LF to email for feedback
- JF noted important to consider ongoing maintenance of public art
- LF presented suggested timeline for internal assessment process, noting Developer Guidelines say to allow 4-6 weeks
 - LF to complete preliminary assessment (1 week)
 - AAG members to provide confidential feedback on assessment sheet (2/3 weeks), at the same time LF seeks feedback from building/engineering teams as required
 - LF to compile feedback (1 week), and if necessary 30 minute discussion organised, both in person and with zoom option

ACTION: LF to send timeline in email to get feedback from members

- LF presented updated individual assessment sheets, no further comments and everyone happy to work to new assessment sheet
- 4.4 Murals Policy 3.10.9 and Public Art Policy 3.10.8 review (ZT)

Page 2 of 3

- JF: no appetite for co-funding huge murals that would still be able to happen without City funding, prefer to support projects where there is not enough funding if City doesn't contribute
- ZT and LF to review Focus Area 2: provisions for co-funding murals and go back to plan/strategy
- Discussion:
 - EC: in regard to percent for art, could a developer agree to put on a certain number of performances or events
 - TG has seen performance spaces be delivered under percent for art scheme, theoretically should be fine
 - JF how do we stretch the definition to include more opportunities like this
 - TG: allow what we have to, and then also allow innovative solutions

5. Close/Next Meeting

Next meeting 11 August 2021 will have the following items: Perth International Jazz Festival presentation (Guest)
Art Collection Policy 3.10.7 review (ZT)

Summary of Actions	Date	Status
ZT to send through overview of outstanding items from ADAP review		
LF to send question about subgroup to get feedback from members	19 July 2021	
LF to send Percent for Art assessment timeline to get feedback from members		

Signed			
	Councillor	(Chairperson)	
Dated this _		day of	

Item 12.3- Attachment 1 Page 295

Page 3 of 3

Statistics for Development Applications As at the end of July 2021

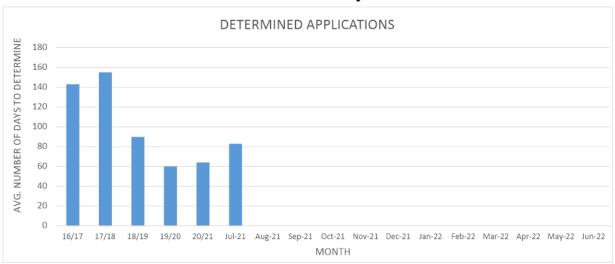


Table 1: Minimum, Average and Maximum Processing Timeframes for determined applications in each financial year since 2016/17 and each month since July 2021.

						•					,						
Processing	16/	17/	18/	19/	20/	Jul-	Aug-	Sept-	Oct-	Nov-	Dec-	Jan-	Feb-	Mar-	Apr-	May-	Jun-
Days	17	18	19	20	21	21	21	21	21	21	21	22	22	22	22	22	22
Minimum	7	1	0	0	0	1											
Average	143	155	85	60	64	83											
Maximum	924	1008	787	499	268	234											
						ted	Aug	Cont	Oct	Nov	Doc	lan	Eob	Mar	Anr	Man	lun

	Jul- 21	Aug- 21	Sept- 21	Oct- 21	Nov- 21	Dec- 21	Jan- 22	Feb- 22	Mar- 22	Apr- 22	May- 22	Jun- 22
DA's Determined	29											
Value of Determined DA's (in millions)	11.9											

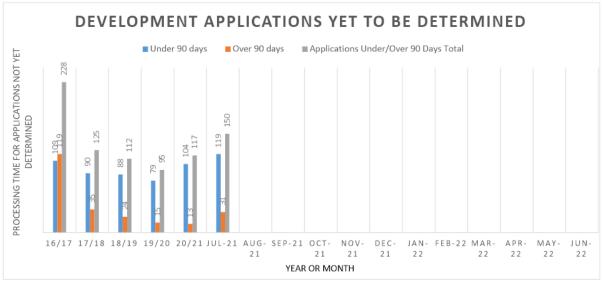


Table 2: No. of DA's to be determined

	Jul-	Aug-	Sept-	Oct-	Nov-	Dec-	Jan-	Feb-	Mar-	Apr-	May-	Jun-
	21	21	21	21	21	21	22	22	22	22	22	22
DA's lodged	34											
DA's to be Determined	150											
Value of DA's to be Determined (in millions)	49.4											

REGISTER OF STATE ADMINISTRATIVE TRIBUNAL (SAT) APPEALS AS AT 30 JULY 2021

NO.	ADDRESS & SAT REVIEW NO.	DATE RECEIVED	APPLICANT	REVIEW MATTER & COMMENTS
1.	No. 3 Bulwer Avenue, Perth (DR 202 of 2019)	2 September 2019	Justin Mortley	Application for review of decision to give a direction under Section 214 of the <i>Planning and Development Act 2005</i> (Reinstatement of Façade).
				Directions Hearing held on 25 October 2019. Directions Hearing held on 28 February 2020. Directions Hearing held on 22 May 2020. Mediations held on 15 June 2020 and 7 July 2020. Directions Hearing held on 14 August 2020. SAT advised that it cannot reopen a withdrawn SAT matter and that a new Development Application may be submitted. Applicant advised that this could be lodged within 2-3 weeks (by 4 September 2020). New development application lodged with City on 11 September 2020. Currently under assessment by Administration. Directions Hearing held on 9 October 2020 matter adjourned to 4 December 2020 to await determination of the development application. Development application approved under delegated authority on 12 November 2020. Direction Hearing held on 4 December 2020 matter adjourned to 14 May 2021 and then 2 July 2021 and then 30 July 2021 and then to 27 August 2021 to enable the builder additional time to carry out the works required by the condition of development approval relating to the removal of the render and painting of the façade.
				Representation by: McLeods

Page 1 of 1

METRO INNER-NORTH JOINT DEVELOPMENT ASSESSMENT PANEL (DAP) REGISTER OF APPLICATIONS RELATING TO THE CITY OF VINCENT AS AT 30 JULY 2021

No.	ADDRESS	APPLICANT	PROPOSAL	DATE APPLICATION RECEIVED	DAP MEETING DATE	DAP DECISION
1.	No. 79	CF Town	Form 1 – Child Care	20 July 2021	Not yet scheduled.	Currently under assessment.
	Paddington	Planning	Premises			
	Street and					Responsible Authority Report due
	Nos. 432 & 434					29 September 2021.
	Charles Street,					
	North Perth					

Page 1 of 1

Item 12.3- Attachment 5

CITY OF VINCENT DESIGN REVIEW PANEL (DRP) REGISTER OF APPLICATIONS CONSIDERED BY DRP AS AT 30 JULY 2021

ADDRESS	APPLICANT	PROPOSAL	DRP MEETING DATE	REASON FOR REFERRAL
Nos. 17-39 Robinson Avenue, Perth (Development on Lot 59 which has its frontage to Monger Street)	Michael Dryka Architects	Alterations and Additions to Hotel	7 July 2021	Pre-lodgement Application – Previously Referred. To consider amendments to the proposal made in response to the comments of the Design Review Panel (DRP) on 8 April 2020.
No. 257 Walcott Street North Perth and 36 Little Walcott Street, North Perth	Motivo Design Studio	Child Care Premises	7 July 2021	Pre-lodgement Application – The proposal would benefit from referral to the Design Review Panel to consider departures to the City's Policy No. 7.1.1 – Built Form (Built Form Policy) and Residential Design Codes (R Codes), and the appropriateness of the development within its setting.
No. 3 Chelsea Street, Perth	Vescon Australia	Multiple Dwelling Development	7 July 2021	Pre-lodgement Application – The proposal would benefit from referral to the Design Review Panel to consider departures to the City's Policy No. 7.1.1 – Built Form (Built Form Policy) and Residential Design Codes (R Codes), and the appropriateness of the development within its setting.
No. 79 Paddington Street & Nos. 432- 434 Charles Street, North Perth	CF Town Planning and Development	Child Care Premises	28 July 2021	To consider amendments to the proposal made in response to the comments of the Design Review Panel (DRP) on 3 March 2021. DA (JDAP) lodged.
No. 292 Beaufort Street, Perth	Taylor Robinson Chaney Broderick	Brisbane Hotel Renovations	28 July 2021	Pre-lodgement Application – The proposal would benefit from referral to the Design Review Panel to consider departures to the City's Policy No. 7.1.1 – Built Form (Built Form Policy) and the appropriateness of the development within its setting.

Page 1 of 1



INFORMATION BULLETIN

TITLE:	Register of Petitions – Progress Report – July 2021
DIRECTORATE:	Chief Executive Officer

DETAILS:

Petitions received by the City of Vincent are read out at the Council Meeting and are referred to the appropriate Director for investigation and report. This normally takes 6-8 weeks and the purpose of this report is to keep the Council informed on the progress of the petitions which have been reported to the Council.

A status report is submitted to Council as an Information Bulletin item on a monthly basis.

The following petitions still require action or are in the process of being actioned.

Key	Ind	ex:
CEO		_

CEO: EDCBS: EDIE: Executive Director Community & Business Services
Executive Director Infrastructure & Environment Executive Director Strategy & Development

Date Rcd	Subject	Action Officer	Action Taken
16/6/2021	Petition with 26 signatures requesting that Council assist with the odour of frying chicken from 7 Grams Chicken at 212-214 Lake Street, Perth that has impacted the neighbourhood since mid-November. The emission of odours from the premises to the external environment is offensive and permeates outdoor areas and dwellings and has a detrimental impact on residents' quality of life life.	EDSD	A report was prepared for the 27 July 2021 Ordinary Council Meeting. A further report is being prepared for the October 2021 Ordinary Council Meeting.
15/6/2021	Petition with 120 signatures requesting that the City of Vincent Council provide urgently traffic management controls in our residential street to:- reduce the present danger of high speed and high number of vehicles using the street as a "rat run" between William St and Fitzgerald St and vice versa by the installation of traffic calming devices reduce the three hour parking limit on all days to one hour limit as is provided on the Wasley St car park which is partly empty on weekends, and provide regular ranger patrols for Forrest St as commuters park all day on the street undisturbed.	EDIE	A report is being prepared for no later than the September 2021 Ordinary Council Meeting.
27/5/2021	Petition with 9 signatories requesting that Council does not install chicanes or any other road impediment to the length of Camelia Street stretching from Vincent Street through to Claverton	EDIE	A response will be included in the report to Council on the North Perth Traffic Calming proposal.

[TRIM ID: D18/35574] Page 1 of 2

Date Rcd	Subject	Action Officer	Action Taken
	Street		
26/2/2021	Petition with 387 signatures requesting that Council rescind the Council decision that the Special Needs Dental Clinic at 31 Sydney Street, North Perth be vacated by 30 June 2021 and instead extend the lease until 2025, to mirror that of Kidz Galore.	CEO	At the Ordinary Council Meeting on 27 April 2021 Council approved a 3 month extension of the lease and licence term, commencing 1 July 2021 and expiring 30 September 2021, with a 3 month further extension of lease and licence term, at the discretion of the City's Chief Executive Officer based on the progress made by the Minister for Health to secure an alternative site – the Minister for Health must submit its relocation plan and timeframe to the City by 31 August 2021.

Page 2 of 2



INFORMATION BULLETIN

TITLE:	Register of Notices of Motion – Progress Report – July 2021
DIRECTORATE:	Chief Executive Officer

DETAILS:

A status report is submitted to Council as an Information Bulletin item on a monthly basis.

The following Notices of Motion still require action or are in the process of being actioned

Key Index:
CEO: Office of the CEO
EDCBS: Executive Director Executive Director Community & Business Services Executive Director Infrastructure & Environment Executive Director Strategy & Development EDIE: EDSD:

Details	Action Officer	Comment		
18 May 2021 – Submitted by Cr Hallett				
Local Planning Scheme No 2 – Amendment Regarding Tobacco Outlets	EDSD	Administration are preparing a report on options for changes to the planning framework. This will be presented to Council in October 2021.		
27 April 2021 – Submitted by Cr Hallett				
Community Engagement For Ecozoning	EDIE	Chief Executive Officer to ensure that future eco- zoning initiatives in public parks/reserves will involve prior public engagement with the local community and park users on the design and implementation.		
20 October 2020 - Submitted by Cr Topelberg	20 October 2020 – Submitted by Cr Topelberg			
Review of Local Planning Policy No. 7.5.2 - Signs and Advertising	EDSD	Notice of Motion was moved and with the timeframe amended to state the revised completion date of December 2021. Administration working on amending the policy to include the words ", excluding Clause 3(iii)," after the words "particular standard or provision of this Policy", pursuant to clause 5(1) of Schedule 2 of <i>Planning and Development (Local Planning Schemes)</i> Regulations 2015. Administration also investigating the suitability of Billboard Signs in the City of Vincent.		

Page 1 of 1 [TRIM ID: D17/43059]



INFORMATION BULLETIN

TITLE:	Register of Reports to be Actioned – Progress Report – July 2021
DIRECTORATE:	Chief Executive Officer

DETAILS:

A status report is submitted to Council as an Information Bulletin item on a monthly basis.

The following reports still require action or are in the process of being actioned.

Key Inde	ex:
CEO:	Office of the CEO
EDCBS:	Executive Director Community & Business Services
EDSD:	Executive Director Strategy & Development
EDIE:	Executive Director Infrastructure & Environment

Item	Report Details	Action Officer	Comments	Due Date / Timeframe for Completion / Completed			
27 July	27 July 2021						
9.2	Draft Woodville Reserve Landscape Plan	EDSD	Community consultation will commence in August 2021	The results of consultation and a final recommended Landscape Plan proposed to be presented to Council for approval in late 2021.			
22 Jun	e 2021						
9.3	Arts Rebound: Town Centre Artworks	EDSD	EOI was distributed on 21 July 2021.	EOI closes on 1 September 2021, following this submission will be evaluated with two to three applicants for each artwork opportunity shortlisted.			
9.5	Britannia Reserve Development Plan	EDSD	Community consultation has commenced and will conclude in September 2021.	The results of consultation and a final recommended Concept Plan proposed to be presented to Council for approval in late 2021.			
10.2	Waste Strategy Project 8: Commercial Waste Collection: Progress Update and Response to Petitions	EDIE	Project is proceeding as per Council decision. Further update on the project will be provided to Council in August as per the Council decision of June.	Project is proceeding as per Council decision. Further update on the project will be provided to Council in August as per the Council decision of June.			
11.1	Leederville Gardens Trust Fund COVID- 19 Relief Grants Update	EDCBS	Administration have contacted the relevant Public Benevolent Institutions (PBI's) and advised of the extension.	Completed 30 July 2021			
11.2	Management Agreement - Vincent Tool Library - Portion of Britannia Reserve, 41 Britannia Road, Mount Hawthorn	EDCBS	Administration are currently preparing a new lease for Vincent Tool Library.	Administration are currently preparing a new lease for Vincent Tool Library and will provide it to them by 13 August 2021			
12.1	Results of Consultation - Barlee Street Car Park Options for Future Use	EMCSG	A further report is required to Council on potential public or shared spaces within Beaufort Street including the potential for trialling pedestrian spaces at Grosvenor Road or Barlee Street. Submitters notified of	A further report is required to Council on potential public or shared spaces within Beaufort Street including the potential for trialling pedestrian spaces at Grosvenor Road or Barlee Street. Submitters notified of			

Page 1 of 8

Item	Report Details	Action Officer	Comments	Due Date / Timeframe for Completion / Completed
			Council decision. Fee modified and signs updated.	Council decision. Fee modified and signs updated.
			Feasibility to be prepared for removal of signs and infrastructure.	Feasibility to be prepared for removal of signs and infrastructure.
12.2	Repeal of Local Government Property Local Law 2008 and approval to advertise Local Government Property Local Law 2021	EMCSG	Local law to be advertised for public comment and presented back to Council.	Local law to be advertised for public comment and presented back to Council.
18 May	2021			
9.2	Draft Pickle District Place Plan	EDSD	The Draft Place Plan commenced community consultation in May 2021.	The results of community consultation and the updated Place Plan based on the feedback received will be presented to Council for final endorsement in late 2021.
10.1	Public Consultation Results - Mini- Roundabout Pilot Project	EDIE	The 40kmh consultation to be scheduled.	Completed July 2021
10.2	Advertising of new/amended policy - Memorials in Public Places and Reserves (2.1.5)	EDIE	Deferred.	To come back to Council by December 2021.
10.3	Tender no IE105/2020 Design, Supply and Install Solar Photovoltaic Systems at City of Vincent Sites	EDIE	Projects will proceed as per Captial Works Program.	As per Capital Works Program.
10.4	E-Permits Implementation Progress Report	EDIE	Monthly report.	Monthly reports will be presented as per Council decision.
12.3	Results of Consultation - Proposal for a Commercial Kiosk at Hyde Park	EMCSG	Draft tender document for review by Mayor and CEO by 4 June 2021. Advertising of tender and providing applications to Council for review.	September 2021
27 Apri	il 2021			
9.1	Draft Robertson Park Development Plan	EDSD	The Draft Development Plan will commence community consultation in May 2021. The results of community consultation and the updated Development Plan based on the feedback received will be presented to Council for final endorsement in late 2021.	Late 2021
9.2	Community and Stakeholder Engagement Framework	EDSD	The Draft Strategy and Policy will commence community consultation in May 2021. The results of community consultation and the updated Strategy and Policy based on the feedback received will be presented to Council for final endorsement in late 2021.	Late 2021
9.3	Draft Leederville Precinct Structure Plan and Draft Leederville Place Plan	EDSD	The Draft Precinct Structure Plan and Place Plan will commence community consultation in May 2021. The results of community consultation and the updated Precinct Structure Plan and Place Plan based on the feedback received will be	Late 2021

Page 2 of 8

Item	Report Details	Action Officer	Comments	Due Date / Timeframe for Completion / Completed
			presented to Council for final endorsement in late 2021.	
9.4	Draft Beaufort Street Town Centre Place Plan	EDSD	The Draft Place Plan will commence community consultation in May 2021. The results of community consultation and the updated Place Plan based on the feedback received will be presented to Council for final endorsement in late 2021.	Late 2021
10.2	Proposed 12 Month Trial of New and Amended Parking Restrictions in the Streets Surrounding Hyde Park - Vincent, Hyde, William, and Glendower Streets, Perth, North Perth, Mt Lawley and Highgate	EDIE	Consultation has been completed and further report to be presented to Council in August 2021. Public consultation has been completed and based on the responses Administration has delayed the report to allow for further data to be collected. Report has been rescheduled to be presented to Council at the 14 September 2021 Council Meeting.	August 2021 September 2021
12.2	Extension of Lease – North Perth Special Needs (Shalom Coleman) Dental Clinic, 31 Sydney Street, North Perth and Advertising of Sale of 25 Sydney Street, North Perth	CEO	Administration will prepare the lease extension documentation for execution, and submit the modified Transition Plan to the Attorney General. Sale of car park land will be	Lease and transition plan must be finalised by 1 July 2021. Currently liaising with applicants. August 2021
			presented separately to a future Council meeting.	
23 Mar	ch 2021			
9.6	Amendment No. 6 to Local Planning Scheme No. 2 and Amendment No. 1 to Local Planning Policy No. 7.4.5 - Temporary Accommodation	EDBBSD	The City will forward required documentation to the Western Australian Planning Commission pursuant to Regulation 53 of the Planning and Development (Local Planning Schemes) Regulations 2015. After the Western Australian Planning Commission has determined Amendment No. 6 to Local Planning Scheme No. 2. the City will publish notices of adoption.	Support by the Western Australian Planning Commission to be obtained in 2021. Following this both Amendment 6 to LPS2 and Amendment 1 to LPP 7.4.5 will be published simultaneously and come into effect together.
10.2	Waste Strategy Project - 2 Bulk Hard Waste Options Appraisal	EDIE	Carry out one final scheduled collection in July 2021.	Carry out one final scheduled collection in July 2021.
			Implement an 18 month trial of the WMRC Verge Valet from January 2022.	Implement an 18 month trial of the WMRC Verge Valet from January 2022.
			Further report will be provide to council on the progress and the community feedback.	Report to be presented to Council in March 2023
12.6	Results of community consultation - Future use of 10 Monmouth Street, Mount Lawley	EDIE	Sketch of the eco-zoning to be prepared in consultation with the community and presented to Council in early 2021/22.	Early 2021/22
12.7	Minutes and Motions from the Annual General Meeting of Electors held on 9 February 2021	CEO	Present a report to Council on affordable financial model and	November 2021

Page 3 of 8

eview of Policy No. 4.1.22 - rosecution and Enforcement orth Perth Traffic Report	EDCBS EDSD EDIE	feasibility of underground power by November 2021 Heritage Architect report for Heritage Entry was presented to the BP 2062 Steering Committee on 27 July. An options report is being prepared for Council Workshop 24 August. Listed for July 2021 in Policy Review Schedule, awaiting Elected Member feedback. Implement a 12 month trial by extending the Fitzgerald street median island through the intersection. Undertake consultation with the businesses and residents in the area bounded by Angove, Charles, Vincent and Fitzgerald Streets on the	April 2021 May 2024 22 June 2021 27 July 2021 17 August 2021 24 August 2021 July August 2021 December 2021 Public consultation in February March April with report March May July 2021 OMC. 27 August September 2021 OCM. Report delayed following public meeting requested by
eatty Park 2062 - Project Update eview of Policy No. 4.1.22 - rosecution and Enforcement	EDSD	Heritage Entry was presented to the BP 2062 Steering Committee on 27 July. An options report is being prepared for Council Workshop 24 August. Listed for July 2021 in Policy Review Schedule, awaiting Elected Member feedback. Implement a 12 month trial by extending the Fitzgerald street median island through the intersection. Undertake consultation with the businesses and residents in the area bounded by Angove, Charles, Vincent and Fitzgerald Streets on the	May 2024 22 June 2021 27 July 2021 17 August 2021 24 August 2021 July August 2021 December 2021 Public consultation in February March-April with report March May July 2021 OMC. 27 August September 2021 OCM. Report delayed following
eview of Policy No. 4.1.22 - rosecution and Enforcement	EDSD	Heritage Entry was presented to the BP 2062 Steering Committee on 27 July. An options report is being prepared for Council Workshop 24 August. Listed for July 2021 in Policy Review Schedule, awaiting Elected Member feedback. Implement a 12 month trial by extending the Fitzgerald street median island through the intersection. Undertake consultation with the businesses and residents in the area bounded by Angove, Charles, Vincent and Fitzgerald Streets on the	May 2024 22 June 2021 27 July 2021 17 August 2021 24 August 2021 July August 2021 December 2021 Public consultation in February March-April with report March May July 2021 OMC. 27 August September 2021 OCM. Report delayed following
rosecution and Enforcement		Review Schedule, awaiting Elected Member feedback. Implement a 12 month trial by extending the Fitzgerald street median island through the intersection. Undertake consultation with the businesses and residents in the area bounded by Angove, Charles, Vincent and Fitzgerald Streets on the	July August 2021 December 2021 Public consultation in February March-April with report March May July 2021 OMC. 27 August September 2021 OCM. Report delayed following
orth Perth Traffic Report	EDIE	extending the Fitzgerald street median island through the intersection. Undertake consultation with the businesses and residents in the area bounded by Angove, Charles, Vincent and Fitzgerald Streets on the	February March-April with report March May July 2021 OMC. 27 August September 2021 OCM. Report delayed following
		installation of mid-block traffic calming measures. Present a further report at the conclusion of public consultation in March-May 2021 Inform the petitioners of the Council's decision. Undertake traffic, speed and volume and data collection on Alma Road and present to council in March-July-August	residents.
ber 2020		2021.	
lo. 305 (Lot: 4, D/P: 1602) iitzgerald Street, West Perth - change of Use from Warehouse o Recreation Private Amendment to Approved) Unauthorised Existing Development)	EDSD	Deferral to allow the applicant to arrange for an Acoustic Report to be prepared and submitted prior to consideration of the item at a future Council Meeting. Applicant is currently considering their options in how to progress the matter, with this expected to be confirmed prior to commencement of 2021.	During 2021
r 2020	'		
pdate on Manna Inc Meal Service at /eld Square	EDIE	Service ended 24 December 2020.	Further report to Council in October 2021.
equest to the Minister for Lands to	CEO	Request submitted to the Minister for Lands in February 2021 Assessment expected to take 6 – 12 months.	Expected completion 31 December 2021. End of 2021/22 financial year September 2021
	r 2020 pdate on Manna Inc Meal Service at led Square equest to the Minister for Lands to cauire Six Rights of Way as Crown and and Reserve as Public Rights of	pdate on Manna Inc Meal Service at led Square lequest to the Minister for Lands to course Six Rights of Way as Crown	Jnauthorised Existing (evelopment) In authorised Existing (evelopment) In a superior of the property of the

Page 4 of 8

Item	Report Details	Action Officer	Comments	Due Date / Timeframe for Completion / Completed
9.4	City of Vincent Rebound Plan	EDSD	The Rebound Plan is a living document that will constantly update and evolve to meet the changing needs of businesses and the community. The plan will be updated and reported monthly to the Rebound Roundtable and COVID-19 Relief and Recovery Committee, and quarterly to Council. First update to council was in December 2020. With following updates each quarter.	The next quarterly update will be provided to Council at its meeting in September 2021.
10.1	Waste Strategy Project - 8 Commercial Waste Collections (Update Report)	EDIE	Administration currently preparing next steps for ending commercial services as per council approved Communications Strategy. Administration is visiting all commercial premises.	Implementation review report to Council on the discontinuation of the commercial waste service will be provided six months after implementation.
11.1	Lease of Community Building at Woodville Reserve, 10 Farmer Street, North Perth, Wadjak Northside Aboriginal Community Group	EDCBS	We have been awaiting Wadjak Northside Aboriginal Community Group to return lease documentation. A memo is being prepared to the Mayor & CEO for final approval.	Completed 30 July 2021
12.2	Repeal of the City of Vincent Parking and Parking Facilities Amendment Local Law 2020	EMCSG	The Joint Standing Committee has been advised of Council's decision. Public notice of the repeal of the amendment local law occurred in January 2021. The public comments proposed to be provided to Council in mid 2021.	A new local law is being drafted for Council's review in mid September 2021.
12.4	Outcome of advertising and adoption of Meeting Procedures policy	CEO	The Electronic Meeting Guidelines will be reviewed and updated in respect to the public question time process in early 2021.	15-December 2020 Early 2021 A review of the Electronic Meeting Guidelines has been undertaken and presented in April Policy Paper. Proposed amendments will be presented to June August OMC for approval to advertise.
	l Meeting – 28 July 2020			
12.7	Advertising of new Local Government Property Local Law 2020 and new Election Signs	CEO	Public notice to be provided commenced in August 2020. Minster for Local Government to be provided with draft for comment. Minister's comments on draft local laws received, review ongoing. Report to Council on amendments proposed to draft local laws and present to Council in mid 2021. Presented to Council June 2021. Election Signs policy deferred until after election.	Report to Council on amendments proposed to draft local laws and present to Council in Mid 2021. February 2021.on outcomes of public notice in November 2020. End of 2021

Page 5 of 8

Item	Report Details	Action Officer	Comments	Due Date / Timeframe for Completion / Completed
12.9	Advertising of amended Development on City Owned and Managed Land Policy	CEO	Public notice to be provided in August 2020. extended to September to allow updated policy with diagrams to be provided to public. Public consultation complete, further internal revision and discussion with relevant stakeholders required due to comments received. Report to Council proposed for-mid 2021.	Report to Council on outcomes of consultation by October 2020. Report to Council proposed for February/March Mid 2021 November 2021 for approval to advertise.
Counci	l Meeting – 7 April 2020			
12.3	Sale of miscellaneous portions of City Freehold Land	CEO	Community consultation in respect to Brentham Street proposed for mid-2021. Consultation on Monmouth Street closed early 2021 and report to be presented to Council at 23 March Meeting. Administration liaising with adjacent owners regarding Barlee St car park-lot. Barlee Street carpark lease extended and consultation on future use of lot occurred in March 2021.	202 Vincent Street - Complete 150 Charles Street - Complete 10 Monmouth Street - Complete 10 Monmouth Street - Complete sale not proceeding Barlee Street carpark - consultation complete, going to Council 27 April 23 March 22 June 2021. Brentham Street - consultation to occur mid 2021
Counci	l Meeting – 17 March 2020			
12.6	Reimbursing the external members of the City's Audit Committee	CEO	Administration to present a report to Council prior to inviting expressions of interest for new external Audit Committee members in September 2021.	No later than July 2021 To be presented August 2021
Counci	Meeting – 15 October 2019			
9.1	No. 51 (Lot: 192; D/P: 56091) Albert Street, North Perth – Proposed Alterations and Additions to the Club Premises and Change of Use from Club Premises to Club Premises and Child Care Premises and Licence for Use of Car Park at No. 160 Albert Street, North Perth	CEO	Car parking licence has been drafted and sent to applicant for review. Waiting on start date of childcare centre to be determined, as that will be commencement date of licence.	Waiting on applicant.
12.2	Dedication of lots 889 and 890 as road – Corner Fitzgerald and Bulwer Streets, Perth and write-off of outstanding rates debt	CEO	Request made to Minister for Lands in March 2020.	Minister for Lands estimated to make a decision by October 2020 early mid 2021.
Counci	l Meeting – 23 July 2019			
9.8	Beaufort Street Change of Use Exemption and Amendment to Policy No. 7.5.1 - Minor Nature Development	EDSD	The trial has been implemented along with a number of additional exemptions implemented through the State Government in response to the COVID-19 pandemic. The draft Policy will be reviewed in the context of the current situation and will be advertised and presented back to Council for consideration.	The revised draft Policy will be presented to Council for consideration in the 2020/24 financial year. 2021.
Counci	l Meeting – 30 April 2019	<u> </u>	Consideration.	I
11.4	Transfer and dedication of lots as road - Charles Street, North Perth	CEO	Main Roads to organise State Solicitors-Office to prepare have prepared transfer	To be signed by 30 October 2020. Waiting on Landgate decision

Page 6 of 8

Item	Report Details	Action Officer	Comments	Due Date / Timeframe for Completion / Completed
			documents. Awaiting signing by both parties. Acquisition of Lot 66 on hold due to adverse possession claim. Resolution of adverse possession claim waiting on Landgate decision.	
Counci	l Meeting – 2 April 2019		Lanagate decision.	
11.4	Amendments to the Trading in Public Places Local Law 2008 and Local Government Property Local Law 2008	CEO	Local Government Property Local Laws and new Election Signs Policy report provided to Council 28 July 2020 for approval to advertise. Trading in Public Places Amendment Local Law will be redrafted in 20/21.	Local Government Property Local Law completed (Item 12.7 28 July 2020). Trading in Public Places Local Law will be redrafted mid in June 2021.
Counci	l Meeting – 5 March 2019			
10.1	Business Case for the Adoption of a Three Bin Food Organic/Garden Organics System	EDIE	Report detailing implementation considerations and further financial modelling on the implications of the adoption of FOGO system will be presented to Council as it becomes available.	Report now to be presented into 2021, as a result of project postponement due to COVID-19. Implementation now scheduled from October 2021. REQ outcome to be discussed at 2 February Budget Workshop.
Counci	Meeting – 27 June 2017			
9.5	Submission to WALGA – Third Party Appeal Rights in Planning	EDSD	Administration has forwarded the submission to WALGA. The Minister for Planning and the Attorney General were not advised of Council's position in relation to Third Party Appeal Rights.	Administration is preparing advice to the Minister for Planning and the Attorney General on WALGA's revised preferred model for Third Party Appeal Rights. This is scheduled to be sent in early late 20212020.
Counci	Meeting – 30 May 2017			
12.5	Perth Parking Levy	EDIE	Awaiting outcomes of the Perth CBD Transport Plan and specific recommendations regarding the Perth Parking Levy. State Government yet to release results of consultation.	Update scheduled to be provided in late 2021.
Counci	l Meeting – 7 March 2017			
9.3.5	Review of City of Vincent Local Laws under Section 3.16 of the Local Government Act 1995 (SC2688)	EDSD	Administration is reviewing the feedback received from the Department of Local Government, Sport and Cultural Industries in respect to the new Local Government Property Local Law. Drafting of the Animal Local Law will recommence, taking this into consideration. Administartion expect to present the draft Animal Local Law to Council May 2021. In the interim, Administration is exercising its discretion in applying the poultry provisions of the current Health Local Law.	Draft proposed to be presented mid 2021. Draft proposed to be presented July — Sept 2021. Legal advice of the Draft Local Law has been sought. Draft Local L

Page 7 of 8

Item	Report Details	Action Officer	Comments	Due Date / Timeframe for Completion / Completed		
			May 2021 – Administration is currently progressing the DRAFT Animal Local Law through the legal advice process in preparation for presentation to Council in the next quarter.			
Council Meeting – 27 May 2014						
9.3.4	East Perth Football Club and Subiaco Football Club Lease additional space at Medibank Stadium	CEO	Further discussions ongoing as part of broader discussions with Football Clubs.	September 2020. November 2020 Mid 2021		

Page 8 of 8